FINAL ANNUAL BUDGET BAY DISTRICT SCHOOLS

Fiscal Year 2018-2019

Final FY 2018-2019 Budget

General Information Items

- A) Superintendent's Letter
- B) District Information
 - 1) Principal Officials
 - 2) District Vision & Mission Statement
 - 3) Our District
- C) Budget and Accounting Overview
 - 1) Budget Executive Summary
 - 2) One Page Summary Budget
 - 3) Chart of Individual Funds
 - 4) Facts At A Glance
 - 5) Budgetary Funds
 - 6) Description of Functional Activities

District Summary Budget

This is the actual "17" page budget (ESE 139) required by law.

District Detail Budgets by Fund

- A) General Fund
 - 1) Narrative
 - 2) Final to Tentative Budget Comparison
 - 3) General Fund Report
 - 4) General Fund Appropriations Chart
 - 5) Safe School Report
 - 6) Multi Year Budget Comparison
 - 7) Millage Comparison
 - B) Food Service Fund
 - 1) Narrative
 - 2) Object Detail
 - C) Special Revenue Federal (Narrative Summary)
 - D) Debt Service Fund (Narrative Summary)
 - E) Capital Projects Fund
 - 1) Narrative
 - 2) Project Detail
 - F) Enterprise Fund
 - 1) Narrative
 - 2) Object Detail
 - G) Internal Service Fund
 - 1) Narrative
 - 2) Object Detail

School and Project Narratives



WILLIAM V. HUSFELT III

SUPERINTENDENT

1311 Balboa Avenue Panama City, Florida 32401-2080

(850) 767-4100 Hearing Impaired Access (800) 955-8770 Voice (800) 955-8771 TDD

www.bay.k12.fl.us

Board Members:

Jerry Register

District 1

Ginger Littleton

District 2

Joe Wayne Walker

District 3

Ryan Neves

District 4

Steve Moss

District 5

September 10, 2018

Dear Stakeholders:

As we present the Final Budget for the 2018-2019 school year, all efforts continue to focus on improving student achievement while supporting our teachers as much as possible. We are proud of the past accomplishments of Bay District Schools, and look forward to continuing to offer the best educational opportunities possible for our students.

As we prepare the budget each year, the Board and I work collaboratively to establish priorities. The priorities used to develop this budget are based on our Strategic Plan and are as follows:

- Continued academic achievement for every student
- Full technology integration
- Aggressive recruitment of high-quality educators
- Safe learning environments for all
- Structured support for our families
- Strong partnerships with our community
- Ongoing, in-depth supports for our schools

District revenues are determined in large part by the Florida Legislature and Governor. Funding per student is set as part of the State's annual budget process. Local school board taxing authority is also governed by the Required Local Effort (RLE) and through statutory caps that limit the remaining components of the school levy. The FY19 state budget provided Florida school districts with a 1.39% increase in funding per student. The majority of this increase was specifically for safety and mental health. Although the State economy continues to improve, funding for K-12 education is not expected to grow proportionally due to competition with other state budget drivers including tax cuts.

With limited new funds allocated by the state, the primary goal of this budget is to optimize existing resources. We will remain attentive, conservative and cautious regarding the fiscal challenges that remain and prioritize the success of our students.

2018-2019 Budget Highlights include:

- > Increased safety and security initiatives
- > New mental health program
- Continued compliance with state-mandated class size requirements
- > Math and Literacy coach support for all schools

- Continued supports for the ASPIRE program (Academic Success through Prevention, Intervention, Remediation and Enrichment)
- > Increased classroom materials stipend for every eligible teacher
- Supplemental Funding for struggling schools
- > New vehicles for our transportation fleet
- > Additional funds for school maintenance
- Funding for state-required additional instructional time for certain elementary schools
- > Increased funding for the School Health Technicians

The capital outlay budget for Fiscal Year 2018-2019 continues to be as aggressive as the funds allow.

The following are some specific projects which are planned for this year:

- > **Bay High School:** STEM Building Construction
- > **Bay High School:** Design of Fine Arts Center
- Buses: Purchase of twelve new school buses
- Haney Technical Center: Renovations to Pipefitting & Auto Mechanics Labs
- > Lynn Haven Elementary School: Remodeling of Building 5
- > New Elementary Beach School: Road Construction
- > **Roofing:** Repairs and Maintenance at various schools
- **Rutherford**: Equipment for Shipbuilding Program
- Safety and Security: Controlled Access Projects at Schools and Security Camera Equipment
- Shelter Retrofit Projects at Tommy Smith Elementary School and Everitt Middle School

- > Small Maintenance & Preventive Maintenance Projects: This includes several small projects that require engineering and/or contracting such as inspections, fire alarms, site improvements, HVAC upgrades, flooring, lighting, painting, accessibility, hazardous materials, and athletic facilities. This appropriation also provides for the correction of deficiencies identified in the casualty sanitation, fire safety, and facility assessment inspection reports for all District facilities and for playground equipment.
- > **Technology:** The Board previously requested this project annually to support instructional technology at the schools.

Enrollment Trends

District-wide enrollment is projected to decrease 71 students to 27,598 unweighted FTE. Although, charter school enrollment continues to increase. Charter school enrollment is projected at 5,141 students, nearly 19% of the District's total enrollment. As a result, the Florida Education Finance Program (FEFP) passed through to charter schools for FY19 is expected to reach approximately \$33.5 million, an increase of more than \$1.8 million.

Millage Rates and Property Values

Total millage assessed by the District is decreasing from 6.341 mils for FY18 to 6.122 mills for FY19. Of the 6.122 mills, 4.084 is Required Local Effort (RLE) set by the State in order to participate in the Florida Education Finance Program (FEFP). The portion controlled by the School Board is unchanged, and includes 1.290 mills for capital improvement and .748 discretionary mills for the general fund.

Conclusion

The District's Strategic Plan and initiatives are the main drivers of the budget development process and are balanced with existing funding constraints. All decision making involved with the preparation of the final budget has centered on targeting our limited resources to support the highest needs of our students.

Sincerely,

William V. Husfelt, III

Superintendent



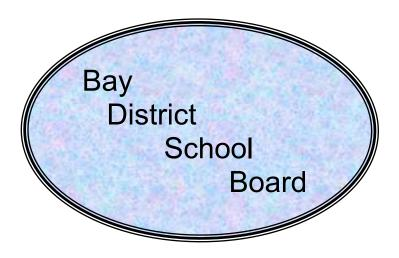
Jerry Register District 1

Ginger Littleton District 2

Joe Wayne Walker District 3

Ryan Neves District 4

Steve Moss District 5





William V. Husfelt, III Superintendent

Jim Loyed Executive Director Business Support

Doug Lee Executive Director Operational Services

> Denise Kelley Assistant Superintendent

Sandra Davis Deputy Superintendent



Bay District Schools

Vision

Bay District Schools will develop high academic achievers to produce successful, innovative citizens and leaders for tomorrow's world.

Mission

Bay District Schools will deliver a high quality education in a collaborative, safe, and respectful environment. Our commitment is to inspire students in the development of character with the acquisition and use of knowledge and skills as we prepare them for life and work in a diverse, global economy.

Core Beliefs and Commitments

We believe that...

- 1. Everyone must have a passionate commitment to academic excellence through high standards. <u>Commitment:</u> We will set standards that create high-performing schools where everyone accountable and responsible for maintaining academic excellence and sound management.
- 2. Relationships of students and adults must show empathy, care and trust.
 - <u>Commitment:</u> We will build relationships that enhance students' opportunities to excel in a rigorous curriculum without regard to place of residence, ethnicity, socioeconomic status, native language, or special needs.
- 3. Compassion, conviction, and intense dedication to student academic success should stand as our hallmark.

<u>Commitment:</u> We will ensure that effective teachers and principals lead the classroom and school environment with academic excellence and innovative teaching practices.

- 4. A professional teaching environment must be collaborative, innovative, and progressive. <u>Commitment:</u> We will foster collaborative teamwork, critical thinking, mastery of content, personal growth and a school-wide learning culture.
- 5. Data is revered as a means to provide feedback to students, refine instructional practices, and drive intervention decisions.

<u>Commitment:</u> We will use data and program evaluations to determine student, teacher, school, and district gains in student achievement.

- Connections within the community will help enhance student engagement. <u>Commitment:</u> We believe responsible citizens are the foundation of our society and learning must take place at home, in school, and in the community.
- 7. Technology skills are essential in a global economy. <u>Commitment:</u> We will provide our students with the opportunities to acquire the technology skills necessary to compete in the local and global workforce.
- Equitable distribution of academic and operational resources will promote student success. <u>Commitment:</u> We will distribute resources in an equitable manner to ensure the requirements and needs of each facility are met.



Bay District Schools was organized in accordance with the Florida State Constitution and Florida Statutes. Our district covers the same geographic areas as Bay County, Florida, which covers 1,033 square miles of which 758 are land and 275 are water. Bay County, Florida is located on the Gulf of Mexico, in the heart of Florida's Great Northwest. Panama City, the county seat and principle city of Bay County, is located 98 miles southwest of Tallahassee, 81 miles south of Dothan, AL, 103 miles east of Pensacola, 300 miles from Atlanta, 270 miles from Jacksonville, and 315 miles from New Orleans. Bay County is 36 miles wide and 44 miles long. Along with Panama City, there are seven other incorporated municipalities in the county: Callaway, Cedar Grove, Lynn Haven, Mexico Beach, Panama City Beach, Parker, and Springfield.

Management of the school district is independent of the County and local governments within the County. The County Tax Collector collects ad valorem taxes for the public schools, but exercises no control over the expenditures. The Bay District School Board is the governing body for public schools with broad financial responsibilities, including the approval of the annual budget, adoption of the school tax levy and the establishment of school board policy. The annual budget and accounting reports must be filed with the Florida Department of Education.

Aside from two military bases, Bay District Schools administers one of the largest budgets in the county. Members of the school board and the district staff continually develop and implement plans to manage available resources in a way that ensures a quality education for all students.

Bay school district includes 47 schools and centers and serves over 27,000 students. All schools are fully accredited by the Southern Association of Colleges and Schools.

Area schools provide a full range of programs and services for students, including elementary and secondary course offerings correlated to the Sunshine State Standards, plus a wide variety of magnet and vocational programs. A broad range of elective and extracurricular activities complement curricular programs.



Total Budget 2018-19: \$385,237,051 Total Budget 2017-18: \$376,030,834

General Fund Budget 2018-19: \$243,351,500 General Fund Budget 2017-18: \$240,256,149 Increase: \$3,095,351

Top Reasons for Increase:

Safety & Security Mental Health Allocation Health Insurance & FRS Increases Teacher Classroom Supply Increase

General Fund Ending Fund Balance 2018-19: \$6,505,674

	2018-2019	2017-2018	Difference
Projected Un-weighted FTE	27,598	27,669	(71)
Base Student Allocation	\$4,204.42	\$4,203.95	\$ 0.47
Required Local Effort Tax Millage Discretionary Local Effort Tax Millage <u>Capital Improvement Fund Tax Millage</u> Total Tax Millage	4.084 0.748 <u>1.290</u> 6.122	4.303 0.748 <u>1.290</u> 6.341	(0.219) 0.000 <u>0.000</u> (0.219)
Homeowner School Taxes (per \$50,000 value)	\$306.10	\$317.05	(\$10.95)

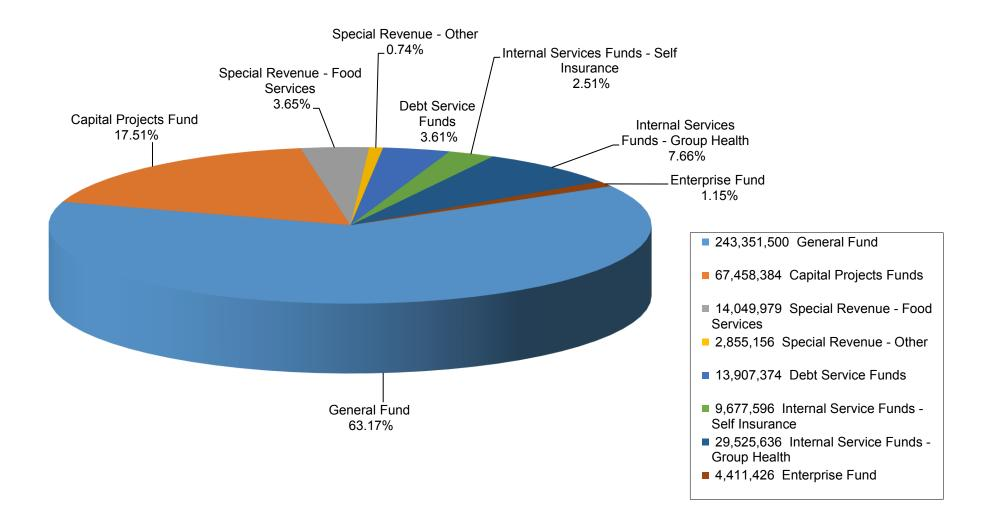
BUDGET SUMMARY

FISCAL YEAR 2018-2019 THE PROPOSED OPERATING BUDGET EXPENDITURES OF THE SCHOOL BOARD OF BAY COUNTY ARE 0.4% LESS THAN LAST YEAR'S TOTAL OPERATING EXPENDITURES

PROPOSED MILLAGE LEVY: Required Local Effort (including Prior Period Funding	0040					0.7400	Operating or Capital	0.0000
Adjustment Millage) 4	.0840		Discretionary Operating Additional Millage Not to			0.7480	Not to Exceed 2 years	0.0000
Local Capital Improvement (Capital Outlay)	.2900		Exceed 4 Years			0.0000	Debt Service	0.0000
	.0000					0.0000	TOTAL MILLAGE:	6.1220
Discretionary oupliar improvement of	.0000						TOTAL MILLAGE.	0.1220
ESTIMATED REVENUES:		GENERAL FUND	SPECIAL REVENUE	DEBT SERVICE	CAPITAL PROJECTS	ENTERPRISE FUNDS	INTERNAL SERVICE	TOTAL ALL FUNDS
Federal Sources	9	\$ 1.642.184	\$ 11,032,236	\$ -	\$ -	\$ -	s -	\$ 12,674,420
State Sources		128,576,444	116,425	98,220	2,468,450)		131,259,539
Local Sources		84,569,661	1,441,071		41,735,547	1,730,000	28,745,144	158,221,423
TOTAL SOURCES		214,788,289	12,589,732	98,220				
Transfers In		2,106,547		13,797,763		, ,,,,,,	1,195,699	
Fund Balance/Net Position (July 1, 2018)		26,456,664	4,315,403		23,254,387	2,681,426		65,981,660
TOTAL REVENUE, TRANSFERS, AND FUND BALANCES/NET PO	SITION \$	\$ 243,351,500	\$ 16,905,135	\$ 13,907,374	\$ 67,458,384	\$ 4,411,426	\$ 39,203,232	\$ 385,237,051
APPROPRIATIONS/EXPENDITURES								
Instruction	9	\$ 162,119,036	\$ 1,571,627	\$ -	\$ -	\$-	\$ -	\$ 163,690,663
Pupil Personnel Services		8,646,795	130.602	Ť	Ť	Ŧ	· ·	8.777.397
Instructional Media Services		3,013,361	1,745					3.015.106
Instructional & Curriculum Development Services		3,474,930	228,578					3,703,508
Instructional Staff Training Services		1,475,431	539,676					2,015,107
Instructional Related Technology		1,820	16,515			441,748		460,083
School Board		902,047	554					902,601
General Administration		672,839	222,568					895,407
School Administration		14,111,392	15,156					14,126,548
Facilities Acquisition & Construction		793,729			50,358,375	5		51,152,104
Fiscal Services		1,803,027						1,803,027
Food Services			10,986,808					10,986,808
Central Services		1,834,615	7,699			1,272,670	28,988,610	32,103,594
Pupil Transportation Services		8,457,312	120,436					8,577,748
Operation of Plant		18,406,020						18,406,020
Maintenance of Plant		5,440,227						5,440,227
Administrative Technology Services		3,542,620						3,542,620
Community Services		2,150,625						2,150,625
Debt Service				13,895,983				13,895,983
TOTAL APPROPRIATIONS/EXPENDITURES	\$	\$ 236,845,826	\$ 13,841,964	\$ 13,895,983	\$ 50,358,375	5 \$ 1,714,418	\$ 28,988,610	\$ 345,645,176
Transfers Out					17,100,009)	1	17,100,009
Fund Balances/Net Position (June 30, 2019)		6,505,674	3,063,171	11,391	(10,214,622	
TOTAL APPROPRIATIONS/EXPENDITURES.								
TRANSFERS & FUND BALANCES/NET POSITION	\$	\$ 243,351,500	\$ 16,905,135	\$ 13,907,374	\$ 67,458,384	\$ 4,411,426	\$ 39,203,232	\$ 385,237,051

THE TENTATIVE, ADOPTED, AND/OR FINAL BUDGETS ARE ON FILE IN THE OFFICE OF THE ABOVE MENTIONED TAXING AUTHORITY AS A PUBLIC RECORD.

2018-2019 PERCENTAGE OF INDIVIDUAL FUNDS TO TOTAL





Facts at a Glance

Final Fiscal Year 2018-2019



High Schools	4
Alternative High School	1
Middle Schools	5
Alternative Middle School	1
Elementary Schools	19
K-8 School	1
K-12 School	1
Special Purpose Schools	3
Adult/Technical Schools	1
Charter Schools	11
Total Number of Schools	47

Students

Enrollment All Students	27,390
Includes pre-K, adult and other stude	nts served

African-American	15%
Caucasian	67.7%
Hispanic	8%
Total Minority	32.3%

Food Service/Chartwells

Breakfasts served daily Lunches served daily Total meals served daily Percentage free/reduced meals	4,720 11,318 16,038 62%
Summer Food Program	
Breakfast	610
Lunch	870

Transportation	on

Total students transported daily:	8,660
Miles traveled yearly (avg.):	1,551,462
Number of buses:	148

District Academic Achievement

- 2018 seniors earned \$27.5 million in College Scholarships
- 2018 seniors earned 8,431 College Credit Hours
- 2018 seniors passed 1717 Advanced Academic Exams
- 182 seniors earned Industry Certifications
- Increase of 406 Advanced Placement exams passed
- Over 250 International Baccalaureate exams passed
- Passed 422 Advanced International Certificate of Education examinations
- Over 1,200 completed Industry Certifications



The District's annual budget is made up of six different funds. Each fund has a distinct and separate purpose. A fund is defined as a fiscal and accounting entity with a self-balancing set of accounts recording cash and other financial resources. The following funds are included in this budget document:

General Funds The General Fund is the fund used to account for all financial resources except those required to be accounted for in another fund. The General Fund consists primarily of the funds required to run the day-to-day operations of the school district. This includes most teacher salaries, administrative and support personnel salaries, ordinary maintenance of facilities, transportation and administration. The District receives State dollars for each child enrolled in the school system, so changes in the student population mean a change in dollars available and in the operating budget. (District General Operating and State Grant expenditures are in this fund.)

Special Revenue Funds Special Revenue Funds are used to account for and report the proceeds of specific revenue sources that are restricted or committed to expenditures for specified purposes other than debt service or capital projects. Use of Special Revenue Funds is required only when legally mandated. In Florida School Districts, Special Revenue Funds account for the grants the district receives from the Federal government, as well as the operations of the school food service program.

<u>Capital Projects Funds</u> Capital Projects Funds were created to account for financial resources to be used for the acquisition of major capital facilities. The funds are used for the construction of new buildings and renovation of existing buildings, but not for ordinary building maintenance.(Example: Capital Projects expenditures are in this fund.)

Debt Service Funds Debt Service Funds are established to account for the accumulation of resources for, and the payment of, general long-term debt principal and interest on borrowed funds which were used to renovate facilities or build new schools. (District Long Term Debt Service expenditures are in these funds.)

Internal Service Funds Funds provided to account for the financing of goods or services provided by one department or agency to other departments or agencies of the governmental unit, or to other governmental units, on a cost reimbursement basis.(Example: Self Insurance Program expenditures and Group Health are in this fund.)

Enterprise Funds Funds established to account for any activity for which a fee is charged to external users for goods and services. (Example: Beacon Learning Center expenditures are in this fund.)

Description of Functional Activities

Function means the action or purpose for which a person or thing is used or exists. Function includes the activities or actions which are performed to accomplish the objectives of the enterprise.

Function 5100 Basic (FEFP K-12)

The Basic Program is that part of the school board's Full-Time Equivalent (FTE) eligible instructional program which is not identified as Special Programs for Exceptional Students, Vocational-Technical or Adult General Education. Programs for Students at Risk are included in this function.

Function 5200 Exceptional

Programs for exceptional student education are determined by law. Criteria for each program is specified by State Board of Education Rule.

Function 5300 Vocational-Technical

Vocational-Technical programs are established by law with program criteria established through State Board of Education Rule. All vocational courses are categorized into programs established by the Legislature.

Function 5400 Adult General

Includes all Adult General course offerings which are funded under Workforce Development.

Function 5500 Pre-Kindergarten

Prekindergarten program expenditures including voluntary prekindergarten.

Function 5900 Other Instruction

Instruction not qualifying for FEFP funding; such as instruction provided in recreation and leisure courses, Lifelong Learning, or in Pre-Kindergarten programs not funded through the FEFP or Workforce Development.

Function 6100 Pupil Personnel Services

Those activities which are designed to assess and improve the well-being of pupils and to supplement the teaching process.

Function 6200 Instructional Media Services

Consists of those activities concerned with the use of all teaching and learning resources, including hardware and content materials. Educational Media are defined as any devices, content materials, methods, or experiences used for teaching and learning purposes. These include printed and non-printed sensory materials. Included are school media centers (school libraries) and central media center operations. Routine repair and maintenance of audio-visual equipment should be coded to this function.

Function 6300 Instruction and Curriculum Development Services

Activities designed to aid teachers in developing the curriculum, preparing and utilizing special curriculum materials, and understanding and appreciating the various techniques which stimulate and motivate pupils. Included in this function are the following instructional support specialists: primary, technology, learning resource, and behavioral.

Function 6400 Instructional Staff Training Services

Activities designed to contribute to the professional or occupational growth and competence of members of the instructional staff (defined in Rule 6A-1.051, FAC) during the time of their service to the school board or school.

Function 6500 Instructional Related Technology

Technology activities and services for the purpose of supporting instruction. These activities include expenditures for internal technology support as well as support provided by external vendors using operating funds. These activities include costs associated with the administrations supervision of technology personnel, systems planning and analysis, systems application development, system operations, network support services, hardware maintenance and support services, and other technology-related costs that are related to the support of instructional activities. Specifically, costs associated with the operation and support of computer learning labs, media center computer labs, instructional technology center instructional networks and similar operations should be captured in this code.

Function 7000 General Support Services

Consist of those activities concerned with establishing policy, operating schools and the school system, and providing the essential facilities and services for the staff and pupils.

Function 7100 Board

Consists of the activities of the elected or appointed body which has been created according to state law and vested with responsibilities for educational activities in a given administrative unit. Also included here are expenses of Board Attorney and other legal services, independent auditors, internal auditors that report directly to the Board, negotiators, lobbyists, etc..

Function 7200 General Administration (Superintendent's Office)

Consists of those activities performed by the superintendent and assistant superintendents in general direction and management of all affairs of the school system. This includes all personnel and materials in the office of the superintendent.

Function 7300 School Administration (Office of the Principal)

Consists of those activities concerned with directing and managing the operation of a particular school. It includes the activities performed by the principal, assistant principal, and other assistants in general supervision of all operations of the school, evaluations of staff members of the school, assignment of duties to staff members, supervision and maintenance of the records of the school, and coordination of school instructional activities with instructional activities of the school system. Includes clerical staff for these activities.

Function 7400 Facilities Acquisition and Construction

Consists of those activities concerned with the acquisition of land and buildings, construction of buildings and additions, initial installation or extension of service systems and other built-in equipment and improvements to sites.

Function 7500 Fiscal Services

Consists of those activities concerned with fiscal operation of the school system. This function includes budgeting, receiving and disbursing cash, financial accounting, payroll, inventory control, and internal auditing.

Function 7600 Food Services

Consists of those activities concerned with providing food to pupils and staff in a school or school system. This function includes the preparation and serving of regular and incidental

meals, lunches or snacks in connection with school activities and the delivery of food. Food purchased and served outside the district's defined Food Services program are to be charged as a purchased service of the applicable function.

Function 7700 Central Services

Activities other than general administration, which support each of the other instructional and supporting services programs.

Function 7800 Pupil Transportation Services

Consists of those activities which have as their purpose the conveyance of pupils to and from school activities, either between home and school, school and school or on trips for curricular or co-curricular activities. Expenditures for the administration of pupil transportation services are recorded under these accounts, together with other pupil transportation expenses.

Function 7900 Operation of Plant

Consists of activities concerned with keeping the physical plant open and ready for use. Major components of this function are utilities, including telephone service, custodial costs, and insurance costs associated with school buildings. Includes cleaning, disinfecting, heating, moving furniture, caring for grounds, school crossing guards, security and other such activities that are performed on a daily, weekly, monthly or seasonal basis. Operation of plant does not encompass repairs and replacements of facilities and equipment. Custodians may do "light" maintenance tasks, but should be coded to function 7900.

Function 8100 Maintenance of Plant

Consists of activities that are concerned with keeping the grounds, buildings and equipment at an acceptable level of efficiency through repairs or preventative maintenance.

Function 8200 Administrative Technology Services

Technology activities that support the school district's informal technology systems, including support of the administrative networks, maintenance of administrative information systems and administrative and managerial data processing. These activities include expenditures for internal technology support, as well as support provided by external vendors using operating funds. These activities include costs associated with the administration and supervision of technology personnel, system planning and analysis, systems application development, systems operations, network support services, hardware maintenance and support services and other technology-related administrative costs.

Function 9100 Community Services

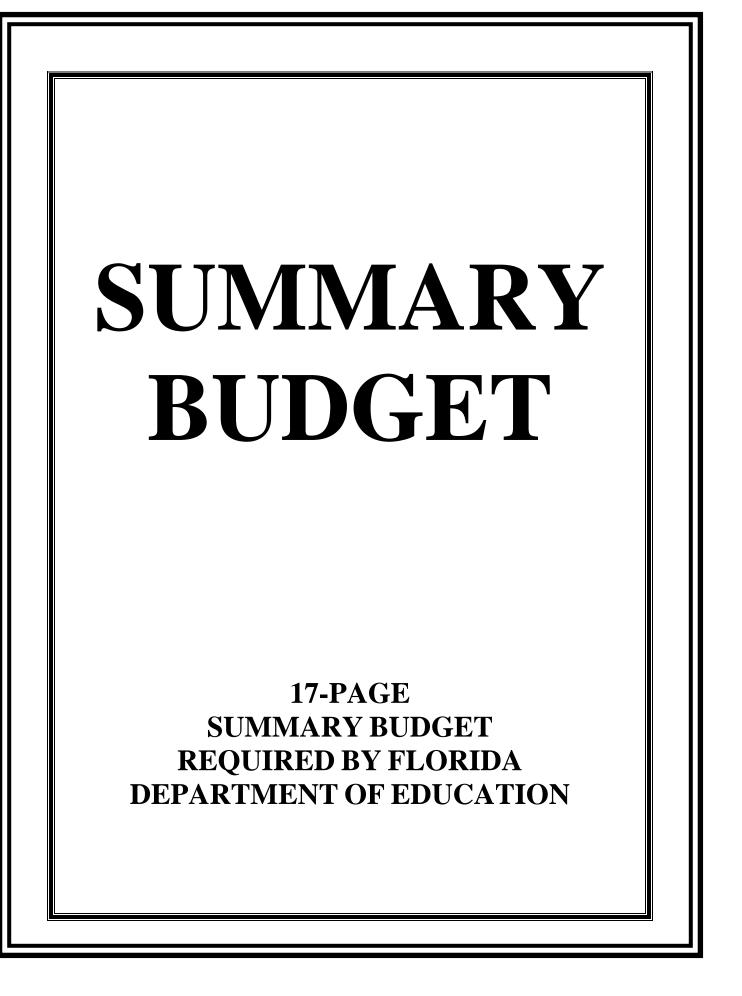
Community Services consist of those activities that are not related to providing education for pupils in a school system. These include services provided by the school system for the community as a whole or some segment of the community, such as community recreation programs, civic activities, public libraries, programs of custody and care of children, and community welfare activities.

Function 9200 Debt Service

Expenditures for the retirement of debt and expenditures for interest on debt including interest on current loans.

Function 9700 Transfer of Funds

These are budgeted transactions which withdraw money from one fund and place it in another fund within the same government reporting entity.



DISTRICT SCHOOL BOARD OF BAY COUNTY DISTRICT SUMMARY BUDGET Fiscal Year 2018-19

		Page 1
y Appraiser		17,551,314,193.00
DISTI	RICT MILLAGE LEVIE	S
Nonvoted	Voted	Total
4.0840		4.0840
0.7480		0.7480
1.2900		1.2900
6.1220		6.1220
	DISTI Nonvoted 4.0840 0.7480 1.2900	DISTRICT MILLAGE LEVIE Nonvoted Voted 4.0840

SECTION IL. GENERAL FUND - FUND 100

SECTION II. GENERAL FUND - FUND 100		Page 2
ESTIMATED REVENUES	Account Number	
FEDERAL: Federal Impact, Current Operations	3121	317,809.00
Reserve Officers Training Corps (ROTC)	3191	324,375.00
Miscellaneous Federal Direct	3199	
Total Federal Direct	3100	642,184.00
FEDERAL THROUGH STATE AND LOCAL: Medicaid	3202	1,000,000.00
National Forest Funds	3202	1,000,000.00
Federal Through Local	3280	
Miscellaneous Federal Through State	3299	
Total Federal Through State and Local	3200	1,000,000.00
STATE:	2210	00 500 045 00
Florida Education Finance Program (FEFP) Workforce Development	3310 3315	89,583,345.00 2,789,444.00
Workforce Development Capitalization Incentive Grant	3315	2,769,444.00
Workforce Education Performance Incentive	3317	
Adults With Disabilities	3318	
CO&DS Withheld for Administrative Expenditure	3323	14,724.00
Diagnostic and Learning Resources Centers	3335	211.000.00
Sales Tax Distribution (s. 212.20(6)(d)6.a., F.S.) State Forest Funds	3341 3342	211,000.00
State Forest Funds State License Tax	3342	45,000.00
District Discretionary Lottery Funds	3344	49,461.00
Class Size Reduction Operating Funds	3355	30,865,137.00
Florida School Recognition Funds	3361	1,427,818.00
Voluntary Prekindergarten Program (VPK)	3371	1,968,295.00
Preschool Projects	3372	
Reading Programs Full-Service Schools Program	3373	
State Through Local	3378 3380	
Other Miscellaneous State Revenues	3399	1,622,220.00
Total State	3300	128,576,444.00
LOCAL:		
District School Taxes	3411	81,415,632.00
Tax Redemptions	3421	
Payment in Lieu of Taxes Excess Fees	3422 3423	
Tuition	3423	
Rent	3425	
Investment Income	3430	350,000.00
Gifts, Grants and Bequests	3440	
Adult General Education Course Fees	3461	
Postsecondary Career Certificate and Applied Technology Diploma Continuing Workforce Education Course Fees	3462 3463	
Capital Improvement Fees	3463	
Postsecondary Lab Fees	3465	
Lifelong Learning Fees	3466	
GED [®] Testing Fees	3467	
Financial Aid Fees	3468	
Other Student Fees	3469	
Preschool Program Fees	3471	
Prekindergarten Early Intervention Fees School-Age Child Care Fees	3472 3473	2,129,029.00
Other Schools, Courses and Classes Fees	3479	2,129,029.00
Miscellaneous Local Sources	3490	675,000.00
Total Local	3400	84,569,661.00
TOTAL ESTIMATED REVENUES		214,788,289.00
OTHER FINANCING SOURCES:		
Loans S-la - 6 Carital Acasta	3720	
Sale of Capital Assets Loss Recoveries	3730 3740	
Transfers In:	5710	
From Debt Service Funds	3620	
From Capital Projects Funds	3630	2,106,547.00
From Special Revenue Funds	3640	
From Permanent Funds	3660	
From Internal Service Funds From Enterprise Funds	3670 3690	
Total Transfers In	3690	2,106,547.00
TOTAL OTHER FINANCING SOURCES	5000	2,106,547.00
Fund Balance, July 1, 2018	2800	26,456,664.00
TOTAL ESTIMATED REVENUES, OTHER		
FINANCING SOURCES AND FUND BALANCE		243,351,500.00

SECTION II. GENERAL FUND - FUND 100 (Continued)	Account		Salaries	Employee Benefits	Purchased Services	Energy Services	Materials and Supplies	Capital Outlay	Page Other
APPROPRIATIONS	Number	Totals	100	200	300	400	500	600	700
Instruction	5000	162,119,036.00	81,537,985.00	25,604,061.00	36,267,577.00	2,096.00	11,126,783.00	1,020,388.00	6,560,146.00
Student Support Services	6100	8,646,795.00	5,788,261.00	1,828,520.00	651,176.00		278,151.00	29,559.00	71,128.00
Instructional Media Services	6200	3,013,361.00	2,020,228.00	654,251.00	49,855.00		30,520.00	235,546.00	22,961.00
Instruction and Curriculum Development Services	6300	3,474,930.00	2,423,604.00	750,291.00	82,947.00		201,783.00	12,045.00	4,260.00
Instructional Staff Training Services	6400	1,475,431.00	906,946.00	283,122.00	142,832.00		49,378.00	2,214.00	90,939.00
Instruction-Related Technology	6500	1,820.00			31.00		1,693.00	96.00	
Board	7100	902,047.00	223,320.00	209,027.00	440,200.00		5,800.00	1,200.00	22,500.00
General Administration	7200	672,839.00	456,243.00	134,178.00	40,526.00		10,432.00	8,620.00	22,840.00
School Administration	7300	14,111,392.00	10,601,719.00	3,228,928.00	143,989.00		58,176.00	56,452.00	22,128.00
Facilities Acquisition and Construction	7400	793,729.00	481,913.00	170,725.00	47,606.00		5,500.00	87,835.00	150.00
Fiscal Services	7500	1,803,027.00	1,149,382.00	413,791.00	168,189.00	13,248.00	25,394.00	9,560.00	23,463.00
Food Service	7600								
Central Services	7700	1,834,615.00	999,092.00	347,562.00	423,975.00	6,000.00	25,331.00	9,669.00	22,986.00
Student Transportation Services	7800	8,457,312.00	3,757,733.00	2,396,170.00	1,035,407.00	675,000.00	401,572.00	42,430.00	149,000.00
Operation of Plant	7900	18,406,020.00	3,170,210.00	2,191,663.00	4,617,496.00	7,739,647.00	482,360.00	183,418.00	21,226.00
Maintenance of Plant	8100	5,440,227.00	2,411,324.00	1,334,686.00	317,175.00	180,380.00	1,060,179.00	130,113.00	6,370.00
Administrative Technology Services	8200	3,542,620.00	2,009,778.00	591,544.00	911,338.00	1,000.00	19,800.00	7,660.00	1,500.00
Community Services	9100	2,150,625.00	1,313,335.00	409,212.00	45,256.00		72,800.00	61,579.00	248,443.00
Debt Service	9200								
Other Capital Outlay	9300								
TOTAL APPROPRIATIONS		236,845,826.00	119,251,073.00	40,547,731.00	45,385,575.00	8,617,371.00	13,855,652.00	1,898,384.00	7,290,040.00
OTHER FINANCING USES:									
Transfers Out: (Function 9700)									
To Debt Service Funds	920								
To Capital Projects Funds	930								
To Special Revenue Funds	940								
To Permanent Funds	960								
To Internal Service Funds	970								
To Enterprise Funds	990								
Total Transfers Out	9700								
TOTAL OTHER FINANCING USES									
Nonspendable Fund Balance, June 30, 2019	2710								
Nonspendable Fund Balance, June 30, 2019 Restricted Fund Balance. June 30. 2019	2710								
Restricted Fund Balance, June 30, 2019	2720								
Restricted Fund Balance, June 30, 2019 Committed Fund Balance, June 30, 2019	2720 2730								
Restricted Fund Balance, June 30, 2019 Committed Fund Balance, June 30, 2019 Assigned Fund Balance, June 30, 2019	2720 2730 2740	6 505 674 00							
Restricted Fund Balance, June 30, 2019 Committed Fund Balance, June 30, 2019 Assigned Fund Balance, June 30, 2019 Unassigned Fund Balance, June 30, 2019	2720 2730 2740 2750	<u>6,505,674.00</u> 6,505,674.00							
Restricted Fund Balance, June 30, 2019 Committed Fund Balance, June 30, 2019 Assigned Fund Balance, June 30, 2019	2720 2730 2740	<u>6,505,674.00</u> 6,505,674.00							

	Account	Page 4
ESTIMATED REVENUES	Number	
FEDERAL DIRECT:		
Miscellaneous Federal Direct	3199	
Total Federal Direct	3100	
FEDERAL THROUGH STATE AND LOCAL:		
National School Lunch Act	3260	7,477,080.00
USDA-Donated Commodities	3265	700,000.00
Federal Through Local	3280	,
Miscellaneous Federal Through State	3299	
Total Federal Through State and Local	3200	8,177,080.00
STATE:		
School Breakfast Supplement	3337	49,609.00
School Lunch Supplement	3338	66,816.00
State Through Local	3380	,
Other Miscellaneous State Revenues	3399	
Total State	3300	116,425.00
LOCAL:		
Investment Income	3430	36,071.00
Gifts, Grants and Bequests	3440	
Food Service	3450	1,405,000.00
Other Miscellaneous Local Sources	3495	
Total Local	3400	1,441,071.00
TOTAL ESTIMATED REVENUES		9,734,576.00
OTHER FINANCING SOURCES:		
Loans	3720	
Sale of Capital Assets	3730	
Loss Recoveries	3740	
Transfers In:		
From General Fund	3610	
From Debt Service Funds	3620	
From Capital Projects Funds	3630	
Interfund	3650	
From Permanent Funds	3660	
From Internal Service Funds	3670	
From Enterprise Funds	3690	
Total Transfers In	3600	
TOTAL OTHER FINANCING SOURCES		
Fund Balance, July 1, 2018	2800	4,315,403.00
TOTAL ESTIMATED REVENUES, OTHER FINANCING SOURCES AND FUND BALANCE		14,049,979.00

SECTION III. SPECIAL REVENUE FUNDS - FOOD SERVICES -FUND 410 (CONTINUED)

FUND 410 (CONTINUED)	<u>г</u>	Page :
	Account	
APPROPRIATIONS	Number	
Food Services: (Function 7600)		
Salaries	100	248,178.00
Employee Benefits	200	99,427.00
Purchased Services	300	7,140,910.00
Energy Services	400	451,440.00
Materials and Supplies	500	648,066.00
Capital Outlay	600	2,095,775.00
Other	700	303,012.00
Capital Outlay (Function 9300)	600	
TOTAL APPROPRIATIONS		10,986,808.00
OTHER FINANCING USES:		
Transfers Out (Function 9700)		
To General Fund	910	
To Debt Service Funds	920	
To Capital Projects Funds	930	
Interfund	950	
To Permanent Funds	960	
To Internal Service Funds	970	
To Enterprise Funds	990	
Total Transfers Out	9700	
TOTAL OTHER FINANCING USES		
Nonspendable Fund Balance, June 30, 2019	2710	
Restricted Fund Balance, June 30, 2019	2720	3,063,171.00
Committed Fund Balance, June 30, 2019	2730	
Assigned Fund Balance, June 30, 2019	2740	
Unassigned Fund Balance, June 30, 2019	2750	
TOTAL ENDING FUND BALANCE	2700	3,063,171.00
TOTAL APPROPRIATIONS, OTHER FINANCING USES AND FUND BALANCE		14,049,979.00

SECTION IV. SPECIAL REVENUE FUNDS - OTHER FEDERAL PROGRAMS - FUND 420

PROGRAMS - FUND 420		Page 6
	Account	
ESTIMATED REVENUES	Number	
FEDERAL DIRECT:	2122	
Head Start	3130	
Workforce Innovation and Opportunity Act	3170	
Community Action Programs	3180	
Reserve Officers Training Corps (ROTC)	3191	
Pell Grants	3192	
Miscellaneous Federal Direct	3199	
Total Federal Direct	3100	
FEDERAL THROUGH STATE AND LOCAL:	2201	20 4(0 00
Career and Technical Education	3201	20,468.00
Medicaid	3202	
Workforce Innovation and Opportunity Act	3220	
Teacher and Principal Training and Recruiting - Title II, Part A	3225	442.0(7.00
Math and Science Partnerships - Title II, Part B	3226	443,067.00
Individuals with Disabilities Education Act (IDEA)	3230	1,446,665.00
Elementary and Secondary Education Act, Title I	3240	753,642.00
Language Instruction - Title III	3241	
Twenty-First Century Schools - Title IV	3242	
Federal Through Local	3280	101.011.00
Miscellaneous Federal Through State	3299	191,314.00
Total Federal Through State And Local	3200	2,855,156.00
STATE:		
State Through Local	3380	
Other Miscellaneous State Revenues	3399	
Total State	3300	
LOCAL:		
Investment Income	3430	
Gifts, Grants and Bequests	3440	
Adult General Education Course Fees	3461	
Other Miscellaneous Local Sources	3495	
Total Local	3400	
TOTAL ESTIMATED REVENUES		2,855,156.00
OTHER FINANCING SOURCES:		
Loans	3720	
Sale of Capital Assets	3730	
Loss Recoveries	3740	
Transfers In:		
From General Fund	3610	
From Debt Service Funds	3620	
From Capital Projects Funds	3630	
Interfund	3650	
From Permanent Funds	3660	
From Internal Service Funds	3670	
From Enterprise Funds	3690	
Total Transfers In	3600	
TOTAL OTHER FINANCING SOURCES		
Fund Balance, July 1, 2018	2800	
TOTAL ESTIMATED REVENUES, OTHER FINANCING		
SOURCES AND FUND BALANCE		2,855,156.00

SECTION IV. SPECIAL REVENUE FUNDS - OTHER FEDERAL	Account	Totals	Salaries	Employee Benefits	Purchased Services	Energy Services	Materials and Supplies	Capital Outlay	Page Other
APPROPRIATIONS	Number		100	200	300	400	500	600	700
Instruction	5000	1,571,627.00	457,759.00	647,085.00	123,412.00		101,499.00	236,811.00	5,061.00
Student Support Services	6100	130,602.00	52,797.00	35,586.00	16,633.00	1,305.00	23,744.00	171.00	366.00
Instructional Media Services	6200	1,745.00	1,371.00	374.00	,	,	,		
Instruction and Curriculum Development Services	6300	228,578.00	126,952.00	59,912.00	7,952.00		25,458.00	8,304.00	
Instructional Staff Training Services	6400	539,676.00	213,703.00	33,312.00	207,925.00		35,886.00	2,500.00	46,350.00
Instruction-Related Technology	6500	16,515.00	13,472.00	2,404.00	638.00				1.00
Board	7100	554.00			554.00				
General Administration	7200	222,568.00						59,600.00	162,968.00
School Administration	7300	15,156.00	8,922.00	1,670.00	521.00			4,043.00	
Facilities Acquisition and Construction	7400								
Fiscal Services	7500								
Food Services	7600								
Central Services	7700	7,699.00	4,559.00	685.00	1,350.00				1,105.00
Student Transportation Services	7800	120,436.00			1,909.00	15.00	177.00		118,335.00
Operation of Plant	7900								
Maintenance of Plant	8100								
Administrative Technology Services	8200								
Community Services	9100								
Other Capital Outlay	9300								
TOTAL APPROPRIATIONS		2,855,156.00	879,535.00	781,028.00	360,894.00	1,320.00	186,764.00	311,429.00	334,186.00
OTHER FINANCING USES:									
Transfers Out: (Function 9700)									
To General Fund	910								
To Debt Service Funds	920								
To Capital Projects Funds	930								
Interfund	950								
To Permanent Funds	960								
To Internal Service Funds	970								
To Enterprise Funds	990								
Total Transfers Out	9700								
TOTAL OTHER FINANCING USES									
Nonspendable Fund Balance, June 30, 2019	2710								
Restricted Fund Balance, June 30, 2019	2720								
Committed Fund Balance, June 30, 2019	2730								
Assigned Fund Balance, June 30, 2019	2740								
Unassigned Fund Balance, June 30, 2019	2750								
TOTAL ENDING FUND BALANCE	2700								
TOTAL APPROPRIATIONS, OTHER FINANCING USES									
TOTAL APPROPRIATIONS, OTHER FINANCING USES									

SECTION V. SPECIAL REVENUE FUNDS - MISCELLANEOUS -		Page 8
	Account	
ESTIMATED REVENUES	Number	
FEDERAL THROUGH STATE AND LOCAL:		
Federal Through Local	3280	
Total Federal Through State and Local	3200	
LOCAL:		
Investment Income	3430	
Gifts, Grants and Bequests	3440	
Other Miscellaneous Local Sources	3495	
Total Local	3400	
TOTAL ESTIMATED REVENUES	3000	
OTHER FINANCING SOURCES		
Transfers In:		
From General Fund	3610	
From Debt Service Funds	3620	
From Capital Projects Funds	3630	
Interfund	3650	
From Permanent Funds	3660	
From Internal Service Funds	3670	
From Enterprise Funds	3690	
Total Transfers In	3600	
TOTAL OTHER FINANCING SOURCES		
Fund Balance, July 1, 2018	2800	
TOTAL ESTIMATED REVENUES, OTHER FINANCING		
SOURCES AND FUND BALANCE		

SECTION V. SPECIAL REVENUE FUNDS - MISCELLANEOUS - FUND 490 (Continued)

	Account	Totals	Salaries	Employee Benefits	Purchased Services	Energy Services	Materials and Supplies	Capital Outlay	Other
APPROPRIATIONS	Number		100	200	300	400	500	600	700
Instruction	5000								
Student Support Services	6100								
Instructional Media Services	6200								
Instruction and Curriculum Development Services	6300								
Instructional Staff Training Services	6400								
Instruction-Related Technology	6500								
Board	7100								
General Administration	7200								
School Administration	7300								
Facilities Acquisition and Construction	7400								
Fiscal Services	7500								
Central Services	7700								
Student Transportation Services	7800								
Operation of Plant	7900								
Maintenance of Plant	8100								
Administrative Technology Services	8200								
Community Services	9100								
Other Capital Outlay	9300								
TOTAL APPROPRIATIONS									
OTHER FINANCING USES:									
Transfers Out: (Function 9700)									
To General Fund	910								
To Debt Service Funds	920								
To Capital Projects Funds	930								
Interfund	950								
To Permanent Funds	960								
To Internal Service Funds	970								
To Enterprise Funds	990								
Total Transfers Out	9700								
TOTAL OTHER FINANCING USES									
Nonspendable Fund Balance, June 30, 2019	2710								
Restricted Fund Balance, June 30, 2019	2720								
Committed Fund Balance, June 30, 2019	2730								
Assigned Fund Balance, June 30, 2019	2740								
Unassigned Fund Balance, June 30, 2019	2740								
TOTAL ENDING FUND BALANCE	2700								
TOTAL ENDING FUND BALANCE TOTAL APPROPRIATIONS, OTHER FINANCING USES	2700								
AND FUND BALANCE									
AND FUND DALANCE									

SECTION VI. DEBT SERVICE FUNDS									Page 10
			210	220	230	240	250	290	299
ESTIMATED REVENUES	Account	Totals	SBE/COBI	Special Act	Sections 1011.14 &	Motor Vehicle	District	Other	ARRA Economic
	Number		Bonds	Bonds	1011.15, F.S., Loans	Revenue Bonds	Bonds	Debt Service	Stimulus Debt Service
FEDERAL DIRECT SOURCES:									
Miscellaneous Federal Direct	3199								
Total Federal Direct Sources	3100								
FEDERAL THROUGH STATE AND LOCAL:									
Miscellaneous Federal Through State	3299								
Total Federal Through State and Local	3200								
STATE SOURCES:									
CO&DS Withheld for SBE/COBI Bonds	3322	98,220.00	98,220.00						
SBE/COBI Bond Interest	3326								
Sales Tax Distribution (s. 212.20(6)(d)6.a., F.S.)	3341								
Total State Sources	3300	98,220.00	98,220.00						
LOCAL SOURCES:									
District Debt Service Taxes	3412								
County Local Sales Tax	3418								
School District Local Sales Tax	3419								
Tax Redemptions	3421								
Excess Fees	3423								
Rent	3425								
Investment Income	3430								
Gifts, Grants and Bequests	3440								
Total Local Sources	3400								
TOTAL ESTIMATED REVENUES		98,220.00	98,220.00						
OTHER FINANCING SOURCES:									
Issuance of Bonds	3710								
Loans	3720								
Proceeds of Lease-Purchase Agreements	3750								
Premium on Long-term Debt	3790								
Transfers In:									
From General Fund	3610								
From Capital Projects Funds	3630	13,797,763.00						13,797,763.00	
From Special Revenue Funds	3640								
Interfund (Debt Service Only)	3650								
From Permanent Funds	3660								
From Internal Service Funds	3670								
From Enterprise Funds	3690								
Total Transfers In	3600	13,797,763.00						13,797,763.00	
TOTAL OTHER FINANCING SOURCES		13,797,763.00						13,797,763.00	
Fund Balance, July 1, 2018	2800	11,391.00	7,129.00					4,262.00	
TOTAL ESTIMATED REVENUES, OTHER FINANCING	2000	11,371.00	7,127.00					4,202.00	
SOURCES AND FUND BALANCES		13,907,374.00	105,349.00					13,802,025.00	
								,,	

SECTION VI. DEBT SERVICE FUNDS (Continued) Page 11 210 220 230 240 250 290 299 APPROPRIATIONS Totals SBE/COBI Special Act Motor Vehicle Other Account Sections 1011.14 & District ARRA Economic Number Bonds Bonds 1011.15, F.S., Loans Revenue Bonds Bonds Debt Service Stimulus Debt Service Debt Service: (Function 9200) Redemption of Principal 710 11.596.400.00 92,000,00 11.504.400.00 720 2,299,583.00 6,220.00 2,293,363.00 Interest Dues and Fees 730 Miscellaneous 790 TOTAL APPROPRIATIONS 9200 13,895,983.00 98,220.00 13,797,763.00 OTHER FINANCING USES: 760 Payments to Refunding Escrow Agent (Function 9299) Transfers Out: (Function 9700) To General Fund 910 To Capital Projects Funds 930 To Special Revenue Funds 940 Interfund (Debt Service Only) 950 To Permanent Funds 960 To Internal Service Funds 970 To Enterprise Funds 990 Total Transfers Out 9700 TOTAL OTHER FINANCING USES Nonspendable Fund Balance, June 30, 2019 2710 Restricted Fund Balance, June 30, 2019 2720 Committed Fund Balance, June 30, 2019 2730 11,391.00 7,129.00 4,262.00 Assigned Fund Balance, June 30, 2019 2740 Unassigned Fund Balance, June 30, 2019 2750 TOTAL ENDING FUND BALANCES 11,391.00 7,129.00 4.262.00 2700 TOTAL APPROPRIATIONS, OTHER FINANCING USES AND FUND BALANCES 13,907,374.00 105,349.00 13,802,025.00

SECTION VII. CAPITAL PROJECTS FUNDS

SECTION VII. CAPITAL PROJECTS FUNDS												Page 12
			310	320	330	340	350	360	370	380	390	399
	Account	Totals	Capital Outlay	Special	Sections 1011.14 &	Public Education	District	Capital Outlay	Nonvoted Capital	Voted	Other	ARRA
ESTIMATED REVENUES	Number		Bond Issues	Act	1011.15, F.S.,	Capital Outlay	Bonds	and	Improvement	Capital	Capital	Economic Stimulus
			(COBI)	Bonds	Loans	(PECO)		Debt Service	(Section 1011.71(2), F.S.)	Improvement	Projects	Capital Projects
FEDERAL DIRECT SOURCES:												i T
Miscellaneous Federal Direct	3199											
Total Federal Direct Sources	3100											1
FEDERAL THROUGH STATE AND LOCAL:												
Miscellaneous Federal Through State	3299											
Total Federal Through State and Local	3200											i T
STATE SOURCES:												
CO&DS Distributed	3321	218,006.00						218,006.00				1
Interest on Undistributed CO&DS	3325	7,825.00						7,825.00				1
Sales Tax Distribution (s. 212.20(6)(d)6.a., F.S.)	3341											i l
State Through Local	3380											1
Public Education Capital Outlay (PECO)	3391	1,765,139.00				1,765,139.00						i l
Classrooms First Program	3392											i l
SMART Schools Small County Assistance Program	3395											1
Class Size Reduction Capital Outlay	3396											í l
Charter School Capital Outlay Funding	3397											i
Other Miscellaneous State Revenues	3399	477,480.00							1		477,480.00	i
Total State Sources	3300	2,468,450.00				1,765,139.00		225,831.00			477,480.00	i i
LOCAL SOURCES:		, ,				,,		.,				í ————————————————————————————————————
District Local Capital Improvement Tax	3413	21,735,547.00							21,735,547.00			
County Local Sales Tax	3418	, ,										í
School District Local Sales Tax	3419	20,000,000.00									20,000,000.00	·
Tax Redemptions	3421	20,000,000.00									20,000,000.00	· · · · · · · · · · · · · · · · · · ·
Investment Income	3430											·
Gifts, Grants and Bequests	3440											· · · · · · · · · · · · · · · · · · ·
Miscellaneous Local Sources	3490											
Impact Fees	3496											
Refunds of Prior Year's Expenditures	3497											·
Total Local Sources	3400	41,735,547.00							21,735,547.00		20.000.000.00	·
TOTAL ESTIMATED REVENUES	5400	44,203,997.00				1,765,139.00		225,831.00	21,735,547.00		20,477,480.00	
OTHER FINANCING SOURCES		44,203,777.00				1,705,159.00		225,051.00	21,755,547.00		20,477,480.00	
Issuance of Bonds	3710											i
Loans	3710											ł
Sale of Capital Assets	3720											ł
Loss Recoveries	3740											ł
Proceeds of Lease-Purchase Agreements	3750											ł
Proceeds of Lease-Purchase Agreements Proceeds from Special Facility Construction Account	3750											ł
Transfers In:	3770											·
From General Fund	3610											1
From Debt Service Funds	3610											
From Special Revenue Funds	3640 3650											·
Interfund (Capital Projects Only)												
From Permanent Funds	3660											┌────┤
From Internal Service Funds	3670			+								┢─────┤
From Enterprise Funds	3690			+								┌────┤
Total Transfers In	3600											
TOTAL OTHER FINANCING SOURCES												
Fund Balance, July 1, 2018	2800	23,254,387.00						573,124.00	7,250,141.00		15,431,122.00	
TOTAL ESTIMATED REVENUES, OTHER		(= 1=0 = 0 · · · ·							AC 004 (00			1
FINANCING SOURCES AND FUND BALANCES		67,458,384.00				1,765,139.00		798,955.00	28,985,688.00		35,908,602.00	

ESE 139

Page 12

SECTION VII. CAPITAL PROJECTS FUNDS (Continued)

			310	320	330	340	350	360	370	380	390	399
	Account	Totals	Capital Outlay	Special	Sections 1011.14 &	Public Education	District	Capital Outlay	Nonvoted Capital	Voted	Other	ARRA
APPROPRIATIONS	Number		Bond Issues	Act	1011.15, F.S.,	Capital Outlay	Bonds	and	Improvement	Capital	Capital	Economic Stimulus
			(COBI)	Bonds	Loans	(PECO)		Debt Service	(Section 1011.71(2), F.S.)	Improvement	Projects	Capital Projects
ppropriations: (Functions 7400/9200)											,	
Library Books (New Libraries)	610											
Audiovisual Materials	620											
Buildings and Fixed Equipment	630	18,076,842.00						798,955.00	1,927,725.00		15,350,162.00	
Furniture, Fixtures and Equipment	640	2,778,865.00				250,000.00			412,076.00		2,116,789.00	
Motor Vehicles (Including Buses)	650	1,421,517.00							1,421,517.00			
Land	660	47,000.00									47,000.00	
Improvements Other Than Buildings	670	2,168,438.00							2,154,703.00		13,735.00	
Remodeling and Renovations	680	21,023,346.00				1,000,000.00			11,541,919.00		8,481,427.00	
Computer Software	690	4,842,367.00				, ,			92,367.00		4,750,000.00	
Redemption of Principal	710	, ,							· · · · · · · · · · · · · · · · · · ·			
Interest	720											
Dues and Fees	730											
TOTAL APPROPRIATIONS		50,358,375.00				1,250,000.00		798,955.00	17,550,307.00		30,759,113.00	
OTHER FINANCING USES:												
Transfers Out: (Function 9700)												
To General Fund	910	2,106,547.00				515,139.00			1,591,408.00			
To Debt Service Funds	920	13,797,763.00							8,648,274.00		5,149,489.00	
To Special Revenue Funds	940								· · ·			
Interfund (Capital Projects Only)	950											
To Permanent Funds	960											
To Internal Service Funds	970	1,195,699.00							1,195,699.00			
To Enterprise Funds	990											
Total Transfers Out	9700	17,100,009.00				515,139.00			11,435,381.00		5,149,489.00	
TOTAL OTHER FINANCING USES		17,100,009.00				515,139.00			11,435,381.00		5,149,489.00	
Nonspendable Fund Balance, June 30, 2019	2710											
Restricted Fund Balance, June 30, 2019	2720											
Committed Fund Balance, June 30, 2019	2730											
Assigned Fund Balance, June 30, 2019	2740											
Unassigned Fund Balance, June 30, 2019	2750											
TOTAL ENDING FUND BALANCES	2700											
TOTAL APPROPRIATIONS, OTHER FINANCING USES												
AND FUND BALANCES		67,458,384.00				1,765,139.00		798,955.00	28,985,688.00		35,908,602.00	

SECTION VIII. PERMANENT FUNDS - FUND 000		Page 14
	Account	
ESTIMATED REVENUES	Number	
Federal Direct	3100	
Federal Through State and Local	3200	
State Sources	3300	
Local Sources	3400	
TOTAL ESTIMATED REVENUES		
OTHER FINANCING SOURCES:		
Sale of Capital Assets	3730	
Loss Recoveries	3740	
Transfers In:		
From General Fund	3610	
From Debt Service Funds	3620	
From Capital Projects Funds	3630	
From Special Revenue Funds	3640	
From Internal Service Funds	3670	
From Enterprise Funds	3690	
Total Transfers In	3600	
TOTAL OTHER FINANCING SOURCES		
Fund Balance, July 1, 2018	2800	
TOTAL ESTIMATED REVENUES, OTHER		
FINANCING SOURCES AND FUND BALANCE		

SECTION VIII. PERMANENT FUNDS - FUND 000

Page 14


SECTION VIII. PERMANENT FUNDS - FUND 000 (Continued)

SECTION VIII. PERMANENT FUNDS - FUND 000 (Continued									Page 1
APPROPRIATIONS	Account	Totals	Salaries 100	Employee Benefits	Purchased Services 300	Energy Services 400	Materials and Supplies	Capital Outlay	Other
	Number		100	200	300	400	500	600	700
Instruction	5000 6100								<u> </u>
Student Support Services Instructional Media Services	6100								
Instruction and Curriculum Development Services	6300								
Instructional Staff Training Services	6400 6500								
Instruction-Related Technology									
Board	7100								
General Administration	7200								
School Administration	7300								────
Facilities Acquisition and Construction	7400								────
Fiscal Services	7500								────
Central Services	7700						_		
Student Transportation Services	7800						_		
Operation of Plant	7900						_		
Maintenance of Plant	8100								
Administrative Technology Services	8200								
Community Services	9100								00
Debt Service	9200								
Other Capital Outlay	9300								
TOTAL APPROPRIATIONS									
OTHER FINANCING USES:									
Transfers Out: (Function 9700)									
To General Fund	910								
To Debt Service Funds	920								
To Capital Projects Funds	930								
To Special Revenue Funds	940								
To Internal Service Funds	970								
To Enterprise Funds	990								
Total Transfers Out	9700								
TOTAL OTHER FINANCING USES			_						
Nonspendable Fund Balance, June 30, 2019	2710								
Restricted Fund Balance, June 30, 2019	2720		7						
Committed Fund Balance, June 30, 2019	2730								
Assigned Fund Balance, June 30, 2019	2740								
Unassigned Fund Balance, June 30, 2019	2750		7						
TOTAL ENDING FUND BALANCE	2700								
TOTAL APPROPRIATIONS, OTHER FINANCING	2,00								
USES AND FUND BALANCE									
COLD HID I CHD DALAITCE									

Page 15

SECTION IX. ENTERPRISE FUNDS			911	912	913	914	915	921	Page 922
ESTIMATED REVENUES	Account	Totals	Self-Insurance	Self-Insurance	Self-Insurance	Self-Insurance	ARRA	Other Enterprise	Other Enterprise
	Number	Totais	Consortium	Consortium	Consortium	Consortium	Consortium	Programs	Programs
OPERATING REVENUES:			consortium	Consortium	consortium	Consolition	consortuum	Trograms	Trogramo
Charges for Services	3481	1,700,000.00						1,700,000.00	
Charges for Sales	3482	<i>j. j.</i>						,,,,,,,,,,,,,,,,,,,,,,,,,,,,,,,,,,,,,,,	
Premium Revenue	3484								
Other Operating Revenues	3489								
Total Operating Revenues		1,700,000.00						1,700,000.00	
NONOPERATING REVENUES:									
Investment Income	3430	30,000.00						30,000.00	
Gifts, Grants and Bequests	3440	, , , , , , , , , , , , , , , , , , , ,							
Other Miscellaneous Local Sources	3495								
Loss Recoveries	3740								
Gain on Disposition of Assets	3780								
Total Nonoperating Revenues		30,000.00						30,000.00	
Transfers In:									
From General Fund	3610								
From Debt Service Funds	3620				1				
From Capital Projects Funds	3630				1				
From Special Revenue Funds	3640								
Interfund (Enterprise Funds Only)	3650								
From Permanent Funds	3660								
From Internal Service Funds	3670								
Total Transfers In	3600								
Net Position, July 1, 2018	2880	2,681,426.00						2,681,426.00	
TOTAL OPERATING REVENUES, NONOPERATING									
REVENUES, TRANSFERS IN AND NET POSITION		4,411,426.00						4,411,426.00	
		, ,						, ,	
ESTIMATED EXPENSES	Object								
OPERATING EXPENSES: (Function 9900)									
Salaries	100	1,026,041.00						1,026,041.00	
Employee Benefits	200	279,504.00						279,504.00	
Purchased Services	300	304,285.00						304,285.00	
Energy Services	400								
Materials and Supplies	500	23,188.00						23,188.00	
Capital Outlay	600	13,400.00						13,400.00	
Other (including Depreciation)	700	68,000.00						68,000.00	
Total Operating Expenses		1,714,418.00						1,714,418.00	
NONOPERATING EXPENSES: (Function 9900)									
Interest	720								
Loss on Disposition of Assets	810								
Total Nonoperating Expenses					1				
Transfers Out: (Function 9700)					İ				
To General Fund	910								
To Debt Service Funds	920								
To Capital Projects Funds	930								
To Special Revenue Funds	940								
Interfund Transfers (Enterprise Funds Only)	950				1			1	
To Permanent Funds	960								
To Internal Service Funds	970								
Total Transfers Out	9700								
Net Position, June 30, 2019	2780	2,697,008.00			1			2,697,008.00	
TOTAL OPERATING EXPENSES, NONOPERATING									
EXPENSES, TRANSFERS OUT AND NET POSITION		4,411,426.00						4,411,426.00	

SECTION X. INTERNAL SERVICE FUNDS									Page 1
ESTIMATED REVENUES	Account Number	Totals	711 Self-Insurance	712 Self-Insurance	713 Self-Insurance	714 Self-Insurance	715 Self-Insurance	731 Consortium Programs	791 Other Internal Service
OPERATING REVENUES:									
Charges for Services	3481	5,414,731.00	5,414,731.00						
Charges for Sales	3482	., ,	., ,						
Premium Revenue	3484	23,090,613.00		23,090,613.00					
Other Operating Revenues	3489	9,800.00		9,800.00					
Total Operating Revenues		28,515,144.00	5,414,731.00	23,100,413.00					
NONOPERATING REVENUES:			-,,						
Investment Income	3430	230,000.00	150,000.00	80,000.00					
Gifts, Grants and Bequests	3440	250,000.00	150,000.00	80,000.00					
Other Miscellaneous Local Sources	3495								
Loss Recoveries	3740								
Gain on Disposition of Assets	3740								
Total Nonoperating Revenues	3780	230,000.00	150,000.00	80,000.00					
		230,000.00	130,000.00	80,000.00					
Transfers In:	2610								
From General Fund	3610								
From Debt Service Funds	3620	1 105 600 00							
From Capital Projects Funds	3630	1,195,699.00	1,195,699.00						
From Special Revenue Funds	3640								
Interfund (Internal Service Funds Only)	3650								
From Permanent Funds	3660								
From Enterprise Funds	3690								
Total Transfers In	3600	1,195,699.00	1,195,699.00						
Net Position, July 1, 2018	2880	9,262,389.00	2,917,166.00	6,345,223.00					
TOTAL OPERATING REVENUES, NONOPERATING REVENUES, TRANSFERS IN AND NET POSITION		39,203,232.00	9,677,596.00	29,525,636.00					
ESTIMATED EXPENSES	Object								
OPERATING EXPENSES: (Function 9900)	100								
Salaries	100	356,702.00	356,702.00						
Employee Benefits	200	130,370.00	130,370.00						
Purchased Services	300	6,459,400.00	2,173,400.00	4,286,000.00					
Energy Services	400								
Materials and Supplies	500	9,800.00	9,800.00						
Capital Outlay	600	8,300.00	8,300.00						
Other (including Depreciation)	700	22,024,038.00	4,082,100.00	17,941,938.00					
Total Operating Expenses		28,988,610.00	6,760,672.00	22,227,938.00					
NONOPERATING EXPENSES: (Function 9900)									
Interest	720								
Loss on Disposition of Assets	810								
Total Nonoperating Expenses									
Transfers Out: (Function 9700)									
To General Fund	910								
To Debt Service Funds	920								
To Capital Projects Funds	930								
To Special Revenue Funds	940					1			
Interfund Transfers (Internal Service Funds Only)	950								
To Permanent Funds	960					1			
To Enterprise Funds	990					1	1	1	1
Total Transfers Out	9700								
Net Position, June 30, 2019	2780	10,214,622.00	2,916,924.00	7,297,698.00					
TOTAL OPERATING EXPENSES, NONOPERATING	2700	10,214,022.00	2,710,724.00	1,271,078.00					
EXPENSES, TRANSFERS OUT AND NET POSITION		39,203,232.00	9,677,596.00	29,525,636.00					



GENERAL FUND REVENUE AND BALANCES

REFER TO PAGE 2 OF THE DISTRICT SUMMARY BUDGET

- 1. **FEDERAL DIRECT REVENUE:** The revenue budgeted here is for Federal Impact Funds and ROTC. Funding for Federal Impact has become an unsure source of revenue for the District since there is uncertainty concerning the continuation of this program.
- 2. STATE SOURCES REVENUE: Most of the amounts budgeted here are furnished to us by the Department of Education. We are required to use these certified amounts from formal DOE calculations in our budget.

The state revenue portion of the Budget includes FEFP and categoricals. Included in the Florida Education Finance Program (FEFP) and categoricals are funds earmarked for Safe Schools (\$1,733,390), ESE Guaranteed Allocation (\$9,413,206), Supplemental Academic Instruction (\$7,873,395), State Reading Allocation (\$1,294,787), DJJ Supplement Allocation (\$142,992), and Class Size Reduction categorical (\$30,865,137).

- 2. LOCAL SOURCES REVENUE: The amount budgeted for District School Taxes is based upon projected needs and State Law. In order to participate in the Florida Education Finance Program the School Board is required to levy 4.084 mills as the Required Local Effort; additionally, the State calculations provide a Supplemental Discretionary Millage of .748. The value of a mill is \$16,849,262. The total operating millage levy proposed in the Superintendent's Tentative Budget is 4.832 mills; this is a decrease of 0.219 mills from the 2017-2018 levy.
- **3. BALANCE AT BEGINNING OF YEAR:** This amount is shown as Account #2800 at the bottom of Page 2 of the Summary Budget and represents the School Board's operating assets as of June 30, 2018. The amount shown here is the total fund balance. Included in this amount is reserve for encumbrances (\$579,566), and reserve for program and school carryovers (\$9,557,758). Additionally, \$9,813,666 of the fund balance was used to balance appropriations with revenue in the 2018-2019 Budget. Therefore, of this fund balance, \$6,505,674 is unreserved.
- **4. APPROPRIATIONS:** Appropriations by project included in the 2018-2019 General Fund Budget are shown on the next page.

GENERAL FUND (OPERATIONS) SUMMARY

	2018/19 Final Budget	2018/19 Tentative Budget	Net Change Inc / (Dec)
Total Estimated Revenues,			
Other Financing Sources & Final Balance	\$ 243,351,500	\$ 243,486,070	\$ (134,570)
Total Appropriations Fund Balance (June 30, 2019)	\$ 236,845,826 6,505,674	\$ 238,121,650 5,364,420	\$ (1,275,824) \$ 1,141,254
Total Appropriations, Other Financing Uses and Fund Balance	\$ 243,351,500	\$ 243,486,070	\$ (134,570)

SUMMARY OF ALL CHANGES TO ALL FUNDS

GENERAL FUND	Increa	se / (Decrease)	
District Summary Budget Pages 2 & 3			
ESTIMATED REVENUE CHANGE:			
Federal Sources	\$	22,413	Increase in Federal Impact & ROTC revenue
State Sources	\$	(16,740)	Decrease in Schools of Hope Carryover
Local Sources	\$	-	
Transfer from Capital Projects	\$	(108,578)	Change in LCI Transfer
Total Estimated Revenue Change	\$	(102,905)	
Total July 1, 2018 Fund Balance Change	\$	(31,665)	Closing Entries for 2017/18
Total Estimated Rev & Fund Balance Change	\$	(134,570)	
APPROPRIATIONS:			
Total New \$\$ Appropriations Change	\$	(807,267)	See General Fund Operations Report
Total Change in C/O and Encumbrances	\$	(468,557)	See General Fund Operations Report
Total June 30, 2019 Fund Balance Change	\$	1,141,254	
Total Appropriations and Fund Balance Change	\$	(134,570)	
		Balanced	

SPECIAL REVENUE FUND - FOOD SERVICE	Incre	ase / (Decrease)	
District Summary Budget Pages 4 & 5 ESTIMATED REVENUE CHANGE:			
Total Estimated Revenue Change	\$	(270,000)	Decrease in paid student lunches
Total July 1, 2018 Fund Balance Change	\$	(820,046)	Closing Entries for 2018/19
Total Estimated Rev & Fund Balance Change	\$	(1,090,046)	
APPROPRIATIONS:			
Total Appropriations for Food Service Change	\$	5,056	
Total June 30, 2019 Fund Balance Change	\$	(1,095,102)	Net change due decrease in revenue, decrease in beginning fund b change in appropriations
Total Appropriations and Fund Balance Change	\$	(1,090,046)	
		Balanced	

SPECIAL REVENUE FUND - OTHER FED PROGRAMS	Increas	se / (Decrease)	
District Summary Budget Pages 6 & 7			
ESTIMATED REVENUE CHANGES:			
Total Federal Revenue Change	\$	(41,375)	Change in carryover for federal projects
APPROPRIATIONS:			
Total Appropriations Change	\$	(41,375)	Change in carryover for federal projects
		Balanced	

SUMMARY OF ALL CHANGES TO ALL FUNDS

DEBT SERVICE FUNDS	Increas	se / (Decrease)	
District Summary Budget Pages 10 & 11			
ESTIMATED REVENUE CHANGE:			
Total July 1, 2018 Fund Balance Change	\$	(14,490)	Closing Entries for 2018/19 FY
Total Estimated Rev & Fund Balance Change	\$	(14,490)	
APPROPRIATIONS:			
Total Appropriations Change for Debt Service	\$	-	
Total June 30, 2019 Fund Balance Change	\$	(14,490)	Change due to beginning fund balance change
Total Appropriations and Fund Balance Change	\$	(14,490)	

CAPITAL PROJECTS	Increa	se / (Decrease)	
District Summary Budget Pages 12 & 13			
ESTIMATED REVENUE CHANGE:			
Rev 3391 PECO	\$	(4,018)	Received final PECO allocation from State
Rev 3490 Miscellaneous Local Sources	\$	_	
Total Revenue Change	\$	(4,018)	
Total July 1, 2018 Fund Balance Change	\$	(810,925)	Closing Entries for 2018/19 FY
Total Estimated Rev & Fund Balance Change	\$	(814,943)	
APPROPRIATIONS:			
Total Appropriations Changes			
Increase in Buildings & Fixed Equipment # 630	\$	64,728	Revised per Lee Walters
Decrease in Furniture, Fixtures, & Equipment # 640	\$	(191,238)	Revised per Lee Walters
Decrease in Land # 660	\$	(163,781)	Revised per Lee Walters
Decrease in Improvement other than Buildings #670	\$	(40,335)	Revised per Lee Walters
Decrease in Remodeling & Renovations # 680	\$	(375,739)	Revised per Lee Walters
Decrease in Transfers Out to General Fund	\$	(108,578)	Revised per Lee Walters
Total Change in Capital Appropriations	\$	(814,943)	
Total June 30, 2019 Fund Balance Change	\$	-	
Total Appropriations and Fund Balance Change	\$	(814,943)	
		Balanced	

ENTERPRISE FUNDS	Increase / (Decrease)	
District Summary Budget Page 16		
ESTIMATED REVENUE CHANGE:		
Total Change in Projected 18/19 Rev	<u> </u>	
Total Change in July 1, 2018 Net Assets	\$ (32,433)	Closing Entries for 2018/19 FY
Total Estimated Rev & Fund Balance Change	\$ (32,433)	
APPROPRIATIONS:		
Total Changes in Enterprise Appropriations	\$(3,546)	
Total Change in June 30, 2019 Net Assets	\$ (28,887)	Net change due to beginning fund balance change & appropriations change
Total Appropriations and Fund Balance Change	\$ (32,433)	
	Balanced	

SUMMARY OF ALL CHANGES TO ALL FUNDS

INTERNAL SERVICE FUNDS	Increase / (Decrease)	
District Summary Budget Page 17		
ESTIMATED REVENUE CHANGE:		
Total Change in Projected 18/19 Rev	(50,041)	Decrease in premium revenue
Total Change in July 1, 2018 Net Assets	\$ (32,762)	Closing Entries for 2017/18 FY
Total Estimated Rev & Fund Balance Change	\$ (82,803)	
APPROPRIATIONS:		
Total Changes in Internal Service Appropriations	\$ (110,003)	Decrease in claims
Total Change in June 30, 2019 Net Assets	\$ 27,200	Net change due to revenue change, beginning fund balance change & appropriations change
Total Appropriations and Fund Balance Change	\$ (82,803)	
	Balanced	

General Fund Report Final vs. Tentative

	DISTRICT ONLY	Total 2018/2019	Total 2018/2019	Inc / (Dec)
PRJ. #	PROJECTS	Final Budget	Tentative Budget	Final vs Tent
0000	FUNC.5000 DISTRICT SALARIES	\$ 83,332,150	\$ 83,724,082	\$ (391,932)
0000	FUNC.6000 DISTRICT SALARIES	6,020,388	5,951,734	68,654
0000	FUNC.7300 DISTRICT SALARIES	9,848,351	9,848,837	(486)
0000	0000 DISTRICT MISCELLANEOUS	81,000	81,000	-
0000 0001	UTILITIES SCHOOL BUDGETS	8,323,161 9,340,846	8,323,161 9,340,846	-
0001	TEACHER LEADERSHIP SUPPLEMENTS	9,340,846 202,882	9,340,848 202,880	- 2
	RETIREMENT INCENTIVE BONUS	268,041	268,041	
	BOARD APPROVED ADD-ON UNITS	300,345	329,997	(29,652)
0011	DJJ SUPPLEMENTS	142,992	142,992	-
0012	LOW PERFORMING SCHOOLS	279,792	279,792	-
		1,291,572	1,282,712	8,860
0015 0016	IN SCHOOL SUSPENSION PARA'S CC WASHINGTON ALLOCATION UNITS	208,146 566,837	207,544 563,838	602 2,999
	DISTRICT COMMUNICATIONS	225,000	225,000	-
	PERFORMANCE PAY FOR LEARNING GAINS	530,000	530,000	-
0021	SCHOOL BUDGET SUPPLEMENTS	1,038,111	1,038,104	7
0022	GRADE CHAIR SUPPLEMENTS	271,360	271,352	8
0040		8,207,889	8,279,454	(71,565)
0041 0060	SCHOOL EXTRACURRICULAR TRAVEL MAINTENANCE	164,900 3,836,010	164,900 3,832,333	- 3,677
0080	STADIUM MANAGEMENT PROJECT	440,279	439,633	646
0100	SCHOOL BOARD	826,847	821,867	4,980
0101	DISTRICT UNEMPLOYMENT COMPENSATION	75,000	75,000	-
0105	DIGITAL CLASSROOMS	689,601	691,437	(1,836)
0106		707,635	581,040	126,595
0120		272,893	271,714	1,179
0130 0140	PROPERTY INVENTORY INTERNAL ACCOUNTS AUDITOR	150,227 125,326	149,851 125,025	376 301
0150	EXEC DIR OPERATIONAL SUPPORT SVCS	165,560	165,367	193
0151	COURIER OPERATIONS	100,195	83,667	16,528
0166	DEPUTY SUPERINTENDENT	194,717	180,106	14,611
0200	ASSISTANT SUPERINTENDENT TEACHING & LEARNING SVCS	222,018	223,782	(1,764)
0202		2,273,927	2,255,467	18,460
0204 0207	ESE SUMMER SCHOOL ACADEMIC FAIRS AND COMPETITION	325,000 80,000	325,000 80,000	
0210	STATE READING ALLOCATION	959,803	957,435	2,368
0212	SUMMER SCHOOL GUIDANCE COUNSELOR SVCS	65,733	65,543	190
0214	SCHOOL BASED SUMMER SCHOOL	15,000	15,000	-
0215	SUMMER INITIATIVES TRAINING/PLANNING	40,450	40,450	-
0216	READING TRAINING	133,069	132,670	399
0217	MIDDLE SCHOOL INITIATIVES	80,000	80,000	-
	HOSPITAL/HOMEBOUND SVCS	53,016	52,887	129
0220		62,000	62,000	-
	IMPLEMENTATION OF STATE INITIATIVES ASPIRE ACADEMIES	94,000 1,892,181	94,000 1,865,332	- 26,849
	MULTI-TIERED SYSTEM OF SUPPORT (MTSS)	472,234	454,450	17,784
	ASSESSMENT TOOLS & SUBSTITUTE EXPENSES	55,000	55,000	-
0226	PATTERSON REMEDIATION	32,000	32,000	-
		45,000	45,000	-
	LUCILLE MOORE REMEDIATION CHERRY STREET REMEDIATION	61,000 -	61,000 -	-
	INSTRUCTIONAL MEDIA RESOURCES	464,752	463,255	1,497
0234	CEDAR GROVE REMEDIATION	58,000	58,000	-
		60,000	60,000	-
	EXTRACURRICULAR OFFICE PUBLIC SCHOOL CHOICE	49,368 98,783	49,250 99,883	118 (1 100)
	ESE THERAPISTS	98,783 1,505,045	99,883 1,500,683	(1,100) 4,362
	ESE EXTERNAL CONTRACT THERAPISTS	132,758	132,758	-
	FTE/ESE PARAPROFESSIONALS	4,000,000	4,000,000	-
	DIRECTORS K12 & ADULT INSTRUCTION	646,784	657,914	(11,130)
	DIRECTOR OF ESE DIRECTOR OF STUDENT SVCS	553,746 1,424,413	563,551 1,407,802	(9,805) 16,611
0270	E-TECHNOLOGY	491,105	489,437	1,668
		650,000	650,000	-
0300	EXEC DIR - H/R & EMPLOYEE SUPPORT	601,123	573,510	27,613
	MIS -TECHNOLOGY & INFORMATION	2,532,978	2,459,373	73,605
		35,316	35,316	-
	MIS - SITE BASED TECHNICIANS MIS - TECH REPLACEMENT	625,754 195,534	676,621 200,000	(50,867) (4,466)
	MIS - MAINTENANCE	195,534	200,000 144,164	(4,400)
	SCHOOL & COMMUNITY RELATIONS	236,898	233,410	3,488

General Fund Report Final vs. Tentative

	DISTRICT ONLY PROJECTS BUSINESS OFFICE BAY DISTRICT WAREHOUSE	Total 2018/2019 Final Budget 209,182	Total 2018/2019 Tentative Budget 208,659	Inc / (Dec) Final vs Tent
0410 0420	BAY DISTRICT WAREHOUSE		208,659	
0420			200,000	523
		197,105	196,764	341
0430	PURCHASING OFFICE	390,978	389,743	1,235
		429,722	428,361	1,361
0440 0450	PAYROLL OFFICE FACILITIES	358,934	358,176	758
0450	EXE DIR - BUSINESS & SUPPORT SVCS (CFO)	705,788 179,393	702,274 176,503	3,514 2,890
0400	NELSON BUILDING OPERATIONS	337,000	337,000	2,000
	R.L. YOUNG CENTER OPERATIONS	139.350	139,350	-
0792	VIRTUAL ACADEMY	114,567	114,567	-
0793	BAY VIRTUAL	301,582	307,757	(6,175)
	BDS COURSE OFFERINGS	300,476	306,390	(5,914)
	BVS BLENDED	487,426	458,128	29,298
2006 2008	LIMITED ENGLISH PROFICIENCY ASSESSMENT & ACCOUNTABILITY	736,134 241,934	702,722 241,334	33,412 600
2008	BDS CTE PROGRAM	53,994	55,000	(1,006)
	MEDICAID REIMBURSEMENT	96,335	96,224	111
2013	INTERNATIONAL BACCALAUREATE	180,084	180,084	-
2015	EXTRACURRICULAR ACTIVITIES	169,711	169,679	32
2016	SELF-INSURANCE - (FUND 110)	1,900,000	1,900,000	-
2017		1,491,503	1,526,492	(34,989)
2018 2019	BLOOD-BORNE PATHOGENS SCHOOL RESOURCE OFFICER PROGRAM	250 778,204	250 778,204	-
	HIGH SCHOOL REMEDIATION	91,680	91,680	-
2023	HIGH SCHOOL DRAMA PROGRAMS	10,000	10,000	-
2025	INSERVICE EDUCATION	955,488	957,128	(1,640)
	HEALTHCARE CONTRACT	525,000	525,000	-
2029	SPECIAL OLYMPICS	2,000	2,000	-
	BAND INSTRUMENT REPAIR / UNIFORM	18,400	18,400	-
2032 2037	SCHOOL AGE CHILD CARE-BAYBASE INSTRUCTIONAL MATERIALS-TEXTBOOKS	2,027,647 1,565,240	2,027,647 1,568,746	- (3,506)
2037	GULF COAST COLLEGE/STEM COORDINATOR	105,384	105,131	(3,303) 253
2070	ADVANCED PLACEMENT	856,334	856,334	
2071	R.O.T.C.	801,630	790,950	10,680
2073	TEEN PARENTING	126,831	128,150	(1,319)
2074		-	-	-
	A I C E PLAYGROUND EQUPMENT	324,379 150,000	324,379 150,000	-
2129	CHOIR & BAND EQUIPMENT/REPAIR	250,000	250,000	
	BAND EQUIPMENT	49,140	49,140	-
2133	SCHOOL IMPROVEMENT	151,578	101,461	50,117
2137	INSTRUCTIONAL MATERIALS-SCIENCE	32,868	32,868	-
2173	ESE DROPOUT PREVENTION	20,423	20,400	23
		517,721	517,721	-
2225		1,427,818	1,427,818	-
2237 2273	INSTRUCTIONAL MATERIALS-LIBRARY MEDIA REGULAR DROPOUT PREVENTION	120,248 104,810	120,248 104,799	- 11
2337	INSTRUCTIONAL MATERIALS-DUAL ENROLL	94,893	94,893	-
	INSTRUCTIONAL MATERIALS-ESE APPS	40,254	40,254	-
	DISTRICT SAFETY OFFICERS	1,215,546	1,196,432	19,114
	SAFE SCHOOLS	124,800	124,800	-
2707	DISTRICT SAFETY & SECURITY MANAGER	467,799	470,585	(2,786)
	ADJUDICATED YOUTH-ALTERNATIVE	45,874	45,636	238
		531,173	531,173	-
	STATE VPK (VOLUNTARY PRE-K)	1,968,295	1,968,295	-
	RESERVE APPROPRIATION THERAPY/DIAGNOSTIC CENTER JANITORIAL	2,061,937 24,000	2,061,937 24,000	-
	EXTERNAL AUDIT	75,000	75,000	-
	RESERVE FOR FTE ADJUSTMENT	-	1,000,000	(1,000,000)
	RESERVE FOR MCKAY SCHOLARSHIPS	2,000,000	2,000,000	-
	RESERVE FOR HEALTH INSURANCE INCR	700,000	700,000	-
	RESERVE FOR FTE AUDIT ADJUSTMENTS	650,961	650,961	-
3079	CLASS SIZE REDUCTION PLAN	250,000	250,000	-
	RESERVE FOR PRORATION WORKFORCE DEVELOPMENT	100,000	100,000	-
3691 3751	WORKFORCE DEVELOPMENT P.R.O.M.I.S.E. BEHAVIOR PROGRAM	2,789,444 377,862	2,789,444 376,565	- 1,297
5151		511,002	570,305	1,297
	TOTAL DISTRICT (Without Charters)	\$ 193,248,114	\$ 194,278,885	\$ (1,030,771)

General Fund Report Final vs. Tentative

	CHARTER/CONTRACT SCHOOL	Total 2018/2019	Total 2018/2019	Inc / (Dec)
PRJ. #	PROJECTS	Final Budget	Tentative Budget	Final vs Tent
0005	CLASS SIZE REDUCTION - CHARTERS	\$ 5,333,889	\$ 5,281,444	\$ 52,445
0039	TRANSPORTATION - CHARTERS	297,470	297,470	-
0104	DIGITAL CLASSROOMS - CHARTERS	155,109	153,273	1,836
0107	MENTAL HEALTH ALLOCATION - CHARTERS	-	126,595	(126,595
0199	STATE READING - CHARTERS	220,247	217,761	2,486
0205	CONTRACT SAI FUNDS	1,472,829	1,455,657	17,172
0701	BAY HAVEN CHARTER ACADEMY ELE	3,836,902	3,836,790	112
0711	BAY HAVEN CHARTER ACADEMY MID	2,108,286	2,108,509	(223
0712	RISING LEADERS CHARTER ACADEMY	902,811	902,796	15
0713	UNIVERSITY ACADEMY CHARTER SCHOOL	3,103,612	3,103,661	(49
0731	NORTH BAY HAVEN MIDDLE	2,467,137	2,467,392	(255
0741	NORTH BAY HAVEN CAREER ACADEMY	3,928,963	3,653,633	275,330
0751	NORTH BAY HAVEN ELEMENTARY	3,452,423	3,452,346	77
0771	PALM BAY PREPARATORY	1,720,519	1,720,689	(170
0781	CHAUTAUQUA CHARTER SCHOOL	581,473	581,002	471
0782	CENTRAL HIGH SCHOOL	897,049	897,142	(93
0801	PALM BAY ELEMENTARY	1,822,370	1,822,284	86
0802	CHARTER LCI TRANSFER	-	-	-
2011	PCMI CONTRACT	445,029	451,444	(6,415
2537	INSTRUC MATERIALS - CHARTER SCHOOLS	395,983	392,477	3,506
2704	SAFE SCHOOLS - CHARTER SCHOOLS	318,287	314,519	3,768
	TOTAL CHARTER/CONTRACT SCHOOL	33,460,388	33,236,884	223,504

Total New Dollar Appropriations (including district & charter)	226,708,502	227,515,769	(807,267)
Total Fund 110 Carryover	9,557,758	9,539,897	17,861
Total Fund 110 Encumbrance	579,566	1,065,984	(486,418)
Total Budgeted Appropriations (including carryover & encumbrances)	\$ 236,845,826	\$ 238,121,650	(1,275,824)
Projected New Operations Revenue as of 9/10/18	\$ 243,351,500	\$ 243,486,070	(134,570)
Total Rev Over / (Under) Appropriations	\$ 6,505,674	\$ 5,364,420	1,141,254

Final General Fund Report FY 2018/19 vs FY 2017/18

	DISTRICT ONLY	Total 2018/2019	Total 2017/2018	Inc / (Dec)
PRJ. #	PROJECTS	Operational Funds	Operational Funds	18/19 less 17/18
0000	FUNC.5000 DISTRICT SALARIES	\$ 83,332,150	\$ 82,821,247	\$ 510,903
0000	FUNC.6000 DISTRICT SALARIES	6,020,388	5,809,532	210,856
0000	FUNC.7300 DISTRICT SALARIES	9,848,351	9,643,635	204,716
0000	0000 DISTRICT MISCELLANEOUS	81,000	81,000	-
0000		8,323,161	8,314,145	9,016
0001 0004	SCHOOL BUDGETS TEACHER LEADERSHIP SUPPLEMENTS	9,340,846 202,882	9,339,476 196,206	1,370 6,676
0007	RETIREMENT INCENTIVE BONUS	268,041	269,716	(1,675)
0010	BOARD APPROVED ADD-ON UNITS	300,345	366,111	(65,766)
0011	DJJ SUPPLEMENTS	142,992	155,028	(12,036)
0012		279,792	379,792	(100,000)
0014 0015	ROSENWALD ALLOCATION UNITS IN SCHOOL SUSPENSION PARA'S	1,291,572 208,146	1,320,729 207,072	(29,157) 1,074
0016	CC WASHINGTON ALLOCATION UNITS	566,837	592,176	(25,339)
0019	DISTRICT COMMUNICATIONS	225,000	225,000	-
0020	PERFORMANCE PAY FOR LEARNING GAINS	530,000	300,000	230,000
0021		1,038,111	991,123	46,988
0022 0040	GRADE CHAIR SUPPLEMENTS TRANSPORTATION	271,360 8,207,889	259,143 8,323,534	12,217 (115,645)
0040	SCHOOL EXTRACURRICULAR TRAVEL	164,900	176,900	(113,043)
0060	MAINTENANCE	3,836,010	3,733,286	102,724
0080	STADIUM MANAGEMENT PROJECT	440,279	353,425	86,854
0100	SCHOOL BOARD	826,847	783,015	43,832
0101 0105	DISTRICT UNEMPLOYMENT COMPENSATION DIGITAL CLASSROOMS	75,000 689,601	100,000 775,322	(25,000) (85,721)
0105	MENTAL HEALTH ALLOCATION	707,635	-	(05,721) 707,635
0120	DISTRICT SUPERINTENDENT	272,893	262,984	9,909
0130	PROPERTY INVENTORY	150,227	145,944	4,283
0140	INTERNAL ACCOUNTS AUDITOR	125,326	121,080	4,246
0150 0151	EXEC DIR OPERATIONAL SUPPORT SVCS COURIER OPERATIONS	165,560	181,159	(15,599)
0151	DEPUTY SUPERINTENDENT	100,195 194,717	118,411 205,750	(18,216) (11,033)
0200	ASSISTANT SUPERINTENDENT TEACHING & LEARNING SVCS	222,018	219,346	2,672
0202	MKL ALLOCATION UNITS	2,273,927	2,176,796	97,131
0204	ESE SUMMER SCHOOL	325,000	325,000	-
0207 0210	ACADEMIC FAIRS AND COMPETITION	80,000	80,000	-
0210	STATE READING ALLOCATION SUMMER SCHOOL GUIDANCE COUNSELOR SVCS	959,803 65,733	989,760 65,543	(29,957) 190
0212	SCHOOL BASED SUMMER SCHOOL	15,000	15,000	-
0215	SUMMER INITIATIVES TRAINING/PLANNING	40,450	40,450	-
0216	READING TRAINING	133,069	133,024	45
0217	MIDDLE SCHOOL INITIATIVES	80,000	80,000	-
0219	HOSPITAL/HOMEBOUND SVCS	53,016	-	53,016
0220 0221		62,000	71,000	(9,000)
0221	IMPLEMENTATION OF STATE INITIATIVES ASPIRE ACADEMIES	94,000 1,892,181	94,000 1,717,558	- 174,623
0222	MULTI-TIERED SYSTEM OF SUPPORT (MTSS)	472,234	450,727	21,507
0224	ASSESSMENT TOOLS & SUBSTITUTE EXPENSES	55,000	55,000	-
	PATTERSON REMEDIATION	32,000	40,000	(8,000)
0227 0228	OAKLAND TERRACE REMEDIATION LUCILLE MOORE REMEDIATION	45,000 61,000	55,000 60,000	(10,000) 1,000
0228	CHERRY STREET REMEDIATION	-	45,000	(45,000)
0230	INSTRUCTIONAL MEDIA RESOURCES	464,752	493,204	(28,452)
0234		58,000	65,000	(7,000)
0236 0240	WALLER REMEDIATION EXTRACURRICULAR OFFICE	60,000 49,368	- 47,868	60,000 1,500
0240	PUBLIC SCHOOL CHOICE	98,783	93,752	5,031
0263	ESE THERAPISTS	1,505,045	1,477,766	27,279
0264	ESE EXTERNAL CONTRACT THERAPISTS	132,758	132,758	-
0266 0268	FTE/ESE PARAPROFESSIONALS DIRECTORS K12 & ADULT INSTRUCTION	4,000,000 646,784	3,898,191 643,172	101,809 3,612
0268	DIRECTORS R12 & ADDET INSTRUCTION	553,746	499,505	54,241
0270	DIRECTOR OF STUDENT SVCS	1,424,413	1,338,519	85,894
0272	E-TECHNOLOGY	491,105	479,266	11,839
0273 0300		650,000 601 123	652,113 565 947	(2,113)
0300	EXEC DIR - H/R & EMPLOYEE SUPPORT MIS -TECHNOLOGY & INFORMATION	601,123 2,532,978	565,947 2,386,869	35,176 146,109
0322	MIS - MAILROOM	35,316	35,316	-
0324	MIS - SITE BASED TECHNICIANS	625,754	678,002	(52,248)
0325	MIS - TECH REPLACEMENT	195,534	300,000	(104,466)
0326		144,164	109,164	35,000
0352	SCHOOL & COMMUNITY RELATIONS	236,898	221,866	15,032

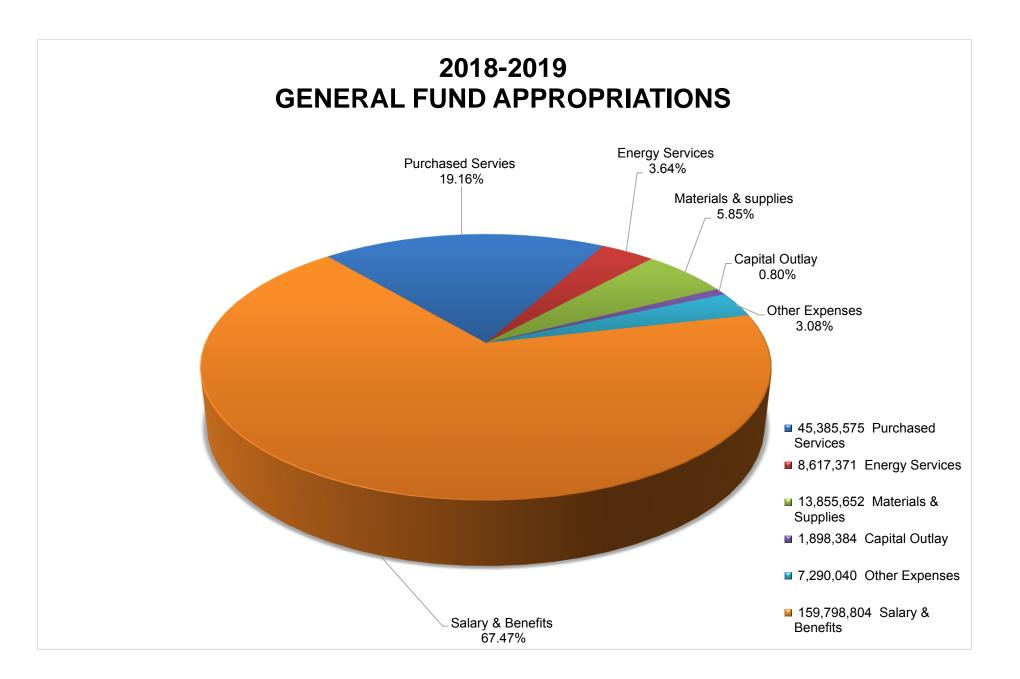
Final General Fund Report FY 2018/19 vs FY 2017/18

0410 0420 0430 0440 0450 0460 0475 0476 0792 0793 0794	DISTRICT ONLY PROJECTS BUSINESS OFFICE BAY DISTRICT WAREHOUSE PURCHASING OFFICE FINANCE OFFICE FINANCE OFFICE FACILITIES EXE DIR - BUSINESS & SUPPORT SVCS (CFO) NELSON BUILDING OPERATIONS R.L. YOUNG CENTER OPERATIONS VIRTUAL ACADEMY BAY VIRTUAL BDS COURSE OFFERINGS BVS BLENDED LIMITED ENGLISH PROFICIENCY ASSESSMENT & ACCOUNTABILITY BDS CTE PROGRAM	Total 2018/2019 Operational Funds 209,182 197,105 390,978 429,722 358,934 705,788 179,393 337,000 139,350 114,567 301,582 300,476 487,426	Total 2017/2018 Operational Funds 203,594 200,153 337,260 418,286 349,441 728,245 172,910 334,000 189,848 115,060 310,219	Inc / (Dec) 18/19 less 17/18 5,588 (3,048) 33,718 11,436 9,493 (22,457) 6,483 3,000 (50,488) (100)
0400 0410 0420 0430 0440 0450 0460 0475 0475 0476 0792 0793 0794	BUSINESS OFFICE BAY DISTRICT WAREHOUSE PURCHASING OFFICE FINANCE OFFICE FACILITIES EXE DIR - BUSINESS & SUPPORT SVCS (CFO) NELSON BUILDING OPERATIONS R.L. YOUNG CENTER OPERATIONS VIRTUAL ACADEMY BAY VIRTUAL BDS COURSE OFFERINGS BVS BLENDED LIMITED ENGLISH PROFICIENCY ASSESSMENT & ACCOUNTABILITY	209,182 197,105 390,978 429,722 358,934 705,788 179,393 337,000 139,350 114,567 301,582 300,476 487,426	203,594 200,153 357,260 418,286 349,441 728,245 172,910 334,000 189,848 115,060 310,219	5,588 (3,048) 33,718 11,436 9,493 (22,457) 6,483 3,000 (50,498)
0410 0420 0430 0440 0450 0460 0475 0476 0792 0793 0794	BAY DISTRICT WAREHOUSE PURCHASING OFFICE FINANCE OFFICE PAYROLL OFFICE FACILITIES EXE DIR - BUSINESS & SUPPORT SVCS (CFO) NELSON BUILDING OPERATIONS R.L. YOUNG CENTER OPERATIONS VIRTUAL ACADEMY BAY VIRTUAL BDS COURSE OFFERINGS BVS BLENDED LIMITED ENGLISH PROFICIENCY ASSESSMENT & ACCOUNTABILITY	197,105 390,978 429,722 358,934 705,788 179,393 337,000 139,350 114,567 301,582 300,476 487,426	200,153 357,260 418,286 349,441 728,245 172,910 334,000 189,848 115,060 310,219	(3,048) 33,718 11,436 9,493 (22,457) 6,483 3,000 (50,498)
0430 0440 0450 0460 0475 0476 0792 0793 0794	FINANCE OFFICE PAYROLL OFFICE FACILITIES EXE DIR - BUSINESS & SUPPORT SVCS (CFO) NELSON BUILDING OPERATIONS R.L. YOUNG CENTER OPERATIONS VIRTUAL ACADEMY BAY VIRTUAL BDS COURSE OFFERINGS BVS BLENDED LIMITED ENGLISH PROFICIENCY ASSESSMENT & ACCOUNTABILITY	429,722 358,934 705,788 179,393 337,000 139,350 114,567 301,582 300,476 487,426	418,286 349,441 728,245 172,910 334,000 189,848 115,060 310,219	33,718 11,436 9,493 (22,457) 6,483 3,000 (50,498)
0440 0450 0460 0475 0476 0792 0793 0794	PAYROLL OFFICE FACILITIES EXE DIR - BUSINESS & SUPPORT SVCS (CFO) NELSON BUILDING OPERATIONS R.L. YOUNG CENTER OPERATIONS VIRTUAL ACADEMY BAY VIRTUAL BDS COURSE OFFERINGS BVS BLENDED LIMITED ENGLISH PROFICIENCY ASSESSMENT & ACCOUNTABILITY	358,934 705,788 179,393 337,000 139,350 114,567 301,582 300,476 487,426	349,441 728,245 172,910 334,000 189,848 115,060 310,219	9,493 (22,457) 6,483 3,000 (50,498)
0450 0460 0475 0476 0792 0793 0794	FACILITIES EXE DIR - BUSINESS & SUPPORT SVCS (CFO) NELSON BUILDING OPERATIONS R.L. YOUNG CENTER OPERATIONS VIRTUAL ACADEMY BAY VIRTUAL BDS COURSE OFFERINGS BVS BLENDED LIMITED ENGLISH PROFICIENCY ASSESSMENT & ACCOUNTABILITY	705,788 179,393 337,000 139,350 114,567 301,582 300,476 487,426	728,245 172,910 334,000 189,848 115,060 310,219	(22,457) 6,483 3,000 (50,498)
0460 0475 0476 0792 0793 0794	EXE DIR - BUSINESS & SUPPORT SVCS (CFO) NELSON BUILDING OPERATIONS R.L. YOUNG CENTER OPERATIONS VIRTUAL ACADEMY BAY VIRTUAL BDS COURSE OFFERINGS BVS BLENDED LIMITED ENGLISH PROFICIENCY ASSESSMENT & ACCOUNTABILITY	179,393 337,000 139,350 114,567 301,582 300,476 487,426	172,910 334,000 189,848 115,060 310,219	6,483 3,000 (50,498)
0475 0476 0792 0793 0794	NELSON BUILDING OPERATIONS R.L. YOUNG CENTER OPERATIONS VIRTUAL ACADEMY BAY VIRTUAL BDS COURSE OFFERINGS BVS BLENDED LIMITED ENGLISH PROFICIENCY ASSESSMENT & ACCOUNTABILITY	337,000 139,350 114,567 301,582 300,476 487,426	334,000 189,848 115,060 310,219	3,000 (50,498)
0476 0792 0793 0794	R.L. YOUNG CENTER OPERATIONS VIRTUAL ACADEMY BAY VIRTUAL BDS COURSE OFFERINGS BVS BLENDED LIMITED ENGLISH PROFICIENCY ASSESSMENT & ACCOUNTABILITY	139,350 114,567 301,582 300,476 487,426	189,848 115,060 310,219	(50,498)
0792 0793 0794	VIRTUAL ACADEMY BAY VIRTUAL BDS COURSE OFFERINGS BVS BLENDED LIMITED ENGLISH PROFICIENCY ASSESSMENT & ACCOUNTABILITY	114,567 301,582 300,476 487,426	115,060 310,219	
0793 0794	BAY VIRTUAL BDS COURSE OFFERINGS BVS BLENDED LIMITED ENGLISH PROFICIENCY ASSESSMENT & ACCOUNTABILITY	301,582 300,476 487,426	310,219	
0794	BDS COURSE OFFERINGS BVS BLENDED LIMITED ENGLISH PROFICIENCY ASSESSMENT & ACCOUNTABILITY	300,476 487,426		(493)
	BVS BLENDED LIMITED ENGLISH PROFICIENCY ASSESSMENT & ACCOUNTABILITY	487,426		(8,637)
	LIMITED ENGLISH PROFICIENCY ASSESSMENT & ACCOUNTABILITY		197,290	103,186
	ASSESSMENT & ACCOUNTABILITY	700 404	457,149	30,277
		736,134	787,921	(51,787) 6,702
		241,934 53,994	235,232 55,000	
	MEDICAID REIMBURSEMENT	96,335	95,083	(1,006) 1,252
	INTERNATIONAL BACCALAUREATE	180,084	190,475	(10,391)
	EXTRACURRICULAR ACTIVITIES	169,711	165,046	4,665
	SELF-INSURANCE - (FUND 110)	1,900,000	2,500,000	(600,000)
	MAINTENANCE PECO/LCI	1,491,503	1,410,451	81,052
2018	BLOOD-BORNE PATHOGENS	250	250	-
2019	SCHOOL RESOURCE OFFICER PROGRAM	778,204	778,204	-
	HIGH SCHOOL REMEDIATION	91,680	91,680	-
	HIGH SCHOOL DRAMA PROGRAMS	10,000	15,000	(5,000)
		955,488	1,029,364	(73,876)
	HEALTHCARE CONTRACT	525,000	351,000	174,000
	SPECIAL OLYMPICS BAND INSTRUMENT REPAIR / UNIFORM	2,000	2,000	-
	SCHOOL AGE CHILD CARE-BAYBASE	18,400 2,027,647	18,400 2,051,710	- (24,063)
	INSTRUCTIONAL MATERIALS-TEXTBOOKS	1,565,240	1,615,317	(50,077)
	GULF COAST COLLEGE/STEM COORDINATOR	105,384	102,705	2,679
	ADVANCED PLACEMENT	856,334	659,815	196,519
	R.O.T.C.	801,630	697,325	104,305
2073	TEEN PARENTING	126,831	151,357	(24,526)
	DUAL ENROLLMENT	-	142,500	(142,500)
	AICE	324,379	425,428	(101,049)
	PLAYGROUND EQUPMENT	150,000	150,000	-
	CHOIR & BAND EQUIPMENT/REPAIR	250,000	250,000	-
	BAND EQUIPMENT	49,140	49,140	-
		151,578	355,250	(203,672)
	INSTRUCTIONAL MATERIALS-SCIENCE ESE DROPOUT PREVENTION	32,868	33,470	(602)
	INDUSTRY CERTIFICATION	20,423 517,721	18,484 361,950	1,939 155,771
	FLORIDA SCHOOL RECOGNITION PROGRAM	1,427,818	754,924	672,894
	INSTRUCTIONAL MATERIALS-LIBRARY MEDIA	120,248	122,452	(2,204)
	REGULAR DROPOUT PREVENTION	104,810	104,762	(2,204) 48
	INSTRUCTIONAL MATERIALS-DUAL ENROLL	94,893	118,200	(23,307)
	INSTRUCTIONAL MATERIALS-ESE APPS	40,254	40,418	(164)
	DISTRICT SAFETY OFFICERS	1,215,546	220,859	994,687
	SAFE SCHOOLS	124,800	182,100	(57,300)
	DISTRICT SAFETY & SECURITY MANAGER	467,799	414,234	53,565
	ADJUDICATED YOUTH-ALTERNATIVE	45,874	61,598	(15,724)
	FLORIDA TEACHERS LEAD PROGRAM	531,173	448,041	83,132
	STATE VPK (VOLUNTARY PRE-K)	1,968,295	1,946,682	21,613
	RESERVE APPROPRIATION	2,061,937	2,061,937	-
		24,000	17,500	6,500
		75,000	-	75,000
	RESERVE FOR FTE ADJUSTMENT		1,000,000	(1,000,000)
	RESERVE FOR MCKAY SCHOLARSHIPS	2,000,000	2,000,000	-
	RESERVE FOR HEALTH INSURANCE INCR RESERVE FOR FTE AUDIT ADJUSTMENTS	700,000	1,000,000	(300,000)
	RESERVE FOR FTE AUDIT ADJUSTMENTS CLASS SIZE REDUCTION PLAN	650,961 250,000	650,961 250,000	-
	CLASS SIZE REDUCTION PLAN RESERVE FOR PRORATION	250,000	250,000	- (650,000)
	WORKFORCE DEVELOPMENT	2,789,444	2,785,503	(850,000) 3,941
	P.R.O.M.I.S.E. BEHAVIOR PROGRAM	377,862	471,391	(93,529)
			,	(,)
	TOTAL DISTRICT (Without Charters)	\$ 193,248,114	\$ 191,607,997	\$ 1,640,117
				1

Final General Fund Report FY 2018/19 vs FY 2017/18

DD 1 #	CHARTER/CONTRACT SCHOOL	Total 2018/2019	Total 2017/2018	Inc / (Dec)
PRJ. #	PROJECTS	Operational Funds	Operational Funds	18/19 less 17/18
0005	CLASS SIZE REDUCTION - CHARTERS	\$ 5,333,889	\$ 4,801,702	\$ 532,187
0039	TRANSPORTATION - CHARTERS	297,470	259,000	38,470
0104	DIGITAL CLASSROOMS - CHARTERS	155,109	155,042	67
0107	MENTAL HEALTH ALLOCATION - CHARTERS	-	-	-
0199	STATE READING - CHARTERS	220,247	200,877	19,370
0205	CONTRACT SAI FUNDS	1,472,829	1,314,614	158,215
0701	BAY HAVEN CHARTER ACADEMY ELE	3,836,902	3,710,255	126,647
0711	BAY HAVEN CHARTER ACADEMY MID	2,108,286	2,227,316	(119,030
0712	RISING LEADERS CHARTER ACADEMY	902,811	668,825	233,986
0713	UNIVERSITY ACADEMY CHARTER SCHOOL	3,103,612	2,759,552	344,060
0731	NORTH BAY HAVEN MIDDLE	2,467,137	2,457,588	9,549
0741	NORTH BAY HAVEN CAREER ACADEMY	3,928,963	3,299,932	629,031
0751	NORTH BAY HAVEN ELEMENTARY	3,452,423	3,447,992	4,431
0771	PALM BAY PREPARATORY	1,720,519	1,304,281	416,238
0781	CHAUTAUQUA CHARTER SCHOOL	581,473	603,290	(21,817
0782	CENTRAL HIGH SCHOOL	897,049	659,903	237,146
0801	PALM BAY ELEMENTARY	1,822,370	1,399,749	422,621
0802	CHARTER LCI TRANSFER	-	1,418,643	(1,418,643
2011	PCMI CONTRACT	445,029	451,308	(6,279
2537	INSTRUC MATERIALS - CHARTER SCHOOLS	395,983	363,886	32,097
2704	SAFE SCHOOLS - CHARTER SCHOOLS	318,287	120,807	197,480
	TOTAL CHARTER/CONTRACT SCHOOL	33,460,388	31,624,562	1,835,826

Total New Dollar Appropriations (including district & charter)	226,708,502	223,232,559	3,475,943
Total Fund 110 Carryover	9,557,758	7,958,081	1,599,677
Total Fund 110 Encumbrance	579,566	1,253,183	(673,617)
Total Budgeted Appropriations (including carryover & encumbrances)	\$ 236,845,826	\$ 232,443,823	4,402,003
Projected New Operations Revenue as of 9/10/18	\$ 243,351,500	\$ 240,256,149	3,095,351
Total Rev Over / (Under) Appropriations	\$ 6,505,674	\$ 7,812,326	(1,306,652)



SAFE SCHOOL REPORT - FINAL BUDGET

		2018/19		2017/18	Dif	ference
NEW MONEY	\$	1,733,390	\$	734,558	\$	998,832
	per 2nd E	OOE FEFP Calculation	per 2nd D	OE FEFP Calculation		
NEW MONEY BUDGET						
SRO PROJECT	\$	778,204	\$	778,204	\$	-
BAY HAVEN ELE SAFE SCHOOLS		47,923		19,778	\$	28,145
BAY HAVEN MID SAFE SCHOOLS		28,829		12,717	\$	16,112
RISING LEADERS SAFE SCHOOLS		11,456		3,631	\$	7,825
UNIVERSITY ACADEMY SAFE SCHOOLS		40,008		14,830	\$	25,178
NORTH BAY HAVEN MIDDLE SAFE SCHOOLS		32,660		13,805	\$	18,855
NORTH BAY HAVEN CAREER ACADEMY SAFE SCHOOLS		53,700		19,115	\$	34,585
NORTH BAY HAVEN ELEMENTARY SAFE SCHOOLS		43,400		18,344	\$	25,056
PALM BAY PREPARATORY SAFE SCHOOLS		22,768		7,311	\$	15,457
CHAUTAUQUA SAFE SCHOOLS		2,841		1,240	\$	1,601
CENTRAL HIGH SCHOOL SAFE SCHOOLS		11,934		3,731	\$	8,203
PALM BAY ELEMENTARY SAFE SCHOOLS		22,768		6,305	\$	16,463
DISTRICT SAFETY OFFICERS		1,215,546		220,859	\$	994,687
SAFE SCHOOLS		124,800		182,100	\$	(57,300)
DISTRICT SAFETY MGR		467,799		414,234	\$	53,565
	\$	2,904,636	\$	1,716,204	\$	1,188,432
TOTAL REVENUE LESS APPROPRIATIONS	(\$	(1,171,246)	(\$	(981,646)	(\$	(189,600)

	PROJECT	2018-2019	2017-2018	2016-2017	2015-2016	2014-2015
	DESCRIPTION	Final Budget	Final Budget	Final Budget	Final Budget	Final Budget
0000	FUNC.5000 DISTRICT SALARIES	83,332,150	82,821,247	\$ 84,104,022	\$ 83,800,300	\$ 84,864,550
0000	FUNC.6000 DISTRICT SALARIES	6,020,388	5,809,532	5,749,322	5,671,126	5,441,829
0000	FUNC.7300 DISTRICT SALARIES	9,848,351	9,643,635	9,222,999	9,378,325	8,866,750
0000	0000 DISTRICT MISCELLANEOUS	81,000	81,000	81,000	552,000	1,019,612
0000	UTILITIES	8,323,161	8,314,145	8,374,853	8,276,704	8,043,199
0001	SCHOOL BUDGETS	9,340,846	9,339,476	9,156,607	9,077,713	8,758,705
0002	PERFORMANCE PAY	-	-	-	16,880	16,896
0004	TEACHER LEADERSHIP SUPPLEMENTS	202,882	196,206	199,145	202,333	192,862
0005	CONTRACT CLASS SIZE REDUCTION	5,333,889	4,801,702	4,356,714	4,023,787	3,891,596
0007	RETIREMENT INCENTIVE BONUS	268,041	269,716	368,350	338,922	400,818
0010	BOARD APPROVED ADD-ON UNITS	300,345	366,111	595,777	174,089	217,352
0011	DJJ SUPPLEMENTS	142,992	155,028	159,345	180,849	155,981
0012	LOW PERFORMING SCHOOLS	279,792	379,792	379,792	394,855	394,855
0014	ROSENWALD ALLOCATION UNITS	1,291,572	1,320,729	1,495,559	1,381,558	1,552,148
0015	IN SCHOOL SUSPENSION PARA'S	208,146	207,072	204,449	191,234	187,814
0016	CC WASHINGTON ALLOCATION UNITS	566,837	592,176	630,957	648,734	649,719
0019	DISTRICT COMMUNICATIONS	225,000	225,000	235,000	225,000	225,000
0020	PERFORMANCE PAY FOR LEARNING GAINS	530,000	300,000	175,000	174,780	174,780
0021	SCHOOL BUDGET SUPPLEMENTS	1,038,111	991,123	984,606	982,698	978,083
0022	GRADE CHAIR SUPPLEMENTS	271,360	259,143	258,255	269,731	257,917
0039	TRANSPORTATION - CHARTERS	297,470				
0040	TRANSPORTATION	8,207,889	8,582,534	8,605,917	8,845,047	8,357,262
0041	SCHOOL EXTRACURRICULAR TRAVEL	164,900	176,900	164,900	162,900	162,900
0060	MAINTENANCE	3,836,010	3,733,286	3,814,393	3,913,154	3,883,245
0800	STADIUM MANAGEMENT PROJECT	440,279	353,425	383,744	319,494	277,375
0100	SCHOOL BOARD	826,847	783,015	770,843	767,801	629,323
0101	DISTRICT UNEMPLOYMENT COMPENSATION	75,000	100,000	150,000	150,000	150,000
0104	DIGITAL CLASSROOMS - CHARTERS	155,109				
0105	DIGITAL CLASSROOMS	689,601	930,364	927,645	667,756	63,859
0106	MENTAL HEALTH ALLOCATION	707,635				
0107	MENTAL HEALTH ALLOCATION - CHARTERS	-				
0120	DISTRICT SUPERINTENDENT	272,893	262,984	256,779	247,251	280,117
0130	PROPERTY INVENTORY	150,227	145,944	142,697	138,926	138,465
0140	INTERNAL ACCOUNTS AUDITOR	125,326	121,080	117,830	115,261	112,363
0150	EXEC DIR OPERATIONAL SUPPORT SVCS	165,560	181,159	176,115	172,162	166,750
0151	COURIER OPERATIONS	100,195	118,411	103,126	101,547	100,332
0166	DEPUTY SUPERINTENDENT	194,717	205,750	195,950	191,025	186,357
0199	STATE READING - CHARTERS	220,247				
0200	ASST SUPT TCHING & LEARNING SVCS	222,018	219,346	231,180	261,287	203,273
0202	MKL ALLOCATION UNITS	2,273,927	2,176,796	2,013,651	1,964,830	1,922,076
0204	ESE SUMMER SCHOOL	325,000	325,000	325,000	325,000	325,000
0205	CONTRACT SAI FUNDS	1,472,829	1,314,614	1,211,013	1,094,600	1,047,301

	PROJECT	2018-2019	2017-2018	2016-2017	2015-2016	2014-2015
	DESCRIPTION	Final Budget				
0207	ACADEMIC FAIRS AND COMPETITION	80,000	80,000	40,000	60,000	20,000
0210	STATE READING ALLOCATION	959,803	1,190,637	1,190,898	1,188,677	1,015,414
0212	SUMMER SCHOOL GUIDANCE COUNSELOR SVCS	65,733	65,543	65,319	65,174	65,235
0214	SCHOOL BASED SUMMER SCHOOL	15,000	15,000	15,000	15,000	15,000
0215	SUMMER INITIATIVES TRAINING/PLANNING	40,450	40,450	40,450	40,450	66,950
0216	READING TRAINING	133,069	133,024	128,229	105,249	102,670
0217	MIDDLE SCHOOL INITIATIVES	80,000	80,000	80,000	90,000	185,000
0219	HOSPITAL/HOMEBOUND SERVICES	53,016				
0220	SPRINGFIELD REMEDIATION	62,000	71,000	71,000	90,461	214,936
0221	IMPLEMENTATION OF STATE INITIATIVES	94,000	94,000	94,000	94,000	334,634
0222	ASPIRE ACADEMIES	1,892,181	1,717,558	1,657,048	1,425,654	1,344,524
0223	MULTI-TIERED SYSTEM OF SUPPORT (MTSS)	472,234	450,727	459,655	542,970	447,238
0224	ASSESSMENT TOOLS & SUBSTITUTE EXPENSES	55,000	55,000	96,425	101,500	25,000
0226	PATTERSON REMEDIATION	32,000	40,000	25,000	43,295	201,522
0227	OAKLAND TERRACE REMEDIATION	45,000	55,000	43,000	54,150	231,038
0228	LUCILLE MOORE REMEDIATION	61,000	60,000	88,000	91,223	360,283
0229	CHERRY STREET REMEDIATION	-	45,000	45,000	-	
0230	INSTRUCTIONAL MEDIA RESOURCES	464,752	493,204	449,782	442,598	443,182
0233	SOUTHPORT REMEDIATION	-	-	45,000	-	-
0234	CEDAR GROVE REMEDIATION	58,000	65,000	85,000	-	-
0236	WALLER REMEDIATION	60,000				
0240	EXTRACURRICULAR OFFICE	49,368	47,868	46,802	46,307	57,431
0262	PUBLIC SCHOOL CHOICE PROJECT	98,783	93,752	82,383	81,160	71,480
0263	ESE THERAPISTS	1,505,045	1,477,766	1,365,664	1,331,439	1,222,054
0264	ESE EXTERNAL CONTRACT THERAPISTS	132,758	132,758	68,694	68,694	53,694
0266	FTE/ESE PARAPROFESSIONALS	4,000,000	3,898,191	3,862,853	3,770,236	3,607,779
0268	DIRECTORS K12 & ADULT INSTRUCTION	646,784	643,172	671,502	694,209	552,470
0269	DIRECTOR OF ESE	553,746	499,505	493,442	482,719	467,291
0270	DIRECTOR OF STUDENT SERVICES	1,424,413	1,338,519	1,181,308	1,193,523	1,334,634
0272	ETECHNOLOGY	491,105	479,266	465,781	455,979	478,640
0273	ELEMENTARY ESE ALLOCATION	650,000	652,113	650,000	650,000	-
0300	EXEC DIR - H/R & EMPLOYEE SUPPORT	601,123	565,947	651,419	649,973	571,036
0320	MIS -TECHNOLOGY & INFORMATION	2,532,978	2,386,869	2,393,316	2,528,887	2,160,876
0322	MIS - MAILROOM	35,316	35,316	35,316	37,175	29,240
0324	MIS - SITE BASED TECHNICIANS	625,754	678,002	647,336	648,372	572,615
0325	MIS - TECH REPLACEMENT	195,534	300,000	500,000	-	-
0326	MIS - MAINTENANCE	144,164	109,164	109,164	114,914	83,224
0352	SCHOOL & COMMUNITY RELATIONS	236,898	221,866	186,665	158,037	106,983
0400	BUSINESS OFFICE	209,182	203,594	209,847	205,865	200,481
0410	BAY DISTRICT WAREHOUSE	197,105	200,153	176,523	284,185	281,654
0420	PURCHASING OFFICE	390,978	357,260	382,050	297,708	286,445
0430	FINANCE OFFICE	429,722	418,286	421,532	411,688	400,932

	PROJECT	2018-2019	2017-2018	2016-2017	2015-2016	2014-2015
	DESCRIPTION	Final Budget	Final Budget	Final Budget	Final Budget	Final Budget
0440	PAYROLL OFFICE	358,934	349,441	334,738	318,629	321,040
0450	FACILITIES	705,788	728,245	563,933	489,302	470,515
0460	EXE DIR - BUSINESS & SUPPORT SRVS (CFO)	179,393	172,910	167,469	163,431	159,175
0400	NELSON BUILDING OPERATIONS	337,000	334,000	370,000	375,200	334,200
0476	R.L. YOUNG CENTER OPERATIONS	139,350	189,848	184,358	187,650	187,998
0701	BAY HAVEN CHARTER ACADEMY ELE	3,836,902	3,730,033	3,362,512	3,344,317	3,263,507
0701	BAY HAVEN CHARTER ACADEMY MID	2,108,286	2,240,033	2,353,640	2,379,111	2,305,041
0711	RISING LEADERS CHARTER ACADEMY	902,811	672,456	611,897	480,641	529,046
0712		3,103,612	2,774,382	2,413,866	1,673,401	1,364,234
0731		2,467,137	2,471,393	2,325,019	2,287,967	2,163,589
0741		3,928,963	3,319,047	3,361,539	2,924,367	2,593,621
0751	NORTH BAY HAVEN ELEMENTARY	3,452,423	3,466,336	3,394,046	3,399,361	3,175,459
0771	PALM BAY PREPARATORY	1,720,519	1,311,592	1,368,778	1,346,384	440,768
0781	CHAUTAUQUA CHARTER SCHOOL	581,473	604,530	468,056	524,808	514,225
0782	CENTRAL HIGH SCHOOL	897,049	663,634	544,820	126,877	-
0801	PALM BAY ELEMENTARY	1,822,370	1,406,054	-	-	-
0802	CHARTER LCI TRANSFER	-	1,418,643	-	-	-
0791	NEWPOINT CHARTER - MIDDLE	-	-	•	•	787,769
0792		114,567	115,060	123,323	281,100	219,318
0793		301,582	310,219	208,420	381,803	322,253
0794	BDS COURSE OFFERINGS	300,476	197,290	396,208	-	-
0795	BVS BLENDED	487,426	457,149	-	-	-
2006	LIMITED ENGLISH PROFICIENCY	736,134	787,921	552,148	487,908	128,411
2008	ASSESSMENT & ACCOUNTABILITY	241,934	235,232	227,698	232,270	375,542
2009	GULF COAST COLLEGE/WORKFORCE COOP	53,994	55,000	55,000	55,000	80,000
2010	MEDICAID REIMBURSEMENT	96,335	95,083	93,874	93,113	93,071
2011	PCMI CONTRACT	445,029	451,308	455,788	485,745	450,568
2013	INTERNATIONAL BACCALAUREATE	180,084	190,475	182,833	209,146	242,160
2015	EXTRACURRICULAR ACTIVITIES	169,711	165,046	162,734	153,977	154,054
2016	SELF-INSURANCE - (FUND 110)	1,900,000	2,500,000	2,500,000	2,000,000	1,825,000
2017	MAINTENANCE PECO/LCI	1,491,503	1,410,451	1,241,286	1,343,296	1,197,784
2018	BLOOD-BORNE PATHOGENS	250	250	250	250	250
2019	SCHOOL RESOURCE OFFICER PROG	778,204	778,204	742,240	727,232	699,548
2021	HIGH SCHOOL REMEDIATION	91,680	91,680	91,680	91,680	96,703
2023	HIGH SCHOOL DRAMA PROGRAMS	10,000	15,000	15,000	15,000	-
2025	INSERVICE EDUCATION	955,488	1,029,364	885,177	926,066	408,757
2026	BAY COUNTY HEALTH DEPT CONTRACT	525,000	351,000	351,000	350,000	56,000
2029	SPECIAL OLYMPICS	2,000	2,000	2,000	2,000	2,000
2030	TRANSITIONAL EQUALIZATION	-	-	-	77,564	101,342
2031		18,400	18,400	83,400	83,400	83,400
2032	SCHOOL AGE CHILD CARE-BAYBASE	2,027,647	2,051,710	1,970,971	1,836,829	1,608,096
2037	INSTRUC MATERIALS-TEXTBOOKS	1,565,240	1,979,203	1,911,799	2,005,862	1,980,276
2041 2070	GULF COAST COLLEGE/STEM COORDINATOR ADVANCED PLACEMENT	105,384 856 334	102,705 659,815	-	- 593,892	-
20/0		856,334	009,815	640,478	593,892	514,492

	PROJECT	2018-2019	2017-2018	2016-2017	2015-2016	2014-2015
	DESCRIPTION	Final Budget	Final Budget	Final Budget	Final Budget	Final Budget
2071	R.O.T.C.	801,630	697,325	719,943	661,158	663,737
2073	TEEN PARENTING	126,831	151,357	147,933	144,668	133,667
2074	DUAL ENROLLMENT	-	142,500	142,500	150,000	-
2113	AICE	324,379	425,428	506,374	524,712	453,913
2129	PLAYGROUND EQUPMENT	150,000	150,000	-	-	-
2130	CHOIR & BAND EQUIPMENT/REPAIR	250,000	250,000	-	-	-
2131	BAND EQUIPMENT	49,140	49,140	49,140	49,140	49,140
2133	SCHL IMPROVEMENT	151,578	355,250	120,000	137,237	137,237
2137	INSTRUC MATERIALS - SCIENCE	32,868	33,470	32,647	34,025	34,052
2173	ESE DROPOUT PREVENTION	20,423	18,484	20,190	20,489	36,360
2213	INDUSTRY CERTIFICATION	517,721	361,950	267,403	288,519	174,971
2225	FLA SCHOOL RECOGNITION PROGRAM	1,427,818	754,924	1,865,373	717,728	1,081,278
2237	INSTRUC MATERIALS - LIB MEDIA	120,248	122,452	119,439	124,483	124,580
2273	REGULAR DROPOUT PREVENTION	104,810	104,762	104,554	104,526	108,000
2337	INSTRUC MATERIALS - DUAL ENROLL	94,893	118,200	134,463	126,888	151,332
2437	INSTRUC MATERIALS - ESE APPS	40,254	40,418	38,800	38,346	37,457
2537	INSTRUC MATERIALS - CHARTER SCHOOLS	395,983				
2704	SAFE SCHOOLS - CHARTER SCHOOLS	318,287				
2705	DISTRICT SAFETY OFFICERS	1,215,546	220,859	13,400	13,400	12,200
2706	SAFE SCHOOLS	124,800	182,100	176,100	155,100	145,122
2707	DISTRICT SAFETY MANAGEMENT	467,799	414,234	396,267	397,222	281,718
2708	ADJUDICATED YOUTH-ALTERNATIVE	45,874	61,598	40,020	39,807	39,188
2855	FLORIDA TEACHERS LEAD PROGRAM	531,173	448,041	445,211	453,145	451,019
2928	STATE VPK (VOLUNTARY PRE-K)	1,968,295	1,946,682	1,991,032	2,040,643	2,018,271
3000	RESERVE APPROPRIATION	2,061,937	2,061,937	-	-	-
3002	THERAPY/DIAGNOSTIC CENTER JANITORIAL	24,000	17,500	17,500	17,500	17,500
3003	EXTERNAL AUDIT	75,000	-	75,000	75,000	-
3005	WELLNESS INITIATIVE	-	-	631,000	-	731,000
3070	RESERVE FOR FTE ADJUSTMENT	-	1,000,000	1,000,000	1,410,000	-
3074	RESERVE FOR MCKAY SCHOLARSHIPS	2,000,000	2,000,000	1,900,000	1,600,000	1,300,000
3076	RESERVE FOR HEALTH INSURANCE INCR	700,000	1,000,000	750,000	-	800,000
3078	RESERVE FOR FTE AUDIT ADJUSTMENTS	650,961	650,961	-	-	-
3079	CLASS SIZE REDUCTION PLAN	250,000	250,000	250,000	250,000	750,006
3081	RESERVE FOR PRORATION	100,000	750,000	750,000	750,000	· ·
3691	WORKFORCE DEVELOPMENT	2,789,444	2,785,503	2,872,440	3,089,451	3,151,116
3751	P.R.O.M.I.S.E. BEHAVIOR PROGRAM	377,862	471,391	212,135	-	-
	TOTAL	226,708,502	223,232,559	\$ 216,149,780	\$ 209,828,896	\$ 204,040,125

MILLAGE COMPARISON

2018-2019 vs. 2017-2018

	2018-2019	2017-2018	INCREASE (DECREASE)
REQUIRED LOCAL EFFORT MILLAGE	4.084	4.303	(0.219)
DISCRETIONARY MILLAGE	0.748	0.748	-
CRITICAL NEEDS (OPERATIONAL)	-	-	-
TOTAL GENERAL FUND MILLAGE	4.832	5.051	(0.219)
CAPITAL OUTLAY MILLAGE	1.290	1.290	_
TOTAL MILLAGE	6.122	6.341	(0.219)



SPECIAL REVENUE FUNDS FOOD SERVICE

REFER TO PAGES 4 AND 5 OF THE DISTRICT SUMMARY BUDGET

FOOD SERVICE-FUNCTION 7600: The Food Service Department consists of those activities concerned with providing food to pupils and staff in the school or school system. This function includes the preparation and serving of regular and incidental meals, breakfasts, lunches or snacks in connection with school activities and the delivery of food. It also includes providing a summer food service program to summer school and non-school sites and an after school snack program.

In August of 2012, Bay District Schools partnered with Chartwells School Dining Services to manage our district food service function. Nationwide, Chartwells currently manages over 550 public school districts and serves approximately 2.5 million students across the country. Chartwells provides Bay District Schools with an appealing and nutritionally sound child nutrition program that is safe and affordable to parents, students, faculty, and staff.

ESTIMATED REVENUES

- 1. **FEDERAL THROUGH STATE**: This budget anticipates receiving \$7,477,080 from the Federal Government for reimbursement on meals served to students. It is estimated that an average of 11,318 students will eat lunches each school day and 4,720 will eat breakfast. After School Snack Program will generate \$90,000 in revenue for fiscal year 2018-2019. We also estimate that we will receive \$700,000 in USDA donated foods (commodities).
- 2. **STATE SOURCES**: The estimated amount shown here is provided by the state as a food service supplement. It is the only projected revenue that is not estimated locally.
- 3. **LOCAL SOURCES**: The revenue shown is derived from the sale of meals and meal components at all schools to both students and adults and includes contracted meal sales during the summer.

APPROPRIATIONS

- 1. **SALARIES AND EMPLOYEE BENEFITS**: The appropriations shown are for the District Food Service Department.
- 2. **OTHER APPROPRIATIONS**: All appropriations are listed on the following page which shows a detailed record by object. Other purchased services is the largest appropriation and reflects the payment to Chartwells for managing the food service function.


Contact: Elizabeth Harless

Fund 410 Food Service FY 2018-2019

September 10, 2018

Object	Description	Current Year
	Salaries:	Appropriations
111	Administrators-Regular Pay	110,8
121	Teachers-Regular Pay	
131	Other Certified-Regular Pay	
151	Para-Profess-Regular Pay	
152	Para-Profess-Overtime Pay	122.4
161	Support Personnel-Reg Pay	133,4
162	Support Personnel-Overtime Pay	
163	Support Personnel-Supplement	
165	Support Personnel-Term Pay Sick	2.0
168	Support Personnel-Bonuses	3,8
181	Administrator, Non-Supervisory	
		A40.44
	Total Salaries:	248,1'
011		
Object	Description	Current Year
21.0	Employee Benefits:	Appropriations
210	Retirement	20,50
220	Social Security	18,9
230	Group Insurance	48,3
235	Unemployment Compensation	
240	Workers' Comp	11,5.
	Total Employee Benefits:	99,42
Obiest	Description	Comment Verse
Object	Description	Current Year
210	Purchased Services:	Appropriations
310	Professional & Technical	
320	Insurance & Bond Premiums	
330	Travel	5,00
330 331	Travel CL-3	
330 331 350	Travel CL-3 Repairs & Maintenance	5,00
330 331 350 369	Travel CL-3 Repairs & Maintenance Technology Related Rentals	5,00
330 331 350 369 370	Travel CL-3 Repairs & Maintenance Technology Related Rentals Communications	5,00 1,00 25,00
330 331 350 369 370 379	Travel CL-3 Repairs & Maintenance Technology Related Rentals Communications Telephone & Other Data Comm	5,00 1,00 25,00 1,80
330 331 350 369 370 379 380	Travel CL-3 Repairs & Maintenance Technology Related Rentals Communications Telephone & Other Data Comm Public Utility-Other	5,00 1,00 25,00 1,81 117,13
330 331 350 369 370 379	Travel CL-3 Repairs & Maintenance Technology Related Rentals Communications Telephone & Other Data Comm Public Utility-Other Other Purchased Services	5,00 1,00 25,00 1,80 117,12 6,970,80
330 331 350 369 370 379 380	Travel CL-3 Repairs & Maintenance Technology Related Rentals Communications Telephone & Other Data Comm Public Utility-Other	5,00 1,00 25,00 1,80 117,13 6,970,80
330 331 350 369 370 379 380 390	Travel CL-3 Repairs & Maintenance Technology Related Rentals Communications Telephone & Other Data Comm Public Utility-Other Other Purchased Services Total Purchased Services:	5,00 1,00 25,00 1,80 117,13 6,970,80 7,125,74
330 331 350 369 370 379 380	Travel CL-3 Repairs & Maintenance Technology Related Rentals Communications Telephone & Other Data Comm Public Utility-Other Other Purchased Services Total Purchased Services: Description	5,00 1,00 25,00 1,80 117,13 6,970,80
330 331 350 369 370 379 380 390 Object	Travel CL-3 Repairs & Maintenance Technology Related Rentals Communications Telephone & Other Data Comm Public Utility-Other Other Purchased Services Total Purchased Services: Description Energy Services:	5,00 1,00 25,00 1,80 117,13 6,970,80 7,125,74 Current Year Appropriations
330 331 350 369 370 379 380 390	Travel CL-3 Repairs & Maintenance Technology Related Rentals Communications Telephone & Other Data Comm Public Utility-Other Other Purchased Services Total Purchased Services: Description Energy Services: Natural Gas	5,00 5,00 1,00 25,00 1,80 117,12 6,970,80 7,125,74 Current Year Appropriations
330 331 350 369 370 379 380 390 Object	Travel CL-3 Repairs & Maintenance Technology Related Rentals Communications Telephone & Other Data Comm Public Utility-Other Other Purchased Services Total Purchased Services: Description Energy Services:	5,00 1,00 25,00 1,80 117,12 6,970,80 7,125,74 Current Year Appropriations 29,10
330 331 350 369 370 379 380 390 Object 410	Travel CL-3 Repairs & Maintenance Technology Related Rentals Communications Telephone & Other Data Comm Public Utility-Other Other Purchased Services Total Purchased Services: Description Energy Services: Natural Gas	5,00 1,00 25,00 1,80 117,12 6,970,80 7,125,74 Current Year Appropriations 29,10
330 331 350 369 370 379 380 390 Object 410 420	Travel CL-3 Repairs & Maintenance Technology Related Rentals Communications Telephone & Other Data Comm Public Utility-Other Other Purchased Services Total Purchased Services: Description Energy Services: Natural Gas Bottled Gas Electricity Heating Oil	5,00 1,00 25,00 1,80 117,13 6,970,80 7,125,74 Current Year Appropriations 29,10 419,34
330 331 350 369 370 379 380 390 Object 410 420 430	Travel CL-3 Repairs & Maintenance Technology Related Rentals Communications Telephone & Other Data Comm Public Utility-Other Other Purchased Services Total Purchased Services: Description Energy Services: Natural Gas Bottled Gas Electricity	5,00 1,00 25,00 1,80 117,13 6,970,80 7,125,74 Current Year Appropriations 29,10 419,34
330 331 350 369 370 379 380 390 Object 410 420 430 440	Travel CL-3 Repairs & Maintenance Technology Related Rentals Communications Telephone & Other Data Comm Public Utility-Other Other Purchased Services Total Purchased Services: Description Energy Services: Natural Gas Bottled Gas Electricity Heating Oil	5,00 1,00 25,00 1,80 117,13 6,970,80 7,125,74 Current Year Appropriations 29,10 419,34
330 331 350 369 370 379 380 390 Object 410 420 430 440 450	Travel CL-3 Repairs & Maintenance Technology Related Rentals Communications Telephone & Other Data Comm Public Utility-Other Other Purchased Services Total Purchased Services: Description Energy Services: Natural Gas Bottled Gas Electricity Heating Oil Gasoline	5,00 1,00 25,00 1,81 117,12 6,970,80 7,125,74 Current Year Appropriations 29,10 419,34
330 331 350 369 370 379 380 390 Object 410 420 430 440 450 460	Travel CL-3 Repairs & Maintenance Technology Related Rentals Communications Telephone & Other Data Comm Public Utility-Other Other Purchased Services Total Purchased Services: Description Energy Services: Natural Gas Bottled Gas Electricity Heating Oil Gasoline Diesel Fuel	5,00 1,00 25,00 1,81 117,12 6,970,80 7,125,74 Current Year Appropriations 29,10 419,34
330 331 350 369 370 379 380 390 Object 410 420 430 440 450 460	Travel CL-3 Repairs & Maintenance Technology Related Rentals Communications Telephone & Other Data Comm Public Utility-Other Other Purchased Services Total Purchased Services: Description Energy Services: Natural Gas Bottled Gas Electricity Heating Oil Gasoline Diesel Fuel	5,00 1,00 25,00 1,81 117,12 6,970,80 7,125,74 Current Year Appropriations 29,10 419,34
330 331 350 369 370 379 380 390 Object 410 420 430 440 450 460	Travel CL-3 Repairs & Maintenance Technology Related Rentals Communications Telephone & Other Data Comm Public Utility-Other Other Purchased Services Total Purchased Services: Description Energy Services: Natural Gas Bottled Gas Electricity Heating Oil Gasoline Diesel Fuel	

Object	Description	Current Year
	Materials & Supplies:	Appropriations
510	Supplies	58,875
519	Technology Related Supplies	1,000
530	Periodicals	
540	Oil & Grease	
550	Repair Parts	3,000
560	Tires & Tubes	1,000
570	Food	
580	Commodities	580,000
590	Other Materials & Supplies	500
	Total Materials & Supplies:	644,375
Object	Description	Current Year
	Capital Outlay:	Appropriations
610	Library Books	
621	Capitalized AV Materials	
622	Non-Capitalized AV Materials	
630	C/O Buildings & Fixed Equip	
641	Capitalized Furn/Fix/Equip	200,000
642	Non-Capitalized Furn/Fix/Equip	200,000
643	Capitalized Computer Hardware	6,000
644	Non-Cap Computer Hardware	5,000
651	Buses	
652	Motor Vehicle Not Buses	
670	Improve Other Than Bldgs	
691	Capitalized Computer Software	
692	Non-Cap Computer Software	24,500
	Total Capital Outlay:	435,500
Object	Description	Current Year
	Other Expenses:	Appropriations
710	Redemption of Principal	
720	Interest	
730	Dues & Fees	3,000
740	Judg Against School System	- ,
750	Other Personal Services	
771	Group Health Insurance Claims	
772	Auto Liability	
773	Auto Physical Damage	
774	General Liability	
776	Property	
777	Prescription Claims	
778	Worker's Compensation	
790	Miscellaneous Expense	300,000
, , , 0		500,000
	Total Other Expenses:	303,000
	Juner Empendedi	202,000
	Total Budget	9,307,665
	Total Encumbered	1,679,143
	Total Project Budget ===>	, ,
	10tal 110ject buuget ===>	10,986,808



SPECIAL REVENUE FUNDS FUNDS 420

REFER TO PAGES 6 AND 7 OF THE DISTRICT SUMMARY BUDGET


Special Revenue Funds are funds used to account for proceeds of specific revenue sources that are legally restricted to expenditure for specified purposes. Special Revenue Funds - Other includes federal categorical aid. Programs in this budget include Title I, Adult General Education, IDEA, vocational programs, the Drug Free program, and federally funded programs for individuals with disabilities.

ESTIMATED REVENUE:

1. **REVENUE SOURCE**: The amount shown for revenue is derived from prior year projects and carryover balances.

New projects are incorporated into the budget when notice is received from the Department of Education that a grant application is in substantially approvable form.

2. **BALANCE AT BEGINNING OF YEAR**: It will be noted that there is no fund balance (account #2800) in this budget as there is in all other funds. This particular fund is treated differently from others in that all cash on hand and all funds due on approved projects are re-budgeted as revenue rather than shown as fund balance.



DEBT SERVICE FUNDS

REFER TO PAGES 10 AND 11 OF THE DISTRICT SUMMARY BUDGET


This section of the budget is for bonded indebtedness of the School Board. It includes Certificates of Participation sold by the Board to finance construction of new schools and facilities and payment for debt associated with safety and technology.

REVENUE:

The revenue for debt service funds is used to pay interest, principal, and fees on Certificates of Participation and bonds and is a transfer of money from the Capital Projects Fund.

APPROPRIATIONS:

Appropriations are the dollars required to pay the principal, interest and fees for the Certificates of Participation, bonds and notes payable.



CAPITAL PROJECTS FUNDS

We are working to make our facilities safe, secure and technologically updated. Projects were established according to priorities previously approved by the School Board.

Capital projects funds are summarized in pages 12 and 13 of the District Summary Budget. These funds account for financial resources to be used for acquisition, construction, maintenance, remodeling and renovation of capital facilities.

ESTIMATED REVENUE

- 1. CO & DS DISTRIBUTED TO DISTRICTS (3321): The District participated in the State COBI; therefore, our amount has been reduced. These funds are provided for approved capital outlay and debt service projects shown in our most recent Educational Plant Survey and approved by DOE on our Project Priority List. These projects must be tied to student stations.
- 2. **DISTRICT LOCAL CAPITAL IMPROVEMENT TAX (3413):** These funds are authorized by Florida Statutes, and represent the 1.290 mill Capital Improvement Tax that the Superintendent is recommending to be levied. The revenue is computed as follows:

1.290 mills x \$17,551,314,193 x 96% = \$21,735,547

- 3. **INTEREST (3430):** This amount is projected and will be adjusted to actual in the fund balance at the end of the fiscal year.
- 4. **ONE-HALF CENT SALES TAX (3418):** The citizens of Bay County passed a ¹/₂ sales surtax on August 24, 2010 to finance education facilities needs. The sales tax can be used for new construction, removation, remodeling of existing schools and the related cost of design, construction and furnishing these areas. In addition, the sales tax provides for technology implementation, including hardware and software, for various sites within the District.

APPROPRIATIONS

The appropriations shown on Page 13 of the budget are explained in the following paragraphs:

BUILDINGS & FIXED EQUIPMENT (630):

The amount appropriated for this account represents funds for new construction projects.

FURNITURE, FIXTURES & EQUIPMENT (640):

The amount budgeted is for furniture/equipment for recently completed construction projects and for those under construction.

MOTOR VEHICLES (650):

This appropriation is to purchase school buses and maintenance vehicles.

IMPROVEMENTS OTHER THAN BUILDINGS (670):

This appropriation provides for the athletic improvements and paving/drainage projects.

REMODELING & RENOVATION (680):

This appropriation includes funds for projects under construction and proposed projects.

EXPLANATION OF CHART

This chart lists all of the Capital Outlay Projects under construction or planned for this fiscal year and shows the source of funds to support each project.

BOARD PRIORITIES 2018-19

Bay High School: STEM Building Construction (Half-Cent Sales Tax Funds) Bay High Fine Arts Center: Design (Half-Cent Sales Tax Funds) Buses: Purchase of twelve new school buses (LCI Funds) Haney: Renovations to Pipefitting & Auto Mechanics Labs (State Funds) Lynn Haven Elementary School: Remodeling of Building 5 (Half-Cent Sales Tax Funds) New Elementary Beach School: Road Construction (LCI Funds) Roofing: Repairs & Maintenance to various schools (LCI Funds) Rutherford High School: Equipment for Shipbuilding Program (State Funds) Safety & Security Projects & Equipment (Revenue Anticipation Note) Shelter Retrofit Projects at Tommy Smith Elementary and Everitt Middle School (Grant)

RECURRING PROGRAMS AND TRANSFERS

- 1. TECHNOLOGY: This Board previously requested this project annually to support instructional technology at the schools.
- 2. SMALL MAINTENANCE SAFETY PROJECTS: This includes several small projects that require engineering and/or contracting such as inspections, fire alarms, site improvements, HVAC upgrades, flooring, lighting, painting, accessibility, hazardous materials and athletic

facilities. This appropriation also provides for the correction of deficiencies identified in the casualty sanitation, fire safety, and facility assessment inspection reports for all District facilities and for funds playground, band, and choir equipment.

TRANSFERS TO DEBT SERVICE FUND: Funds for the payment of principal and interest for the C.O.P. projects and associated charges and for the Revenue Anticipation Note.

TRANSFERS TO GENERAL FUND: For detail of transfers to General Fund, please see the General Fund Introduction, page 1.

SUMMARY:

Project cost estimates include total project requirements, i.e. Architectural/Engineering fees, inspections, technology, demolition, site improvements, covered walks, testing, etc. The unappropriated funds (Fund Balance 6/30/18) will be used to fund contingencies, to finance School Board approved projects and/or rolled over into the 2018-2019 budget.

FINAL 2018-19 CAPITAL OUTLAY PROJECTS WORKSHEET - 1.29 CO Millage


		340	340	340	340	360	370	370	370	370	370	390	390	390	390
		PECO	Rutherford	Haney	Haney							Shelter			Revenue
		MAINT.	Shipbuilding	Pipefitting	Auto		2014-15	2015-16	2016-17	2017-18	2018-19	Retrofit			Anticipation
	PROJECT	2017-18			Mechanics	CO & DS	LCI	LCI	LCI	LCI	LCI	Grant	Other	1/2 CENT	Safety/Security
	TOTAL	5313	5376	5377	5378	5050	5436	5437	5438	5439	5441	3866	5040	5066	5093
Fund Balances	23,254,387					573,124	330,773	26,672	437,564	6,455,132		121,800	68,485	10,373,936	4,866,901
Revenue	44,196,172	515,139	250,000	500,000	500,000	218,006	-	-			21,735,547	477,480		20,000,000	
Interest	7,825					7,825									
Total Available	67,458,384	515,139	250,000	500,000	500,000	798,955	330,773	26,672	437,564	6,455,132	21,735,547	599,280	68,485	30,373,936	4,866,901
Encumbrances	13,577,033	-	-	-	-	531,272	235,512	26,672	437,564	4,183,814	-	-	68,485	6,913,532	1,180,182
PROJECTS										,,.					, , .
Bay High Fine Arts Center	500.000													500.000	
Bay High STEM Building	9.328.598					267.683								9.060.915	
Haney State Projects	1.000.000			500.000	500.000									-,,	
Lynn Haven Cafeteria & Bldg 5	3,250,000			,	,									3.250.000	
New Elementary School	1.400.000										1.400.000			0,200,000	
Roofing	1,500,000									1.000.000	500,000				
Rutherford Shipbuilding	250,000		250.000							.,	,				
Safety & Security School Projects	3.686.719														3.686.719
Shelter Retrofit Projects	599,280											599,280			
Technology Support*	4,750,000													4,750,000	
RECURRING PROJECTS & TRANS	SFERS														
Buses	1,300,000										1,300,000				
Safety & Security (Jones)	320,000										320,000				
Technology-MIS	1,750,000										1,000,000			750,000	
Small Maintenance Projects	2,013,176						95,261			933,771	984,144				
Preventive Maintenance**	5,133,569										5,133,569				
Subtotal	50,358,375														
Transfers to Debt Svc Fund															
COPs	7,567,774										7,567,774				
Safety/Security Loan	1,080,500										1,080,500			5 4 40 400	
SMART Transfers to General Fund	5,149,489													5,149,489	
	257.298									7.298	050.000				
Extracurricular (Band/Choir) Maintenance Dept	257,298	515.139								330,249	250,000 653.861				
Playgrounds	1,499,249	515,139								330,Z49	150.000				
MIS Dept***	200.000										200.000				
Transfers to Self Insurance	200,000										200,000				
Property Insurance (SB1276)	1.195.699										1.195.699				
TOTAL APPROPRIATIONS	67,458,384	515,139	250,000	500,000	500,000	798,955	330,773	26,672	437,564	6,455,132	21,735,547	599,280	68,485	30,373,936	4,866,901
UNAPPROPRIATED	-	-	-	-	-	-	-	-	-	-	-	-	-	-	-
67 458 384	67 458 384														

67,458,384 67,458,384

*Software Renewals, SMART Repairs & Replacements, Addition of SMART for any new core classrooms, Misc. Technology

**Site Improvement, HVAC Upgrades, Flooring, Lighting, Painting, Accessiibility, Hazardous Materials, Athletic Facilities (Building Envelope & Safety & Security listed as separate line item)

***SMART Bulbs & Toner Replacments



ENTERPRISE FUNDS BEACON LEARNING CENTER

REFER TO PAGE 16 OF THE DISTRICT SUMMARY BUDGET

Beacon Learning Center, also known as Beacon Educator, is a self-supporting, internetbased enterprise offering professional development and educational resources based on contemporary research. Beacon began in 1997 and has built resources for educators which include:

- · Online and hybrid professional development programs, courses and modules
- · Curriculum products
- · Specialized consultation services

Since 2003, over 57,000 educators have completed Beacon professional development courses. Programs include Reading, ESOL, Gifted Endorsements, Professional Development Certification and other professional growth options. Beacon has delivered over 4,500,000 hours of online professional development coursework for educators in 23 (twenty-three) states and 6 counties. Beacon continues to develop new resources to help educators increase student achievement.

Beacon has contracted with more than 77 school districts and educational institutions to support their investment in professional growth for teachers, administrators, and support staff. Additionally, a growing number of individuals purchase online professional development courses for recertification purposes.

ENTERPRISE FUND: (3481): Beacon Educator's generates its revenue of \$1,700,000 from Professional Development services. As of July 1, 2018 there is an estimated Fund Balance of \$2,681,426.


Contact: Cathy Starling

Fund 910 Project 2076 Beacon Learning Center FY 2018-2019

September 10, 2018

Object	ınd	
Object	Description	Current Year
	Salaries:	Appropriations
111	Administrators-Regular Pay	154,204
113	Administrators - Supplements	4,148
115	Administrators - Term Pay Sick	
121	Teachers-Regular Pay	26,000
131	Other Certified-Regular Pay	2,000
133	Supplement-Other Certified	
161	Other Support Personnel	22,543
181	Administrator, Non-Supervisory	817,146
183	Salaried Support Pers Supplement	,
	Total Salaries:	1,026,041
		1,020,011
Object	Description	Current Year
Object	Employee Benefits:	Appropriations
210	Retirement	94,558
210	Social Security	78,503
-		,
230	Group Insurance	91,042
235	Unemployment Compensation	15 401
240	Workers' Comp	15,401
	Total Employee Benefits:	279,504
		-
Object	Description	Current Year
	Purchased Services:	Appropriations
310	Professional & Technical	250,000
320	Insurance & Bond Premiums	
330	Travel	21,000
331	Travel CL-3	36
359	Tech Related Repairs & Maintenance	100
360	Technology Related Rentals	12,500
369	Communications	15,000
379	Telephone & Other Data Svcs	5,000
390	Other Purchased Services	-,
	Other Furchased Services	
		-
	Total Purchased Services	303.636
	Total Purchased Services:	303,636
Object	Description	Current Year
Object	Description Energy Services:	
Object 410	Description Energy Services: Natural Gas	Current Year
Object 410 420	Description Energy Services: Natural Gas Bottled Gas	Current Year
Object 410 420 430	Description Energy Services: Natural Gas Bottled Gas Electricity	Current Year
Object 410 420 430 440	Description Energy Services: Natural Gas Bottled Gas Electricity Heating Oil	Current Year
Object 410 420 430 440 450	Description Energy Services: Natural Gas Bottled Gas Electricity Heating Oil Gasoline	Current Year
Object 410 420 430 440	Description Energy Services: Natural Gas Bottled Gas Electricity Heating Oil Gasoline Diesel Fuel	Current Year
Object 410 420 430 440 450	Description Energy Services: Natural Gas Bottled Gas Electricity Heating Oil Gasoline	Current Year
Object 410 420 430 440 450 460	Description Energy Services: Natural Gas Bottled Gas Electricity Heating Oil Gasoline Diesel Fuel	Current Year
Object 410 420 430 440 450 460	Description Energy Services: Natural Gas Bottled Gas Electricity Heating Oil Gasoline Diesel Fuel	Current Year
Object 410 420 430 440 450 460	Description Energy Services: Natural Gas Bottled Gas Electricity Heating Oil Gasoline Diesel Fuel	
Object 410 420 430 440 450 460	Description Energy Services: Natural Gas Bottled Gas Electricity Heating Oil Gasoline Diesel Fuel Other Energy Services	Current Year

Object	Description	Current Year
Object	Materials & Supplies:	Appropriations
510	Supplies	18,000
510	Technology Related Supplies	5,000
530	Periodicals	2,000
540	Oil & Grease	
550	Repair Parts	
560	Tires & Tubes	
570	Food	
580	Commodities	
590	Other Materials & Supplies	
250	outer muterials et Supplies	
	Total Materials & Supplies:	23,000
		,
	_	
Object	Description	Current Year
	Capital Outlay:	Appropriations
610	Library Books	
621	Capitalized AV Materials	
622	Non-Capitalized AV Materials	
630	C/O Buildings & Fixed Equip	
641	Capitalized Furn/Fix/Equip	1,400
642	Non-Capitalized Furn/Fix/Equip	1,500
643	Capitalized Computer Hardware	5,000
644	Non-Cap Computer Hardware	1,000
651	C/O Remodeling & Renovation	-
670	Improve Other Than Bldgs	
680	Improve Other Than Bldgs	
691	Capitalized Computer Software	3,000
692	Non-Cap Computer Software	1,500
	Total Capital Outlay:	13,400
	Total Cupital Cutay	10,000
Object	Description	Current Year
	Other Expenses:	Appropriations
710	Redemption of Principal	
720	Interest	
730	Dues & Fees	23,000
740	Judg Against School System	, , , , , , , , , , , , , , , , , , ,
750	Other Personal Services	1
774	General Liability	
776	Property	1
777	Prescription Claims	1
778	Worker's Compensation	1
790	Miscellaneous Expense	45,000
	· · ·	
	Total Other Expenses:	68,000
	÷	
	Total Budget	1,713,581
	Total Encumbered	837
	Total Project Budget ===>	1,714,418
		, , ,



INTERNAL SERVICE FUNDS SELF INSURANCE GENERAL LIABILITY/WORKERS' COMPENSATION GROUP HEALTH

<u>REFER TO PAGE 17 OF THE DISTRICT SUMMARY BUDGET</u>

Internal Service Funds are used to account for our self-insurance program funds related to worker's compensation and group health. Generally Accepted Accounting Principles (GAAP) and Government Accounting Standards Board (GASB) statements dictate the accounting procedures for self insurance funds of governmental agencies. We as a governmental agency are required to follow these standards and principles.

REVENUE:


CHARGES FOR SERVICES (3481): This is the estimated amount to be collect from various funds for General Liability/Workers Compensation Insurance. As estimated unpaid claims accumulate over the years, it is necessary to monitor and reserve accordingly. At June 30, 2018, the Reserve for Estimated Unpaid Claims account contained \$15,124,814.

PREMIUM REVENUE (3484): This is the estimated amount of revenue to be collected for health insurance premiums for individuals covered under the District's health insurance program.

Fund 710 Project 2016 Internal Service FY 2018-2019

Object	Description	Current Year	Objec
	Salaries:	Appropriations	ž
111	Administrators-Regular Pay	74,173	510
113	Administrators-Supplements	-	519
115	Administrators-Term/Sick Pay	-	530
133	Other Certified-Regular Pay	-	540
151	Para-Profess-Regular Pay	-	550
152	Para-Profess-Overtime Pay	-	560
161	Support Personnel-Reg Pay	173,428	570
162	Support Personnel-Overtime Pay	-	580
163	Support Personnel-Supplement	-	590
165	Support Personnel-Term/Sick Pay	13,463	
166	Worker's Comp Light Duty	41,854	
171	Board Members Regular Pay		
181	Administrator, Non-Supervisory	53,784	
101	Auministrator, Non-Supervisory	55,704	
	Total Salaries:	356,702	Obje
	Total Salarits.	550,702	Objec
Object	Description	Current Year	610
Object	Description		
210	Employee Benefits:	Appropriations	621 622
	Retirement	32,855	
220	Social Security	27,293	630
230	Group Insurance	64,866	641
235	Unemployment Compensation	-	642
240	Workers' Comp	5,356	643
			644
	Total Employee Benefits:	130,370	648
			649
Object	Description	Current Year	670
	Purchased Services:	Appropriations	691
310	Professional & Technical	260,000	692
320	Insurance & Bond Premiums	1,800,000	
330	Travel	10,000	
331	Travel CL-3	400	
350	Repairs & Maintenance	300	Obje
360	Rentals	300	
369	Technology Related Rentals	300	710
370	Communications	300	720
379	Telephone & Other Data Comm Sv	1,800	730
390	Other Purchased Services	100,000	740
	Total Purchased Services:	2,173,400	750
			770
Object	Description	Current Year	772
0	Energy Services:	Appropriations	773
410	Natural Gas	-	774
420	Bottled Gas	<u>+</u>	775
430	Electricity		776
440	Heating Oil		778
450	Gasoline		778
460	Diesel Fuel	· ·	190
		_	
	Other Energy Services	· ·	
490			
	Total Energy Services:		

Object	Description	Current Year
	Materials & Supplies:	Appropriations
510	Supplies	6,500
519	Technology Related Supplies	3,000
530	Periodicals	300
540	Oil & Grease	-
550	Repair Parts	-
560	Tires & Tubes	-
570	Food	-
580	Commodities	-
590	Other Materials & Supplies	-
	Total Materials & Supplies:	9,800
Object	Description	Current Year
	Capital Outlay:	Appropriations
610	Library Books	-
621	Capitalized AV Materials	-
622	Non-Capitalized AV Materials	300
630	C/O Buildings & Fixed Equip	-
641	Capitalized Furn/Fix/Equip	1,000
642	Non-Capitalized Furn/Fix/Equip	1,000
643	Capitalized Computer Hardware	2,000
644	Non-Cap Computer Hardware	1,000
648	Tech Rel Cap FF&E	500
649	Tech Rel Non Cap FF&E	500
670	Improve Other Than Bldgs	-
691	Capitalized Computer Software	1,000
692	Non-Cap Computer Software	1,000
	Total Capital Outlay:	8,300
Object	Description	Current Year
	Other Expenses:	Appropriations
710	Redemption of Principal	-
720	Interest	-
730	Dues & Fees	8,000
740	Judg Against School System	-
750	Other Personal Services	14,000
770	Claims Expense	100
772	Auto Liability	100,000
773	Auto Physical Damage	50,000
774	General Liability	350,000
775	Errors & Omission Claim Exp	150,000
776	Property	200,000
778	Worker's Compensation	3,200,000
790	Miscellaneous Expense	10,000
	Total Other Expenses:	4,082,100
	· ·	
	Total Budget	6,760,672
	Total Encumbered	-
	Total Project Budget ===>	6,760,672
		5,755,572



SCHOOL NAMEADDRESSZIPPHONEPRINCIPALIJ.R. ARNOLD HIGH SCHOOL550 Alf Coleman Road32407767-3700Keith BlandBAY HIGH SCHOOL1200 Harrison Avenue32401767-4600Billy MayA. CRAWFORD MOSLEY HIGH SCHOOL501 Mosley Drive32441767-4600Billy MayROSENWALD HIGH SCHOOL1000 School Avenue32401767-4580Chandra TysonRUTHERFORD HIGH SCHOOL608 School Avenue32401767-4590Coy PilsonEVERITT MIDDLE SCHOOL608 School Avenue32401767-4596Britt SmithMOWAT MIDDLE SCHOOL600 W. 11th Street32401767-4596Britt SmithMOWAT MIDDLE SCHOOL504 Merritt Brown Way32444767-4695Britt SmithSURFSIDE MIDDLE SCHOOL300 Nautilus Street32407767-1190Clint WhitfieldCLAWAY ELEMENTARY SCHOOL2826 E. 15th Street32405767-4550Sheila WoojnowskiDEER POINT ELEMENTARY SCHOOL2807 E. Bladwin Road32405767-4685Rhonda WoodwardULCILL MOORE ELEMENTARY SCHOOL12900 Hutchinson Blvd.32407767-1518Blona WoodwardULCILL MOORE ELEMENTARY SCHOOL12507 E. Bladwin Road32405767-4685Rhonda WoodwardULCILL MOORE ELEMENTARY SCHOOL12500 Hutchinson Blvd.32407767-1518Blythe CarpenterNORTHSIDE ELEMENTARY SCHOOL100 Michigan Avenue32401767-4550Cheila WoojnowskiiOSCAR PATTERSON BLEMENTARY SCHOOL1025 Redwood Avenue32401<								
BAY HIGH SCHOOL1200 Harrison Avenue32401767-4600Billy MayA. CRAWFORD MOSLEY HIGH SCHOOL501 Mosley Drive32444767-4400Brian BullockRUTHERFORD HIGH SCHOOL924 Bay Avenue32401767-4500Condra TysonRUTHERFORD HIGH SCHOOL1000 School Avenue32401767-4500Condra TysonJINKS MIDDLE SCHOOL608 School Avenue32401767-4695Britt SmithJINKS MIDDLE SCHOOL600 W. 11th Street32401767-4695Britt SmithMOWAT MIDDLE SCHOOL5044 Merritt Brown Way32404767-3976Charlotte MarshallMOWAT MIDDLE SCHOOL300 Nautilus Street32401767-1100Clint WhitfieldJUNS SIDE MIDDLE SCHOOL300 Nautilus Street32401767-1100Clint WhitfieldCALLAWAY ELEMENTARY SCHOOL7115 Highway 2232404767-1241Tim KeifferCEDAR GROVE ELEMENTARY SCHOOL2826 E. 15N Street32402767-4685Rhonda WoodwardHUTCHINSON BEACH ELEMENTARY SCHOOL12900 Hutchinson Blvd.32407767-1452Rebecca ReederHILAND PARK ELEMENTARY SCHOOL12900 Hutchinson Blvd.32407767-1458Rhonda WoodwardUCILLE MOOR ELEMENTARY SCHOOL12900 Hutchinson Blvd.32407767-1458Rhonda WoodwardHUTCHINSON BEACH ELEMENTARY SCHOOL12900 Mitchinga Avenue32401767-1454John CannonMERNIAM CHERRY ST ELEMENTARY SCHOOL1010 Nrthside Drive32401767-4556Bryan LongOKLAND TERRACE ELEMENTARY SCHOOL102	PAGE	PRINCIPAL	PHONE	ZIP	ADDRESS	SCHOOL NAME		
BAY HIGH SCHOOL1200 Harrison Avenue32401767-4600Billy MayA. CRAWFORD MOSLEY HIGH SCHOOL501 Mosley Drive32444767-4400Brian BullockRUTHERFORD HIGH SCHOOL924 Bay Avenue32401767-4500Condra TysonRUTHERFORD HIGH SCHOOL1000 School Avenue32401767-4500Condra TysonJINKS MIDDLE SCHOOL608 School Avenue32401767-4695Britt SmithJINKS MIDDLE SCHOOL600 W. 11th Street32401767-4695Britt SmithMOWAT MIDDLE SCHOOL5044 Merritt Brown Way32404767-3976Charlotte MarshallMOWAT MIDDLE SCHOOL300 Nautilus Street32401767-1100Clint WhitfieldJUNS SIDE MIDDLE SCHOOL300 Nautilus Street32401767-1100Clint WhitfieldCALLAWAY ELEMENTARY SCHOOL7115 Highway 2232404767-1241Tim KeifferCEDAR GROVE ELEMENTARY SCHOOL2826 E. 15N Street32402767-4685Rhonda WoodwardHUTCHINSON BEACH ELEMENTARY SCHOOL12900 Hutchinson Blvd.32407767-1452Rebecca ReederHILAND PARK ELEMENTARY SCHOOL12900 Hutchinson Blvd.32407767-1458Rhonda WoodwardUCILLE MOOR ELEMENTARY SCHOOL12900 Hutchinson Blvd.32407767-1458Rhonda WoodwardHUTCHINSON BEACH ELEMENTARY SCHOOL12900 Mitchinga Avenue32401767-1454John CannonMERNIAM CHERRY ST ELEMENTARY SCHOOL1010 Nrthside Drive32401767-4556Bryan LongOKLAND TERRACE ELEMENTARY SCHOOL102	1	Koith Bland	767,2700	22407	EEO Alf Coloman Poad			
A. CRAWFORD MOSLEY HIGH SCHOOL ROSENWALD HIGH SCHOOL501 Mosley Drive 924 Bay Avenue 1000 School Avenue32444 32401767-4400 767-4580 767-4580 Coy PilsonBrian Bullock Chandra Tyson Coy PilsonEVERITT MIDDLE SCHOOL IJINKS MIDDLE SCHOOL608 School Avenue32401767-3776 767-4595Phillip Mullins Britt SmithMERRITT BROWN MIDDLE SCHOOL SURFSIDE MIDDLE SCHOOL608 School Avenue 600 W. 11th Street32401767-3776 767-4695Phillip Mullins Britt SmithMOWAT MIDDLE SCHOOL SURFSIDE MIDDLE SCHOOL5044 Merritt Brown Way 300 Nautilus Street32444 32413767-3976 767-180Charlotte Marshall Ed Sheffield, Jr. Dr. Sue HarrellBREAKFAST POINT ACADEMY CALLAWAY ELEMENTARY SCHOOL HILAND PARK ELEMENTARY SCHOOL601 N. Richard Jackson Blvd. 2826 E. 15th Street32405 32404 32404767-1190 767-1190Clint Whitfield Tim Keiffer Sheila Wojnowski Rebecca Reeder Rebecca ReederHILAND PARK ELEMENTARY SCHOOL HUTCHINSON BEACH ELEMENTARY SCHOOL LUCILLE MOORE ELEMENTARY SCHOOL2507 E. Baldwin Road 2200 Mutchinson Blvd. 3240532444 767-1428767-1428 Rehonda Woodward Rebecca ReederUYNN HAVEN ELEMENTARY SCHOOL LUCILLE MOORE ELEMENTARY SCHOOL OAKLAND TERRACE ELEMENTARY SCHOOL OAKLAN	2							
ROSENWALD HIGH SCHOOL924 Bay Avenue32401767-4580Chandra Tyson Coy PilsonRUTHERFORD HIGH SCHOOL608 School Avenue32401767-4500Coy PilsonEVERITT MIDDLE SCHOOL608 School Avenue32401767-4500Phillip MullinsJINKS MIDDLE SCHOOL600 W. 11th Street32404767-4695Britt SmithMERRITT BROWN MIDDLE SCHOOL5044 Merritt Brown Way32444767-4695Britt SmithMOWAT MIDDLE SCHOOL1903 Highway 39032444767-4040Ed Sheffield, Jr.SURFSIDE MIDDLE SCHOOL300 Nautilus Street32407767-1190Clint WhitfieldCALLAWAY ELEMENTARY SCHOOL7115 Highway 2232404767-1241Tim KeifferCEDAR GROVE ELEMENTARY SCHOOL2826 E. 15th Street32405767-4685Rhonda WoodwardDEER POINT ELEMENTARY SCHOOL2507 E. Baldwin Road32407767-5195Glenda NouskhajianHUAND PARK ELEMENTARY SCHOOL12900 Hutchinson Blvd.32407767-1428Keri WeatherlyUVTHINSON BEACH ELEMENTARY SCHOOL12900 Hutchinson Blvd.32407767-1428Keri WeatherlyUVTHINSON BEACH ELEMENTARY SCHOOL12001 Northside Drive32401767-1480Blythe CarpenterNORTHSIDE ELEMENTARY SCHOOL2001 Worthside Drive32401767-4555Brian LongOAKLAND TERRACE ELEMENTARY SCHOOL2010 Worthside Drive32401767-4565Bryan LongOSCAR PATTERSON ELEMENTARY SCHOOL1025 Redwood Avenue32401767-4575Chris CoanPARKER ELEM								
RUTHERFORD HIGH SCHOOL1000 School Avenue32401767-4500Coy PilsonEVERITT MIDDLE SCHOOL608 School Avenue32401767-3776Phillip MullinsJINKS MIDDLE SCHOOL600 W. 11th Street32401767-4695Britt SmithMERRITT BROWN MIDDLE SCHOOL5044 Merritt Brown Way32404767-3776Charlotte MarshallMOWAT MIDDLE SCHOOL5044 Merritt Brown Way32444767-400Ed Sheffield, Jr.SURFSIDE MIDDLE SCHOOL300 Nautius Street32413767-5180Dr. Sue HarrellBREAKFAST POINT ACADEMY601 N. Richard Jackson Blvd.32407767-1190Clint WhitfieldCALLAWAY ELEMENTARY SCHOOL7115 Highway 2232404767-4562Rebecca ReederHILAND PARK ELEMENTARY SCHOOL2507 E. Baldwin Road32405767-4685Rhonda WoodwardHUTCHINSON BEACH ELEMENTARY SCHOOL1900 Michigan Avenue32405767-1428Keri WeatherlyLUCILLE MOORE ELEMENTARY SCHOOL301 W 9th Street32401767-1428Keri WeatherlyLUCILLE MOORE ELEMENTARY SCHOOL2001 Northside Drive32405767-1428Keri WeatherlyOAKLAND TERRACE ELEMENTARY SCHOOL2010 W 12th Street32401767-4575Glenda NouskhajianNORTHSIDE ELEMENTARY SCHOOL2010 W 12th Street32401767-4575Amy HarveyOAKLAND TERRACE ELEMENTARY SCHOOL2010 Northside Drive32405767-1506Amy HarveyOAKLAND TERRACE ELEMENTARY SCHOOL1025 Redwood Avenue32401767-4575Crystal McNeal	6							
EVERITT MIDDLE SCHOOL608 School Avenue32401767-3776Phillip MullinsJINKS MIDDLE SCHOOL600 W. 11th Street32401767-4695Britt SmithMERRITT BROWN MIDDLE SCHOOL5044 Merritt Brown Way32404767-3976Charlotte MarshallMOWAT MIDDLE SCHOOL1903 Highway 39032444767-4040Ed Sheffield, Jr.SURFSIDE MIDDLE SCHOOL300 Nautilus Street32413767-1190Clint WhitfieldCALLAWAY ELEMENTARY SCHOOL7115 Highway 2232404767-1241Tim KeifferCEDAR GROVE ELEMENTARY SCHOOL2826 E. 15th Street32405767-4682Rebecca ReederHILAND PARK ELEMENTARY SCHOOL2507 E. Baldwin Road32407767-5195Glenda NouskhajianLUCILLE MOORE ELEMENTARY SCHOOL1900 Michigan Avenue32405767-4685Rhonda WoodwardHUTCHINSON BEACH ELEMENTARY SCHOOL1900 Michigan Avenue32405767-1428Keri WeatheriyLUCILLE MOORE ELEMENTARY SCHOOL301 W 9th Street32401767-1454John CannonMERRIAM CHERRY ST ELEMENTARY SCHOOL2001 Northside Drive32405767-1458Blythe CarpenterNORTHSIDE ELEMENTARY SCHOOL2010 W 12th Street32401767-4655Bryan LongOSCAR PATTERSON ELEMENTARY SCHOOL2010 Northside Drive32404767-4575Crystal McNealOKLAND TERRACE ELEMENTARY SCHOOL1025 Redwood Avenue32401767-4575Crystal McNealOKALAND TERRACE ELEMENTARY SCHOOL1025 Redwood Avenue32404767-4575Crystal McNeal <td>8</td> <td></td> <td></td> <td></td> <td>· ·</td> <td></td>	8				· ·			
JINKS MIDDLE SCHOOL600 W. 11th Street32401767-4695Britt SmithMERRITT BROWN MIDDLE SCHOOL5044 Merritt Brown Way32404767-3976Charlotte MarshallMOWAT MIDDLE SCHOOL1903 Highway 39032444767-4040Ed Sheffield, Jr.SURFSIDE MIDDLE SCHOOL300 Nautilus Street32413767-5180Dr. Sue HarrellBREAKFAST POINT ACADEMY601 N. Richard Jackson Blvd.32407767-1190Clint WhitfieldCALLAWAY ELEMENTARY SCHOOL7115 Highway 2232404767-4550Sheila WojnowskiDEER POINT ELEMENTARY SCHOOL2826 E. 15th Street32405767-4550Sheila WojnowskiDEER POINT ELEMENTARY SCHOOL2507 E. Baldwin Road32407767-5195Glenda NouskhajianHILAND PARK ELEMENTARY SCHOOL12900 Hutchinson Blvd.32407767-1428Keri WeatherlyLUCILLE MOORE ELEMENTARY SCHOOL1900 Michigan Avenue32405767-1428Keri WeatherlyLVNN HAVEN ELEMENTARY SCHOOL2010 Northside Drive32401767-4655Bryah LongNORTHSIDE ELEMENTARY SCHOOL2010 Northside Drive32401767-4655Bryah LongOAKLAND TERRACE ELEMENTARY SCHOOL1025 Redwood Avenue32401767-4575Crystal McNealPARKER ELEMENTARY SCHOOL1025 Redwood Avenue32404767-4575Crystal McNealPARKER SLEMENTARY SCHOOL1025 Redwood Avenue32401767-4575Bryah LongOSCAR PATTERSON ELEMENTARY SCHOOL1025 Redwood Avenue32401767-4575Crystal McNeal	Ů	COV P IISON	/0/-4500	52401	1000 School Avenue	KOMENI OKD MAN SCHOOL		
MERRITT BROWN MIDDLE SCHOOL MOWAT MIDDLE SCHOOL5044 Merritt Brown Way 1903 Highway 390 300 Nautilus Street32404767-3976 767-4040Charlotte Marshall Ed Sheffield, Jr. Dr. Sue HarrellBREAKFAST POINT ACADEMY CALLAWAY ELEMENTARY SCHOOL601 N. Richard Jackson Blvd. 7115 Highway 2232404767-1190 767-1190Clint Whitfield Tim KeifferCEDAR GROVE ELEMENTARY SCHOOL DEER POINT ELEMENTARY SCHOOL2826 E. 15th Street 2826 E. 15th Street32405 32404767-4520 767-1241Sheila Wojnowski Tim KeifferDEER POINT ELEMENTARY SCHOOL HILAND PARK ELEMENTARY SCHOOL2507 E. Baldwin Road 12900 Hutchinson Blvd.32407 32407767-5195 767-4685Glenda Nouskhajian HUTCHINSON BEACH ELEMENTARY SCHOOL 12900 Hutchinson Blvd.32407 32407767-5195 767-4586Glenda Nouskhajian HUTCHINSON BEACH ELEMENTARY SCHOOL 12900 Hutchinson Blvd.32401 32407 767-5195767-1428 Glenda Nouskhajian HUTCHINSON BEACH ELEMENTARY SCHOOL 12900 Michigan Avenue 32405 32444767-1428 767-1428Keri Weatherly Hond Awodward HUTCHINSON BEACH ELEMENTARY SCHOOL 1125 Cherry Street 2001 Northside Drive 32405 32401 767-4565Blythe Carpenter Amy HarveyNORTHSIDE ELEMENTARY SCHOOL OAKLAND TERRACE ELEMENTARY SCHOOL PARKER ELEMENTARY SCHOOL2010 W12th Street 1025 Redwood Avenue 32401 32401 767-4555Bryan Long 767-4556PARKER ELEMENTARY SCHOOL PARKER ELEMENTARY SCHOOL7400 Patronis Drive 1335 Bridge Street32404 32404 767-4575767-4576 767-4576PARKER ELEMENTARY SCHOOL PARKER ELEMENTARY SCHOOL1835 Bridge Street 32409 <td>10</td> <td>Phillip Mullins</td> <td>767-3776</td> <td>32401</td> <td>608 School Avenue</td> <td>EVERITT MIDDLE SCHOOL</td>	10	Phillip Mullins	767-3776	32401	608 School Avenue	EVERITT MIDDLE SCHOOL		
MOWAT MIDDLE SCHOOL SURFSIDE MIDDLE SCHOOL1903 Highway 390 300 Nautilus Street32444 32413767-4040 767-5180Ed Sheffield, Jr. Dr. Sue HarrellBREAKFAST POINT ACADEMY CALLAWAY ELEMENTARY SCHOOL601 N. Richard Jackson Blvd. 7115 Highway 2232404 32404767-1190 767-1190Clint Whitfield Tim KeifferCEDAR GROVE ELEMENTARY SCHOOL2826 E. 15th Street 2826 E. 15th Street32405 32404767-4550Sheila Wojnowski RodeDEER POINT ELEMENTARY HILAND PARK ELEMENTARY SCHOOL2507 E. Baldwin Road 12900 Hutchinson Blvd.32405 32405767-4685 767-4685Rhonda Woodward Rohonda WoodwardHUTCHINSON BEACH ELEMENTARY SCHOOL12900 Hutchinson Blvd. 1900 Michigan Avenue32405 32405767-1428 767-1428Keri WeatherlyLYNN HAVEN ELEMENTARY SCHOOL1000 Michigan Avenue 301 W 9th Street32401 32401 767-1454767-1454 John CannonJohn CannonMERIAM CHERY ST ELEMENTARY SCHOOL1125 Cherry Street 2001 Northside Drive32401 32405 767-1456767-4565 Bryan LongOAKLAND TERRACE ELEMENTARY SCHOOL1002 Steedwood Avenue 32401 32401 767-4675767-4575 Crystal McNealOAKLAND TERRACE ELEMENTARY SCHOOL1025 Redwood Avenue 32401 32401 767-4675767-4575 Crystal McNealPATRONIS ELEMENTARY SCHOOL1025 Redwood Avenue 32401 767-4575767-4575 Crystal McNealPATRONIS ELEMENTARY SCHOOL1025 Redwood Avenue 32404 767-4575767-4575 Crystal McNealPATRONIS ELEMENTARY SCHOOL1025 Redwood Avenue 32404 767-4575767	11	Britt Smith	767-4695	32401	600 W. 11th Street	JINKS MIDDLE SCHOOL		
SURFSIDE MIDDLE SCHOOL300 Nautilus Street32413767-5180Dr. Sue HarrellBREAKFAST POINT ACADEMY601 N. Richard Jackson Blvd.32407767-1190Clint WhitfieldCALLAWAY ELEMENTARY SCHOOL7115 Highway 2232404767-1241Tim KeifferCEDAR GROVE ELEMENTARY SCHOOL2826 E. 15th Street32405767-4550Sheila WojnowskiDEER POINT ELEMENTARY4800 Highway 232132404767-5462Rebecca ReederHILAND PARK ELEMENTARY SCHOOL2507 E. Baldwin Road32405767-4685Rhonda WoodwardHUTCHINSON BEACH ELEMENTARY SCHOOL12900 Hutchinson Blvd.32407767-5195Glenda NouskhajianLUCILLE MOORE ELEMENTARY SCHOOL1900 Michigan Avenue32405767-1428Keri WeatherlyLYNN HAVEN ELEMENTARY SCHOOL301 W 9th Street32401767-1480Blythe CarpenterNORTHSIDE ELEMENTARY SCHOOL2010 Northside Drive32405767-1480Blythe CarpenterNORTHSIDE ELEMENTARY SCHOOL2010 W 12th Street32401767-4575Grystal McNealOAKLAND TERRACE ELEMENTARY SCHOOL1025 Redwood Avenue32401767-4575Grystal McNealOSCAR PATTERSON ELEMENTARY SCHOOL1025 Redwood Avenue32401767-4570Chris CoanPARKER ELEMENTARY SCHOOL1025 Redwood Avenue32401767-4575Ellie SpiveyOXLAND TERRACE ELEMENTARY SCHOOL1025 Redwood Avenue32401767-45750Chris CoanPARKER ELEMENTARY SCHOOL1025 Redwood Avenue32401767-45750Chris Coan </td <td>12</td> <td>Charlotte Marshall</td> <td>767-3976</td> <td>32404</td> <td>5044 Merritt Brown Way</td> <td>MERRITT BROWN MIDDLE SCHOOL</td>	12	Charlotte Marshall	767-3976	32404	5044 Merritt Brown Way	MERRITT BROWN MIDDLE SCHOOL		
BREAKFAST POINT ACADEMY601 N. Richard Jackson Blvd.32407767-1190Clint WhitfieldCALLAWAY ELEMENTARY SCHOOL7115 Highway 2232404767-1241Tim KeifferCEDAR GROVE ELEMENTARY SCHOOL2826 E. 15th Street32405767-4550Sheila WojnowskiDEER POINT ELEMENTARY4800 Highway 232132404767-5462Rebecca ReederHILAND PARK ELEMENTARY SCHOOL2507 E. Baldwin Road32405767-4685Rhonda WoodwardHUTCHINSON BEACH ELEMENTARY SCHOOL12900 Hutchinson Blvd.32407767-1428Keri WeatherlyLUCILLE MOORE ELEMENTARY SCHOOL1900 Michigan Avenue32405767-1454John CannonMERRIAM CHERRY ST ELEMENTARY SCHOOL1125 Cherry Street32401767-1506Amy HarveyOAKLAND TERRACE ELEMENTARY SCHOOL2010 W 12th Street32401767-4655Bryan LongOSCAR PATTERSON ELEMENTARY SCHOOL1025 Redwood Avenue32401767-4556Bryan LongOSCAR PATTERSON ELEMENTARY SCHOOL1025 Redwood Avenue32404767-4575Crystal McNealPARKER ELEMENTARY SCHOOL1025 Redwood Avenue32404767-4575Chris CoanPARKER ELEMENTARY SCHOOL640 S Highway 22A32404767-5075Ellie SpiveySOUTHPORT ELEMENTARY SCHOOL1835 Bridge Street32409767-1636Holly BuchananSPRINGFIELD ELEMENTARY SCHOOL520 School Avenue32401767-4575Iea FairclothSPRINGFIELD ELEMENTARY SCHOOL5044 Tommy Smith Drive32404767-1688Debra Spradley	13	Ed Sheffield, Jr.	767-4040	32444	1903 Highway 390	MOWAT MIDDLE SCHOOL		
CALLAWAY ELEMENTARY SCHOOL7115 Highway 2232404767-1241Tim KeifferCEDAR GROVE ELEMENTARY SCHOOL2826 E. 15th Street32405767-4550Sheila WojnowskiDEER POINT ELEMENTARY4800 Highway 232132404767-5462Rebecca ReederHILAND PARK ELEMENTARY SCHOOL2507 E. Baldwin Road32405767-4685Rhonda WoodwardHUTCHINSON BEACH ELEMENTARY SCHOOL12900 Hutchinson Blvd.32407767-5195Glenda NouskhajianLUCILLE MOORE ELEMENTARY SCHOOL1900 Michigan Avenue32405767-1428Keri WeatherlyLYNN HAVEN ELEMENTARY SCHOOL301 W 9th Street32401767-1454John CannonMERRIAM CHERRY ST ELEMENTARY SCHOOL1125 Cherry Street32401767-1506Amy HarveyOAKLAND TERRACE ELEMENTARY SCHOOL2010 Northside Drive32401767-4675Grystal McNealOSCAR PATTERSON ELEMENTARY SCHOOL1025 Redwood Avenue32401767-4675Crystal McNealPARKER ELEMENTARY SCHOOL1025 Redwood Avenue32404767-4570Chris CoanPARKER ELEMENTARY SCHOOL640 S Highway 22A32408767-5075Ellie SpiveySOUTHPORT ELEMENTARY SCHOOL1835 Bridge Street32409767-1636Holly BuchananSPRINGFIELD ELEMENTARY SCHOOL5004 Tommy Smith Drive32404767-4575Ilea FairclothTOMMY SMITH ELEMENTARY SCHOOL5044 Tommy Smith Drive32404767-1688Debra Spradley	14	Dr. Sue Harrell	767-5180	32413	300 Nautilus Street	SURFSIDE MIDDLE SCHOOL		
CALLAWAY ELEMENTARY SCHOOL7115 Highway 2232404767-1241Tim KeifferCEDAR GROVE ELEMENTARY SCHOOL2826 E. 15th Street32405767-4550Sheila WojnowskiDEER POINT ELEMENTARY4800 Highway 232132404767-5462Rebecca ReederHILAND PARK ELEMENTARY SCHOOL2507 E. Baldwin Road32405767-4685Rhonda WoodwardHUTCHINSON BEACH ELEMENTARY SCHOOL12900 Hutchinson Blvd.32407767-5195Glenda NouskhajianLUCILLE MOORE ELEMENTARY SCHOOL1900 Michigan Avenue32405767-1428Keri WeatherlyLYNN HAVEN ELEMENTARY SCHOOL301 W 9th Street32401767-1454John CannonMERRIAM CHERRY ST ELEMENTARY SCHOOL1125 Cherry Street32401767-1506Amy HarveyOAKLAND TERRACE ELEMENTARY SCHOOL2010 Northside Drive32401767-4675Grystal McNealOSCAR PATTERSON ELEMENTARY SCHOOL1025 Redwood Avenue32401767-4675Crystal McNealPARKER ELEMENTARY SCHOOL1025 Redwood Avenue32404767-4570Chris CoanPATRONIS ELEMENTARY SCHOOL640 S Highway 22A32404767-4570Chris CoanPATRONIS ELEMENTARY SCHOOL1835 Bridge Street32409767-1636Holly BuchananSPRINGFIELD ELEMENTARY SCHOOL504 Tommy Smith Drive32404767-4575Iliea FairclothTOMMY SMITH ELEMENTARY SCHOOL5044 Tommy Smith Drive32404767-1688Debra Spradley								
CEDAR GROVE ELEMENTARY SCHOOL2826 E. 15th Street32405767-4550Sheila WojnowskiDEER POINT ELEMENTARY4800 Highway 232132404767-5462Rebecca ReederHILAND PARK ELEMENTARY SCHOOL2507 E. Baldwin Road32405767-4685Rhonda WoodwardHUTCHINSON BEACH ELEMENTARY SCHOOL12900 Hutchinson Blvd.32407767-5195Glenda NouskhajianLUCILLE MOORE ELEMENTARY SCHOOL1900 Michigan Avenue32405767-1428Keri WeatherlyLYNN HAVEN ELEMENTARY SCHOOL301 W 9th Street32401767-1454John CannonMERRIAM CHERRY ST ELEMENTARY SCHOOL1125 Cherry Street32401767-1480Blythe CarpenterNORTHSIDE ELEMENTARY SCHOOL2010 Northside Drive32401767-4555Bryan LongOAKLAND TERRACE ELEMENTARY SCHOOL1025 Redwood Avenue32401767-4575Crystal McNealPARKER ELEMENTARY SCHOOL640 S Highway 22A32404767-5075Ellie SpiveySOUTHPORT ELEMENTARY SCHOOL1835 Bridge Street32409767-1636Holly BuchananSPRINGFIELD ELEMENTARY SCHOOL5044 Tommy Smith Drive32404767-1688Debra Spradley	16							
DEER POINT ELEMENTARY4800 Highway 232132404767-5462Rebecca ReederHILAND PARK ELEMENTARY SCHOOL2507 E. Baldwin Road32405767-4685Rhonda WoodwardHUTCHINSON BEACH ELEMENTARY SCHOOL12900 Hutchinson Blvd.32407767-5195Glenda NouskhajianLUCILLE MOORE ELEMENTARY SCHOOL1900 Michigan Avenue32404767-1428Keri WeatherlyLYNN HAVEN ELEMENTARY SCHOOL301 W 9th Street32401767-1454John CannonMERRIAM CHERRY ST ELEMENTARY SCHOOL1125 Cherry Street32401767-1450Blythe CarpenterNORTHSIDE ELEMENTARY SCHOOL2001 Northside Drive32401767-4565Bryan LongOAKLAND TERRACE ELEMENTARY SCHOOL1025 Redwood Avenue32401767-4575Crystal McNealPARKER ELEMENTARY SCHOOL640 S Highway 22A32404767-4570Chris CoanPATRONIS ELEMENTARY SCHOOL7400 Patronis Drive32408767-5075Ellie SpiveySOUTHPORT ELEMENTARY SCHOOL1835 Bridge Street32409767-1636Holly BuchananSPRINGFIELD ELEMENTARY SCHOOL520 School Avenue32401767-4575Ilea FairclothTOMMY SMITH ELEMENTARY SCHOOL5044 Tommy Smith Drive32404767-1688Debra Spradley	17							
HILAND PARK ELEMENTARY SCHOOL2507 E. Baldwin Road32405767-4685Rhonda WoodwardHUTCHINSON BEACH ELEMENTARY SCHOOL12900 Hutchinson Blvd.32407767-5195Glenda NouskhajianLUCILLE MOORE ELEMENTARY SCHOOL1900 Michigan Avenue32405767-1428Keri WeatherlyLYNN HAVEN ELEMENTARY SCHOOL301 W 9th Street32401767-1454John CannonMERRIAM CHERRY ST ELEMENTARY SCHOOL1125 Cherry Street32401767-1456Blythe CarpenterNORTHSIDE ELEMENTARY SCHOOL2001 Northside Drive32405767-1506Amy HarveyOAKLAND TERRACE ELEMENTARY SCHOOL2010 W 12th Street32401767-4675Bryan LongOSCAR PATTERSON ELEMENTARY SCHOOL1025 Redwood Avenue32404767-4575Crystal McNealPARKER ELEMENTARY SCHOOL640 S Highway 22A32408767-5075Ellie SpiveySOUTHPORT ELEMENTARY SCHOOL1835 Bridge Street32409767-1636Holly BuchananSPRINGFIELD ELEMENTARY SCHOOL520 School Avenue32401767-4575Ilea FairclothTOMMY SMITH ELEMENTARY SCHOOL5044 Tommy Smith Drive32404767-1688Debra Spradley	18							
HUTCHINSON BEACH ELEMENTARY SCHOOL12900 Hutchinson Blvd.32407767-5195Glenda NouskhajianLUCILLE MOORE ELEMENTARY SCHOOL1900 Michigan Avenue32405767-1428Keri WeatherlyLYNN HAVEN ELEMENTARY SCHOOL301 W 9th Street32404767-1454John CannonMERRIAM CHERRY ST ELEMENTARY SCHOOL1125 Cherry Street32405767-1480Blythe CarpenterNORTHSIDE ELEMENTARY SCHOOL2001 Northside Drive32401767-4565Bryan LongOAKLAND TERRACE ELEMENTARY SCHOOL2010 W 12th Street32401767-4675Crystal McNealOSCAR PATTERSON ELEMENTARY SCHOOL1025 Redwood Avenue32404767-4575Crystal McNealPARKER ELEMENTARY SCHOOL640 S Highway 22A32408767-5075Ellie SpiveySOUTHPORT ELEMENTARY SCHOOL1835 Bridge Street32409767-1636Holly BuchananSPRINGFIELD ELEMENTARY SCHOOL520 School Avenue32401767-4575Ilea FairclothTOMMY SMITH ELEMENTARY SCHOOL5044 Tommy Smith Drive32404767-1688Debra Spradley	19				- · ·			
LUCILLE MOORE ELEMENTARY SCHOOL1900 Michigan Avenue32405767-1428Keri WeatherlyLYNN HAVEN ELEMENTARY SCHOOL301 W 9th Street32444767-1454John CannonMERRIAM CHERRY ST ELEMENTARY SCHOOL1125 Cherry Street32401767-1480Blythe CarpenterNORTHSIDE ELEMENTARY SCHOOL2001 Northside Drive32405767-1506Amy HarveyOAKLAND TERRACE ELEMENTARY SCHOOL2010 W 12th Street32401767-4565Bryan LongOSCAR PATTERSON ELEMENTARY SCHOOL1025 Redwood Avenue32401767-4575Crystal McNealPARKER ELEMENTARY SCHOOL640 S Highway 22A32404767-4570Chris CoanPATRONIS ELEMENTARY SCHOOL7400 Patronis Drive32409767-1636Holly BuchananSOUTHPORT ELEMENTARY SCHOOL1835 Bridge Street32409767-1636Holly BuchananSPRINGFIELD ELEMENTARY SCHOOL5044 Tommy Smith Drive32404767-4575Ilea Faircloth	20							
LYNN HAVEN ELEMENTARY SCHOOL301 W 9th Street32444767-1454John CannonMERRIAM CHERRY ST ELEMENTARY SCHOOL1125 Cherry Street32401767-1480Blythe CarpenterNORTHSIDE ELEMENTARY SCHOOL2001 Northside Drive32405767-1506Amy HarveyOAKLAND TERRACE ELEMENTARY SCHOOL2010 W 12th Street32401767-4565Bryan LongOSCAR PATTERSON ELEMENTARY SCHOOL1025 Redwood Avenue32401767-4575Crystal McNealPARKER ELEMENTARY SCHOOL640 S Highway 22A32404767-4570Chris CoanPATRONIS ELEMENTARY SCHOOL7400 Patronis Drive32409767-1636Holly BuchananSOUTHPORT ELEMENTARY SCHOOL1835 Bridge Street32401767-4575Ilea FairclothSPRINGFIELD ELEMENTARY SCHOOL5044 Tommy Smith Drive32404767-1688Debra Spradley	21							
MERRIAM CHERRY ST ELEMENTARY SCHOOL1125 Cherry Street32401767-1480Blythe CarpenterNORTHSIDE ELEMENTARY SCHOOL2001 Northside Drive32405767-1506Amy HarveyOAKLAND TERRACE ELEMENTARY SCHOOL2010 W 12th Street32401767-4565Bryan LongOSCAR PATTERSON ELEMENTARY SCHOOL1025 Redwood Avenue32401767-4675Crystal McNealPARKER ELEMENTARY SCHOOL640 S Highway 22A32404767-4570Chris CoanPATRONIS ELEMENTARY SCHOOL7400 Patronis Drive32408767-5075Ellie SpiveySOUTHPORT ELEMENTARY SCHOOL1835 Bridge Street32409767-1636Holly BuchananSPRINGFIELD ELEMENTARY SCHOOL504 Tommy Smith Drive32404767-4575Ilea Faircloth	22				· · ·			
NORTHSIDE ELEMENTARY SCHOOL2001 Northside Drive32405767-1506Amy HarveyOAKLAND TERRACE ELEMENTARY SCHOOL2010 W 12th Street32401767-4565Bryan LongOSCAR PATTERSON ELEMENTARY SCHOOL1025 Redwood Avenue32401767-4675Crystal McNealPARKER ELEMENTARY SCHOOL640 S Highway 22A32404767-4570Chris CoanPATRONIS ELEMENTARY SCHOOL7400 Patronis Drive32408767-5075Ellie SpiveySOUTHPORT ELEMENTARY SCHOOL1835 Bridge Street32409767-1636Holly BuchananSPRINGFIELD ELEMENTARY SCHOOL520 School Avenue32404767-4575Ilea FairclothTOMMY SMITH ELEMENTARY SCHOOL5044 Tommy Smith Drive32404767-1688Debra Spradley	23							
OAKLAND TERRACE ELEMENTARY SCHOOL2010 W 12th Street32401767-4565Bryan LongOSCAR PATTERSON ELEMENTARY SCHOOL1025 Redwood Avenue32401767-4675Crystal McNealPARKER ELEMENTARY SCHOOL640 S Highway 22A32404767-4570Chris CoanPATRONIS ELEMENTARY SCHOOL7400 Patronis Drive32408767-5075Ellie SpiveySOUTHPORT ELEMENTARY SCHOOL1835 Bridge Street32409767-1636Holly BuchananSPRINGFIELD ELEMENTARY SCHOOL520 School Avenue32401767-4575Ilea FairclothTOMMY SMITH ELEMENTARY SCHOOL5044 Tommy Smith Drive32404767-1688Debra Spradley	24							
OSCAR PATTERSON ELEMENTARY SCHOOL1025 Redwood Avenue32401767-4675Crystal McNealPARKER ELEMENTARY SCHOOL640 S Highway 22A32404767-4570Chris CoanPATRONIS ELEMENTARY SCHOOL7400 Patronis Drive32408767-5075Ellie SpiveySOUTHPORT ELEMENTARY SCHOOL1835 Bridge Street32409767-1636Holly BuchananSPRINGFIELD ELEMENTARY SCHOOL520 School Avenue32401767-4575Ilea FairclothTOMMY SMITH ELEMENTARY SCHOOL5044 Tommy Smith Drive32404767-1688Debra Spradley	25							
PARKER ELEMENTARY SCHOOL640 S Highway 22A32404767-4570Chris CoanPATRONIS ELEMENTARY SCHOOL7400 Patronis Drive32408767-5075Ellie SpiveySOUTHPORT ELEMENTARY SCHOOL1835 Bridge Street32409767-1636Holly BuchananSPRINGFIELD ELEMENTARY SCHOOL520 School Avenue32401767-4575Ilea FairclothTOMMY SMITH ELEMENTARY SCHOOL5044 Tommy Smith Drive32404767-1688Debra Spradley	26							
PATRONIS ELEMENTARY SCHOOL7400 Patronis Drive32408767-5075Ellie SpiveySOUTHPORT ELEMENTARY SCHOOL1835 Bridge Street32409767-1636Holly BuchananSPRINGFIELD ELEMENTARY SCHOOL520 School Avenue32401767-4575Ilea FairclothTOMMY SMITH ELEMENTARY SCHOOL5044 Tommy Smith Drive32404767-1688Debra Spradley	27							
SOUTHPORT ELEMENTARY SCHOOL1835 Bridge Street32409767-1636Holly BuchananSPRINGFIELD ELEMENTARY SCHOOL520 School Avenue32401767-4575Ilea FairclothTOMMY SMITH ELEMENTARY SCHOOL5044 Tommy Smith Drive32404767-1688Debra Spradley	28							
SPRINGFIELD ELEMENTARY SCHOOL 520 School Avenue 32401 767-4575 Ilea Faircloth TOMMY SMITH ELEMENTARY SCHOOL 5044 Tommy Smith Drive 32404 767-1688 Debra Spradley	29							
TOMMY SMITH ELEMENTARY SCHOOL 5044 Tommy Smith Drive 32404 767-1688 Debra Spradley	30							
	31							
	33 34				· ·			
WALLER ELEMENTARY SCHOOL 11332 Highway 388 32466 767-4341 Gina McNally	35							
WALLER ELEMENTARY SCHOOL 11352 righway 388 32406 767-4541 Gina Wichary WEST BAY ELEMENTARY 14813 School Drive 32413 234-5135 Deniece Moss	36							
	~							
DEANE BOZEMAN SCHOOL 13410 Highway 77 32409 767-1300 Josh Balkom	37	Josh Balkom	767-1300	32409	13410 Highway 77	DEANE BOZEMAN SCHOOL		
C.C. WASHINGTON ACADEMY 924 Bay Avenue 32401 767-5576 Todd Harless	40	Todd Harless	767-5576	32401	924 Bay Avenue	C.C. WASHINGTON ACADEMY		
MARGARET K. LEWIS SCHOOL IN MILLVILLE 203 N. East Avenue 32401 767-1792 Lori Hast	41	Lori Hast	767-1792	32401	203 N. East Avenue	MARGARET K. LEWIS SCHOOL IN MILLVILLE		
ST ANDREW SCHOOL 3001 W. 15th Street 32401 767-4595 Janie Branstetter	42	Janie Branstetter	767-4595	32401	3001 W. 15th Street	ST ANDREW SCHOOL		
NEW HORIZONS LEARNING CENTER 3200 Minnesota Avenue 32405 767-1110 Gordon Pongratz	44	Gordon Pongratz	767-1110	32405	3200 Minnesota Avenue	NEW HORIZONS LEARNING CENTER		

J. R. ARNOLD HIGH SCHOOL (0551)

Arnold High School is committed to increased student achievement, staff development, and to provide a clean, orderly, and safe environment. We will continue to strive for academic excellence, build upon past success to ensure that students at Arnold High School receive high quality, innovative and engaging learning opportunities in varying content areas to prepare them for success in academic and career endeavors. The 2018-2019 proposed budget reflects this vision. It is the mission of the Arnold High School staff to provide all possible fiscal support to the classroom and the development of the school improvement plan.

BAY HIGH SCHOOL (0061)

Bay High School, located at 1200 Harrison Avenue in downtown Panama City, was established in 1924, and is among the oldest continuously accredited public high schools in our state. Bay High School's instructional staff is comprised of 82 outstanding faculty members. Fifty-five percent of our faculty has earned advanced degrees and many are currently or have previously taught at the community college, and/or university level. Bay High School graduates have distinguished themselves in science, medicine, law, business, politics, education, religion, athletics, and many other endeavors.

Bay High students have graduated from virtually every major college and/or university in our country. Bay High student athletes have established a strong rich tradition of success and excellence, having won a state championship and a state runner up title in football, 4 State Championships in Cheerleading, and many conference, district and regional championships in other sports.

Bay High School, in partnership with the University of Cambridge, Cambridge, England, is the home of the first Advanced International Certificate of Education (AICE) program in the United States. AICE is an international pre-university program featuring courses written specifically as preparation for honors programs at universities. Academically able students follow a flexible, broad-based three year curriculum in the sophomore, junior, and senior years with a Pre-AICE program for freshmen. Jinks Middle School, Bay High's feeder school, is now also part of the AICE family. Teachers are trained and certified by the University of Cambridge. The AICE Diploma, a graduation option, is awarded on the basis of examination scores and automatically gualifies students for the Bright Futures Academic Scholarship and advanced standing in universities throughout the world. The Bay High School AICE Program has been awarded the Cambridge International Fellowship Centre in recognition of the close relationship between the program and the University of This program currently has an enrollment of approximately 460 Cambridge. advanced academic students. While on the high school campus students can earn accelerated college credits in over 30 dual enrollment courses and through successful completion of AICE exams. The program gives high school students an early start on college course work so they can enter college having already completed basic course work for a degree. Bay High also features award winning programs in band, drama, choir, and Air Force ROTC.

Beginning with the 2016-2017 school year, Bay High School will participate in the National Math and Science Initiative. This program works to include more students into Advance Placement courses by improving their performance in Science, Technology, Engineering, and Mathematics.

Bay High School also offers students opportunities in Career Technical Programs, such as Digital Design, Medical and Nursing, and Culinary. Students in these programs not only earn college credit, but also industry certification making them more job ready. Beginning in 2018-2019, a Hospitality/Tourism career program will be initiated.

Bay High students are provided a wide variety of extra-curricular and co-curricular activities from which to choose. Our students are widely involved in volunteerism, and our student government-leadership classes serve as mentors in several area elementary schools. Bay High School offers an extensive variety of competitive sports for interscholastic competition including: baseball, basketball, cross-country, football, golf, soccer, softball, swimming, tennis, track, volleyball, weightlifting and wrestling.

Bay High School provides a challenging, but supportive environment for students and offers opportunities for the application of knowledge and the development of special, individual skills and abilities.

Bay High serves students of various cultures, socio-economic status, and ability levels; including students with disabilities. Bay High shares a very unique partnership with the Chautauqua Learn and Serve Charter School for adults with disabilities. It is this diversity that best prepares our graduates for college, career training, the military, or the world of work; which is why "It is Better at Bay!"

A. CRAWFORD MOSLEY HIGH SCHOOL (0491)

A. Crawford Mosley High School, located between Panama City and Lynn Haven, Florida, is proud to be the leader in many innovative and prestigious educational programs. We provide a broad and academically-sound general education as well as numerous career options for students to explore. Our students excel in academic and career paths locally, statewide and nationally. They have distinguished themselves at universities from Notre Dame, Harvard and MIT to Florida State and Florida in careers as diverse as film-making, business, computers, teaching, nursing and professional football. Mosley has produced more than 40 students who have been recognized in the National Merit Scholarship Program and nearly 4,000 students have received passing scores on Advanced Placement exams since 1988.

Nearly 1,800 students selected from a curriculum that offers one of the largest Advanced Placement programs in the southeast, a substantial dual enrollment program with Gulf Coast State College (formerly Gulf Coast Community College), and numerous career and vocational programs that articulate with GCSC and Haney Technical School. In addition, a partnership with the Bay County Chamber of Commerce offers a variety of internships for interested students. Mosley has been named one of the "Top High Schools in America" by U.S. News and World Report in 2013 and again in 2016, ranking in the top 5% nationally.

A faculty of 106 professionals, 31% of whom hold advanced academic degrees, provides outstanding educational opportunities. While we encourage students to enjoy their present high school years, we also help them focus on the future by exploring career paths and planning a course of study that is appropriate, satisfying, and challenging.

Students garner millions of dollars in scholarship awards annually, achieve SAT and ACT scores higher than state and national averages and are recognized as National Merit finalists and semi-finalists. Our ninth and tenth graders consistently score among the highest in the district and exceed state averages on the Florida Standards Assessment, while our dual-enrollment students achieve outstanding averages on college placement tests and maintain enviable GPA's on college level course-work through Gulf Coast State College. Mosley has also produced outstanding athletes, including state champions in swimming, weightlifting and wrestling, a national championship cheerleading squad and the 2002 Florida 5A Baseball State Champions.

Mosley Advanced Placement Program for Success is a college-preparatory program that seeks to develop the total person by providing both an internationally-accepted standard of academic excellence and a nurturing atmosphere. MAPPS welcomes applications for admission from highly-motivated and intellectually-capable students who are seeking an enriched high school experience while preparing for the rigorous demands of college life. To meet the distinctive academic needs of our students, MAPPS provides a flexible liberal arts curriculum with pre-majors available in engineering, computer science, biomedical studies, business, and psychology to name a few. Furthermore, MAPPS students have access to special college application programs, professional career shadowing, SAT preparation courses, and extensive counseling services. This popular program currently enrolls over 900 students in grades nine through twelve. Please call the MAPPS office at (850) 767-4421 for further information.

In addition to academic and career opportunities, Mosley offers a wide array of extracurricular activities for students to enjoy.

• "The Sound of the Southland," our marching band, has attained national recognition and consistently earns the highest ratings possible in state and national competitions.

• The **Mosley Marine JROTC** program achieved Distinguished Unit status for ten years in a row. Additionally, the program was recognized as a Naval Honor School in 2016.

• **Mosley athletic teams** provide excellent opportunities for students to meet physical challenges and develop teamwork skills. We offer a wide variety of sports including swimming, golf, soccer, basketball, track, baseball, volleyball, softball, wrestling, diving, tennis and weight lifting. Mosley consistently receives the Overall Sports Academic Award for the highest GPA in the district.

Despite being the largest high school in Bay County, Mosley is fortunate to have established a very family-like atmosphere where all stakeholders are encouraged to become involved in every aspect of the school environment. The School Advisory Council, composed of parents, teachers, students and community members, strongly supports the many programs of the school. Meetings are **usually** held in the Media Center on the second Monday of each month beginning at 5:30 p.m. Potential students and parents who are interested in visiting the campus are asked to contact the guidance office at 767-4426 to schedule an appointment in advance.

The success of thousands and thousands of Mosley graduates attests to our motto that "Being a Dolphin is a Lifestyle!"

ROSENWALD HIGH SCHOOL (0581)

Rosenwald High School is an alternative school located in the northeastern part of Panama City. The facility was built over fifty years ago but has been modernized with state-of-the-art technology. The campus has a media center, four computer labs, a multi-purpose room, cafeteria, gymnasium, science labs, and a teen parenting program. Rosenwald's last graduating class was in 1967. In August 2009, Rosenwald re-opened as a high school for students in need of credit recovery.

Our school population is comprised of students with families from various economic levels, as well as diverse backgrounds. We serve eighth through twelfth grade students, throughout Bay County, desiring an alternative setting as they pursue their educational goals. We are committed to engaging, supporting, and guiding our students in making choices that affect their present status and future aspirations. The support staff includes a health support technician, psychologist, behavior interventionist, social worker, mental health counselor, two guidance counselors, and an ESE resource teacher.

As a Title I school, we receive federal assistance based on the number of low-income families enrolled in the school. These funds supplement the regular school budget to provide students' access to programs and scientifically-based instructional strategies. We are continuously striving to ensure all students have the opportunity to obtain a high-quality education and reach proficiency on challenging state academic standards and assessments. Rosenwald implements a multitude of strategies in order to contribute to our students' academic success. We adhere to the components of the Secondary Comprehensive Reading Plan to address the needs of all our students. Florida Standards Assessments, ACT/SAT and EOC exams' data is collected and disaggregated using data analysis protocols throughout the school This data is then used to inform instruction. Teachers are trained to vear. differentiate their classroom instruction so that all students have an opportunity to progress at their individual instructional level.

In order to meet this goal, our teachers are offered professional development and opportunities to share in professional learning communities on a weekly basis. Collaboration between the faculty members occurs across grade-levels, throughout content-areas, and even between schools. Instructional Specialists often assist with professional development and implementation of school-wide strategies and teachers attend dropout prevention conferences annually.

To meet graduation requirements, students are given an opportunity to earn their credits using the computer-based, credit recovery program, Edgenuity. Further, additional graduation pathways have been extended to help students attain their high school diploma via the Giant Campus Academy's GradTrack program. Rosenwald is the only high school in the District to offer the Performance –based Exit Option as another graduation pathway. This program is designed for students who are enrolled in high school full time; but, are at-risk of not graduating because they are behind in credits or have a low GPA. Our Teen Parenting Program and Childcare Center supports teen mothers as they continue to earn credits. A specialized curriculum and

additional medical and social services are offered to meet the needs of the students who are pregnant and parenting.

Our Career Academy Model allows all students to choose careers from two pathways: Agricultural Science or Hospitality and Tourism. After three years of enrollment in the Agricultural Science Program, a student is eligible to take the Agriculture Technician Certification test to show industry acknowledgement of technical skill and attainment of competencies in the Agriculture Production Technology Program. This certification equates to two (2) of college credit hours.

Students enrolled in the Hospitality and Tourism Program may take the Front Desk Industry Certification Test to show attainment of competencies.

Rosenwald offers a block schedule to allow students more time to participate in critical thinking and rigorous assignments and discussions. Students can earn eight credits in an academic year which enables them to earn their credits faster.

Rosenwald High School's goal is to continue to work with students and their families to ensure they graduate college and are career ready.

RUTHERFORD HIGH SCHOOL (0341)

Rutherford High School (RHS) is dedicated to providing innovative programs, services, and technology to the students and families we serve. Our faculty and staff work hard to access educational opportunities for students through grants, scholarships, and recognition. The graduating class of 2016 was awarded nearly 4.1 million dollars in scholarships! Students are highly encouraged to plan for Florida Bright Futures and Gold Seal Scholarship endorsements.

In 1992, Rutherford was accepted into the academically rigorous International Baccalaureate Program (IB). It is the only IB school in the Bay District, one of over 50 schools in Florida, 1,440 in the United States and over 3,476 worldwide. This program is based on requirements for admission into universities worldwide and therefore offers the broadest-based and most strenuous college prep training available. IB is just one of several programs from which students may choose.

Programs in the Arts include an outstanding band program that has received superior ratings for well over thirty years. The band program includes ensemble, concert, and dance programs. The choir program includes four levels of choir plus musical theater. Students have received state and national awards. Rutherford High School's auditorium has a state-of-the-art sound and lighting system. RHS pioneered the Film class for the International Baccalaureate program. The instructor, Beverley Fraser, is internationally trained and serves as a certified assessor of film projects worldwide. The drama program is affiliated with the International Thespian Society and competes on the state level.

Other programs include the award-winning Communications Academy (ComTech) which focuses on careers in the communications industry; a newly developed Manufacturing Academy incorporating drafting, 3D printing technology, engineering and job preparation skills, and the Construction Program which is designed to give students the academic and hands-on experience to succeed in the construction and building industry. The JROTC program which has been named an Honor Unit for the past 20 years and has consistently provided eligible students with academy appointments and scholarships. Rutherford also prides itself by offering students the opportunity to take career and technical education courses. Students can take classes such as web design, culinary, drafting, and marketing. Many of these courses also offer the students the chance to take industry certification exams including: Adobe Certified Associate(s) in Photoshop, Dreamweaver, Premiere and Flash, Auto Desk Certified User, and the ServSafe food exam. Last year over 75 students received industry certification in their chosen career fields and the program continues to expand.

In 1999 Rutherford was named a National Service Learning School, one of only 70 in the nation, for our dedication to providing students with community service opportunities in connection with the educational requirements. We have been in the top 500 schools in the Newsweek rankings every year since they began in 2000. Both Time Magazine and The Wall Street Journal have named Rutherford as one of the top education buys in the State of Florida. US News & World Report included Rutherford High School as one of "America's Best High Schools" in 2013.

Rutherford High School is located in the Springfield community. It serves over 1,100 students in grades 9-12, providing them with a variety of academic and extracurricular opportunities while maintaining a safe and productive learning environment. The school includes a performing arts center, a sports complex which serves both boys' and girls' soccer and baseball and softball, and a modern gymnasium, which is the largest classroom on campus, capable of seating the entire student body. It includes an up-to-date weight room, TV, video and audio capabilities and a first class playing surface. It is a center of activity for the surrounding community. Rutherford has state-of-the-art SMART classrooms in all academic subjects. This provides teachers and students opportunities to research and present to groups. The school's latest project features student art and murals showcased in the buildings and around the campus. This on-going endeavor reflects our creativity and school pride.

The RHS community is **boldly** committed to developing proactive, successful young citizens through interdisciplinary educational experiences. We believe that each student is a sacred trust who can attain maximum growth and develop full potential by becoming **R**esponsible, **A**daptable, **M**ature, and **S**elf-sufficient (RAMS).

EVERITT MIDDLE SCHOOL (0141)

First opened in 1950, Everitt has served the east side of Bay County well. Many of Bay District's teachers, principals, superintendents and board members have either attended Everitt, or have been part of the faculty. Belonging to the Rutherford High School family of schools, it is located on a large campus on the corner of School Avenue and Seventh Street in Panama City, Florida. From 1950-1986, the school operated as Everitt Junior High School serving seventh, eighth, and ninth grade students. In 1986, when Bay County shifted to a middle school concept, Everitt Junior High became Everitt Middle School and began serving sixth, seventh, and eighth grade students.

The school continues to serve a diverse population as a Title I school, with sixty percent of its students from an ethnic minority group, and the exceptional education population of our school is approximately twenty-five percent. Our school enrollment has been increasing over the last few years; Everitt has grown to over 700 students.

Everitt completed a major renovation project in 2009 that changed the front of the school from School Avenue to Seventh Street. There is now a state of the art music building, and four computer labs.

Everitt is proud to have served the community for over 60 years and looks forward to continuing its partnership with our community and its heritage of excellence in education.

JINKS MIDDLE SCHOOL (0161)

At Jinks Middle School, quality instruction is provided to all students using a variety of engagement strategies while pursuing high levels of achievement. We understand our students are truly citizens of the 21st century, as their entire life will be lived during the current century. As a result, their instructional program must provide multiple opportunities for them to explore, create, investigate, and justify information as they learn. Possessing high expectations and the belief that every student can be successful are just a couple of the reasons why Jinks Middle School students consistently excel as they demonstrate educational growth. Jinks Middle School continues to participate in academic competitions, such as Underwater Robotics, Science and History Fairs, Math Counts, and local essay contests. Several students have been recognized at the district and state level for their superior performances on state assessments. For many years Jinks Middle School has partnered with Cambridge University, in the United Kingdom. This agreement provides a globally recognized curriculum with high standards to instruct and assess our students. Elective courses are focused on their integration across core subjects to include band, a technology academy, and foreign language. Our inclusion of STEM (Science, Technology, Engineering and Math) continues to provide our students with opportunities to enrich and expand their education experiences. Jinks athletic teams are among the most competitive and best in the county. Teachers at Jinks MS consistently participate in professional development and trainings needed to improve their students' learning outcomes. Technology incorporated into instruction includes the use of Smart Boards, laptop computers, document cameras, and mobile technology labs. We have a state of the art, student operated TV studio which broadcasts daily programs via the internet. Jinks MS implements increased technology access and innovative curriculum delivery via our 1:1 Chromebook use by students. The school implements a Grade Acceleration Program, GAP, for credit acceleration and interactive research/instruction. We incorporate instructional coaches, for both English Language Arts and Math, to support Literacy and Math concepts across the curriculum. Jinks Middle School is dedicated to building positive relationships, collaborative learning projects, and challenging students with goalbased instructional activities, as well as celebrating every milestone, as we move toward a successful, high-achieving learning environment.

Mission Statement

Jinks Middle School will provide the instruction and assistance required for students to develop the skills needed to excel academically in pursuit of their career goals.

Vision Statement

Through innovation and discovery, Jinks Middle School fosters purposeful learning, utilization of academic resources, leadership development, and the implementation of professional learning communities to help students become productive members of our community and society.

Go Hornets!

MERRITT BROWN MIDDLE SCHOOL (0071)

Merritt Brown Middle School is "the middle school where kids come first". Newly renovated in 2010, our school offers a Pre-AP Springboard, Common Core curriculum with 21st century technology where students are challenged to explore and learn in a variety of ways. Many problem-based learning activities are launched from the courtyard of the school. Students are encouraged to engage in "hands on", inquiry based environmental studies through our science curriculum. Math teachers utilize manipulatives and interactive technology to provide concrete learning experiences in geometry, algebra, and pre-algebra. To improve writing skills, students participate in "Bears Write", a biweekly writing program modeled after the FSA writing assessment, READ 180, MAPP and STAR reading assessment assist students in improving their reading and math comprehension skills. Multi-Tier Systems of Support (MTSS), formerly Response to Intervention, (RTI) is used to track student progress in Reading, Math, Science, Language Arts, and student's individual learning styles. Internet availability throughout the school combined with access to multiple databases and student workstations encourages student research and multi-media productions. Merritt Brown students run the instructional television morning announcements from our own studio.

Students in exceptional programs are served by a variety of classes and programs. We are focusing on the Inclusion Model. However, some students have the need to be served through resource room classes, support facilitation, and self-contained classes. Paraprofessionals work closely with ESE teachers to ensure all academic needs are met.

Merritt Brown also serves as the middle school site for autistic and hearing impaired students.

Additionally, Merritt Brown Middle School offers vocational classes in business occupations, life management skills, along with electives in art, business, P.E., critical thinking, chorus, and band.

MOWAT MIDDLE SCHOOL (0331)

Mowat Middle School first opened in 1959 as one of the seven comprehensive public middle schools in Bay County. Belonging to A. Crawford Mosley High School family of schools, it is located on a large campus on the corner of Mowat School Road and Highway 390 in Lynn Haven, Florida.

Mowat's current enrollment is approximately 1,100 students in grades six through eight. The teachers take great pride in providing a wide range of Exceptional Student Education offerings for both gifted and learning disabled students coupled with strategies for differentiated instruction in the regular classroom to meet the individual needs of every student.

We also encourage participation in athletic and other extracurricular activities. Students may try out for up to four team sports including one coed team activity, track. In addition, students may develop civic awareness and social skills through membership in a number of clubs and service organizations.

Mowat has earned a designation of "A" under the State of Florida's School Accountability Grading System for fifteen (15) out of seventeen (17) years. Our FSA scores in reading, writing, math, and science are among the highest in the district for Middle Schools, and our School Climate Survey indicates a high degree of satisfaction among all of our stakeholders---parents, students, and teachers.

Mowat's success is due in large part to its supportive and involved parents. Many are active in the PTO, School Advisory Council, and various booster clubs. The involvement of our parents is a major factor in reaching our School Improvement goals. As a team, we are inching closer to the realization of our mission statement:

Mowat's mission is to create an engaging learning environment that inspires all students to reach their full academic potential and become socially responsible citizens and life-long learners.

SURFSIDE MIDDLE SCHOOL (0201)

Surfside Middle School, located in Panama City Beach, Florida, serves a student population of approximately 825 in grades six through eight. Three area feeder schools (Hutchison Beach Elementary, Patronis Elementary, and West Bay Elementary) supply the majority of our students. Surfside has, in its twenty-eight years of existence, established itself as a school of excellence. An outstanding faculty, which includes six National Board Certified teachers, four Florida High Impact teachers, and three Top Five Finalists for Bay Teacher of the Year (2015-2018) encourages high performance from our students. Surfside is a beautiful facility, having been remodeled to include current technology in classrooms during the 2011-12 school year. Additional technology initiatives include the provision of Chromebooks for all Surfside students to enhance learning opportunities.

A strong focus on academics, athletics, and community service has resulted in outstanding achievement by Surfside students in all areas. While proficiency in knowledge and skills demanded by the Florida State Standards is the primary objective of our school, it is also our commitment to prepare our students to successfully compete at the highest levels nationally and make well-reasoned and healthy lifelong decisions in all areas of their lives. As a result, Surfside students and teams hold records in athletics, music, band, and robotics competition. An emphasis on service to others promotes student growth and learning outside the classroom, and students are encouraged to participate in athletics, clubs, and organizations to broaden their experiences. Students contributed over 22,000 hours of service to community and school during the 2016-17 school year and donated thousands of dollars to causes they found worthy. Surfside was recognized in the spring by the Florida Department of Education as a Five Star School, the 17th consecutive year of this honor. Additionally, Surfside earned a grade of A under the Florida State Assessment System for 2016-17 and was recognized by the Governor as placing 7th among all state middle schools for improvement in reading for the year.

Numerous curricular programs and organizations enhance and encourage academics at Surfside. An innovative science curriculum focuses on the unique environmental aspects of our community. A pre-engineering elective provides an opportunity for students to explore concepts in math and science. MY ACCESS, a computer-based writing program, provides instruction and practice in writing skills to help students achieve the state standards for writing, while reading classes, a reading intervention project called Fast ForWord, and computer remediation programs help readers achieve proficiency in reading standards. Intensive math classes, computer remediation, and a tutoring initiative support student learning in math for high-risk students. Honor organizations such as Junior Beta Club, Math Counts competition, Lego League, Sea Perch robotic competitions, science fairs and a reading fair support student learning in the core areas. Our Math Counts team won district competition and competed at State Math Counts in 2018, the third consecutive year for this achievement. Numerous elective choices provide additional opportunities for student learning. These include band, chorus, musical theatre, technology, television production, journalism, pre-engineering, and physical education. Surfside established and hosted the first Lego League competition in the Panhandle in 2009-10 to encourage student excellence and exploration in Science, Technology,

Engineering, and Math, and was the first middle school to embrace the Sea Perch program, in which students design underwater robots for competition. Our Sea Perch Robotics Team placed 1st in the FSU Regional Qualifier held at Gulf Coast State College and will compete in National Sea Perch Competition in June, 2018, as we continue to lead the way in developing authentic STEM opportunities for students.

Strong community and parental relationships are evidenced by the involvement of stakeholders in the life of the school. An active School Advisory Council, booster clubs, mentors, and business partners help create a cooperative environment for our students. The Panama City Beach Junior Woman's Club has been a consistent and generous supporter of the school, and business partners have provided extensive support for Teacher Appreciation Week organized by our School Advisory Council each year. Surfside also consistently has one of the highest number of volunteer hours of any school in Bay District, having acquired over 34,000 hours of service in 2016-17.

BREAKFAST POINT ACADEMY (0571)

Breakfast Point Academy serves students in grades K through 8. Breakfast Point teachers are committed to developing the "whole child" to his/her greatest potential. The faculty and staff are dedicated to developing a lifelong commitment of learning involving the child, family, school, and community. To improve the quality of student performance, stakeholders will strive to meet the individual needs of all students. The goals of Breakfast Point Academy focus on improving student achievement in reading, writing, science, and mathematics while providing a safe, productive learning environment. The staff believes that every student can learn and then works to create an environment where learning and doing one's best is a priority.

CALLAWAY ELEMENTARY SCHOOL (0101)

Callaway Elementary is a Title I school where the faculty, staff, and administration are dedicated to the academic performance of our students. Our Positive Behavior Support program improves student behavior through recognition and motivational activities. We provide a comprehensive learning environment aligned with Florida State Standards as well as the specific learning needs of every student. Students receive instruction from highly qualified educators trained to maximize student performance. Our exceptional faculty assumes various leadership roles that support the goals outlined in our school improvement plan. We believe that "Callaway Cougars Have the Courage to Meet Success," and our students demonstrate this belief through daily academic performance.

CEDAR GROVE ELEMENTARY SCHOOL (0091)

Cedar Grove Elementary employs a balanced approach to education, and the curriculum is consistent with high expectations. All students are challenged to reach the highest academic achievement. As our staff and students achieve their goals, the celebration of success is an integral component of our educational program.

To demonstrate our continued commitment to life-long learning for our students we fund crucial areas within our school instructional program. For example, emphasis is placed upon our media center resources, classroom interventions, and core instructional programs. In addition, the use of trained paraprofessionals in the classroom has favorably impacted our adult-student ratio. An important element of our site and community climate is the physical appearance of our campus. Our staff works in a collaborative manner to recommend the areas of funding emphasis for the upcoming school year. We continue to support hands-on and community learning by providing funds for grade level field trips annually.

Cedar Grove embraces the philosophy of shared decision making and staff empowerment. Instructional leaders select programs that are closely aligned with our Title I School-wide Project, school improvement goals, and Florida Standards. Teachers are encouraged to try new instructional practices and programs to share ideas with colleagues through professional learning communities. These attempts to utilize creative instructional methodologies and activities are evident and strongly supported through our budget.

DEER POINT ELEMENTARY SCHOOL (0461)

Deer Point Elementary School is a research-based school in every way. The facility reflects research in color scheme and layout. The curriculum and instructional delivery models incorporate the latest research proven to bring the highest in student achievement gains. Deer Point prides itself on teaching the whole child. As a Leader in Me school, we teach and promote student leadership in order to cultivate lifelong leaders and learners. Academic achievement is paramount where we believe every child can learn and a growth mindset is key. Professional learning communities allow our teachers to have ownership of all students and encourage one another to continue learning and pushing our students to reach high expectations and their own academic goals. The curriculum includes a Fine Arts program involving music and art appreciation with opportunities for performance. After school "clubs" allow students to extend their interests outside of the regular school day. The Physical Education department and food service workers lead the way in promoting a healthy life style for everyone at the school. Deer Point Elementary School is proud to be the home of the "Anglers" and to be known as "the school where EVERYONE is hooked on learning!"

HILAND PARK ELEMENTARY SCHOOL (0151)

Hiland Park Elementary was founded in 1937 as a small neighborhood school. Built on donated land by the hard work of many, this school's rich heritage stays true to its humble beginnings of dedication to our families and our community. We are a Title I school with 76.9% of our students on free or reduced lunch. We became a "Bronze" level "Leader in Me" school in 2016-2017. We are proud of our past success and are focused on continuous improvement.

Hiland Park Elementary has a diverse student population of approximately 800. We serve students from Pre-Kindergarten to 5th grade and offer a variety of Exceptional Student Education (ESE) and regular programs. Approximately 60% of our students are bused to school and the majority of others are delivered and picked up by parents or family members.

We enjoy the support of a number of business and community organizations. Our PTO is actively involved in supporting the educational programs through fund raisers throughout the year.

Hiland Park Elementary School has a proven record of success in many ways! We are certain that "Teamwork" among students, staff, parents, and the community is the key to continuing this pattern into the future.

HUTCHISON BEACH ELEMENTARY SCHOOL (0081)

Hutchison Beach Elementary is a "Leader in Me" school dedicated to developing students into lifelong leaders. All Beach students set personal and academic goals and are responsible for tracking their progress toward meeting those goals throughout the school year. As part of our leadership focus, teachers guide students in applying the "Seven Habits of Highly Effective People" in their daily lives. Each student is a valuable member of our school community and has an opportunity to hold classroom and school-wide leadership positions. Appropriate student behavior is expected at all times and rewarded through Positive Behavior Support (PBS). Beach Elementary teachers use Kagan strategies to engage students in meaningful, minds-on activities. As a Title I school, Beach Elementary includes families in the educational goals of our students through student-led afterschool workshops. Technology is an integral part of daily instruction and is embedded in all subjects. The curriculum includes an exemplary fine arts program which provides students with instruction in art and music as well as opportunities to showcase their talents for the community. Physical Education is an integral part of the total educational program for each student. All students will participate in a standards-driven program that fosters each student's personal health, fitness and safety. In addition to our rigorous academic program, students participate in community service projects and are active in extra-curricular organizations such as K-Kids, National Junior Beta Club, Girls on the Run, and Student Council. As the original elementary school on Panama City Beach, the community has learned that Great Happens Here!

LUCILLE MOORE ELEMENTARY (0131)

Lucille Moore Elementary believes in a balanced approach to education. It is the purpose of our faculty and staff to ensure that each student receives what is necessary for them to excel both academically and socially. We believe in teaching the whole child. Our faculty and staff encourage our students and each other to be the very best that they can be. To reach high, and dream big. As we reach milestones we celebrate, ensuring that all stakeholders have an opportunity to participate.

We are committed to helping our students attain excellence, as well as to instill within them a passion for learning. Our vision and mission help to focus our endeavors, ensuring that we fund crucial areas within our school instructional program. Those areas and or resources consist of: Technology (computers, software, ITV equipment, etc.), Media Center resources including materials and personnel; Classroom Interventions and core instructional programs; and both staff and support personnel to work in various areas to support instruction.

To continue fostering a love for learning we take great pride in the fact that our students are able to go on several field trips. These trips are important learning events. Many students aren't afforded these opportunities outside of school due to monetary constraints.

A beautiful campus is very important to all stakeholders. We take great pride in creating an atmosphere in which our students and all stakeholders can come and enjoy. Through funding in this area we are able to employ personnel to ensure that the campus is clean, safe, and beautiful.

Lucille Moore embraces collaboration at every level. We believe in shared decision making and bringing out the leader from within. This year we will embark upon a new adventure: "The Leader in Me", in which the faculty, staff, and students will be introduced to the 7 Habits of Highly Effective People. As a team we select programs and resources that are aligned with our Title I School Improvement Plan, and the Florida Standards. We endeavor to continue to build teacher capacity and to try new and creative ways to deliver instruction; whether that be technology, student engagement strategies, or collaboration outside of the school. This effort to continue building teacher capacity is strongly supported through our budget.

LYNN HAVEN ELEMENTARY (0171)

Lynn Haven Elementary School celebrates educational excellence! Our vision is to celebrate educational excellence, value the individual, and to facilitate all children to become life-long learners in a safe nurturing environment. It is our belief that the winning combination of expert teachers, dedicated parents, and community support ensures that all of our children soar to educational excellence.

While serving approximately 700 students in Pre-Kindergarten through fifth grade, LHES is extremely proud of our many instructional initiatives. We are committed to continuing our efforts to establish LHES as a premier elementary school in Florida. We are very proud of the work done by our students, faculty, staff, and parents to make LHES an outstanding elementary school!

LHES is a true neighborhood school located in the heart of Lynn Haven, FL. Our school is surrounded and supported by a loving and caring community which directly benefits our students. The LHES School Advisory Council meets to discuss academic and safety issues and to provide input into the School Improvement process. The LHES Parent Teacher Organization is a supportive group of parents and community members who volunteer time and talent to assist the school. The collaborative efforts of our parents and community partners are reflected in our continued outstanding performance.

When you combine adults who care with students who try their best you get, outstanding success- Lynn Haven Elementary School!

MERRIAM CHERRY STREET ELEMENTARY (0111)

Merriam Cherry Street Elementary School is proud of our students, faculty, staff, and administration. We work together to help our students grow physically, emotionally, and intellectually. We challenge our students to reach their highest academic potential, and we strive to offer highly engaging lessons that will empower our students to become independent learners. As our staff and students achieve their goals, the celebration of success is an integral component of our educational program.

Merriam Cherry Street Elementary School embraces the philosophy of shared decision making and staff empowerment. Instructional leaders select programs that are closely aligned with our Title I School-wide Project, school improvement goals, and Florida Standards. Teachers are encouraged to try new instructional practices and programs to share ideas with colleagues through professional learning communities. These attempts to utilize creative instructional methodologies and activities are evident and strongly supported through our budget.

Merriam Cherry Street Elementary School believes in educating the total child. We support physical and creative development in our students in art and music, as well as in physical education. Several parent involvement events occur over the course of the school year. For our artistic students, we host Art/Writing nights each year where students can bring their parents to create awesome works of art! In addition to Art Nights, Merriam Cherry Street Elementary School encourages parent involvement through two Family Reading Nights and Math & Science Nights. We believe in offering something for every child, because at Cherry Street we know that, *"Today's learners, are tomorrow's leaders."*

NORTHSIDE ELEMENTARY SCHOOL (0471)

Northside Elementary School teachers and staff provide an environment in which all students can develop a love of learning and self-direction through balanced and flexible, student-centered programs. School Improvement goals focus on the improvement of reading, writing, math, and science. There are a variety of enrichment activities at Northside for families: parent/student academic engagement nights, open library, Book Fair, and community education activities.

Mission Statement:

The students, parents, and community of Northside Elementary School will provide an environment where children feel secure, valued, and confident to learn in diverse ways while mastering the skills to become life-long learners and contributors to the community.

OAKLAND TERRACE SCHOOL FOR THE ARTS (0191)

Oakland Terrace School for the Arts is an elementary school where the ARTS are integrated into every class. In addition, students can participate in dance, visual arts, writing activities, and may have the chance to perform in our ukulele group outside the regular school day. Oakland Terrace School is a Title I school where teachers write many funded grants to enhance the arts. In order to maximize student achievement gains, the entire school is focused on creating a community atmosphere, which includes many opportunities for parents to be involved, to learn along with their children, and be active participants in education. As a Positive Behavior Support school, students have the opportunity to earn extra privileges to make school a FUN place to learn. With high expectations, strong leadership, a trusting environment, and up-to-date research-based instruction the students, faculty, and staff make Oakland Terrace Elementary a great place to learn!

OSCAR PATTERSON ELEMENTARY MAGNET SCHOOL (0291)

Oscar Patterson Elementary Magnet strives to meet the needs of its diverse population. The school implements the Florida Standards through engaging instruction. The school is located on Redwood Avenue in the Millville community.

Being a Title I School, Oscar Patterson has utilized the opportunity to provide more intense instruction to a diverse population through the hiring of support personnel, acquiring technology, and through implementing research- based strategies. In addition, staff development opportunities are provided to enhance the ability of staff to work with an at-risk population. Students have access to the two state of the art computer labs, receive an extra hour of reading instruction daily as well as an extra 30 minutes of math. The school has an active mentor program with over 90 mentors from Elevate Bay. It also continues its Patterson Pearls and Progressive Males mentor programs.

We recognize the need for cooperation between the home, the school, and the community in molding the lives of our students. We believe the home, the school, and the community should maintain high expectations for students and; furthermore, that the school should strive to maintain a climate that encourages the students to develop to their fullest capacity intellectually, physically, and socially. We strive to develop in our students an understanding of our cultural heritage and the democratic processes, thereby guiding students to become useful and productive citizens of our community and our world.

To achieve our mission, the Oscar Patterson Elementary Magnet School family commits to providing a positive school culture where students can become confident, successful, lifelong learners.

PARKER ELEMENTARY SCHOOL (0211)

Parker Elementary School provides a system of continuous educational programs which guide the students as they grow physically, socially, and morally, as well as academically. We are aware that each child is an individual and that it is our duty to help all children attain the basic skills and acquire the understanding and knowledge commensurate with their ability.

Parker Elementary is a community school of approximately 530 students from Pre-K to grade 5. It is the mission of our administrators, teachers, parents, and community members to meet the needs of all students by granting them diverse educational opportunities. Instruction is designed collaboratively and delivered to ensure that all students become productive citizens and are prepared for society through mastery of the Florida Standards. Parker Elementary focuses on student learning as documented by common assessment data and professional learning communities. Our focus is on English Language Arts, mathematics, science, as well as technology. We also offer a wide variety of educational programs such as gifted and tag classes as well as after school clubs such as chorus, Spanish club and Girls on the Run. Our art, music, and physical education programs teach both the Florida Standards while daily integrating reading, math, and science into their content.

All stakeholders continue to hold high expectations for academic achievement and social awareness for all students. Parker Elementary School endeavors to meet the needs of all students by granting them the fullest possible educational opportunity.

PATRONIS ELEMENTARY SCHOOL (0521)

Patronis Elementary is located in Panama City Beach, Florida. The community includes the Naval Coastal Systems Center, Coast Guard Station, local shops and businesses catering to the tourist industry. Due to the military base and seasonal employment opportunities in the community, Patronis tends to have a higher than average mobility rate (33-35%). Patronis has a population of 720 students in K through fifth grade. Ninety-three percent of the students are white and forty percent of the students qualify for free or reduced lunch. The current staff consists of a Principal, Assistant Principal, 56 instructional teachers, and 30 support personnel.

Patronis Elementary School is designated as a School of Excellence by FLDOE for the year 2017 - 2018. Patronis is fully accredited by the Southern Association of Colleges and Schools Accreditation Commission. During the past eleven years, Patronis Elementary has been recognized by SERVE (Southeast Regional Vision for Education Consortium) for its performance-based research and design aligned with state and national benchmarks and standards. Patronis Elementary is committed to examining the art and practice of schooling in order to enhance teaching and learning.

Patronis Elementary School: Community. Tradition. Excellence.

SOUTHPORT ELEMENTARY SCHOOL (0221)

Southport Elementary School is a beautiful neighborhood school located north of Panama City. Academic excellence is accomplished by emphasizing character development of the individual and a school culture of respect and civility. The enrollment is approximately 400 students, serving Pre-Kindergarten through fifth grades. We provide a wide range of services that meet the needs of each individual student. Southport Elementary receives additional funding from Title I.

The school improvement goals encompass rigorous instructional strategies for increased student achievement in all areas. The curriculum and assessment strategies are based on the Florida Standards. The highly qualified instructional staff has distinguished itself with both the school's Support Employee of the Year and Teacher of the Year being recognized as District Top Five Finalists multiple times.

Southport Elementary developed and implemented the nationally recognized character education program, "Keeping the Promise." Known for our patriotism and character development, Southport has teachers and staff who are highly qualified and experienced and who deliver quality curriculum and instruction, while caring for the student as a unique individual. Southport Elementary has exemplary music and art programs. The hand bell choir and Singing Sailors are in demand to perform at community functions. The school art program boasts many winners of local, state, and national contests. Samples of student artwork can be viewed in the ongoing art exhibit on display at the school. A full-time Physical Education program emphasizes developing the whole child in body, mind, and spirit. Southport's creative media services include the technology and ITV studios. We also offer extended library hours for special events. Active volunteer and PTO programs have given Southport Elementary the reputation of being the best community school in the area. Southport Elementary, where "Keeping the Promise" is a way of life!

SPRINGFIELD ELEMENTARY (0231)

Springfield Elementary serves an average of 460 students from Pre-K through fifth grade. This population consists of a very diverse student body. Special programs offered at Springfield are:

•	ESOL	English Speakers of Other Languages	K-5
•	EMH	Educable Mentally Handicapped	Pre-K through fifth grades
•	ТМН	Trainable Mentally Handicapped	Pre-K through fifth grades
•	PI	Physically Impaired	Pre-K through fifth grades
•	SLD	Specific Learning Disabled (part-time & full time)	First through fifth grades
•	VE	Varying Exceptionalities (full-time)	Pre-K through fifth grades
•	HI	Hearing Impaired	Pre-K through fifth grades
•	Speech/Language	Collaborative and Resource	Pre-K through fifth grades
•	Vision	Mainstream and Resource	Pre-K through fifth grades
•	Title I	School-wide Project	Pre-K through fifth grades

This year the school will increase focus on reading, writing, science, and math across the grade levels. This will be accomplished in grades Pre-K through 5th grade through the implementation of the PLC process. Teachers and staff will continue to utilize the SRA Reading Program and grade level materials in grades K-5 for core reading instruction. An increase in technology in classrooms along with the two computer labs will continue to be used for students in the targeted areas of reading and math.

The faculty and staff at Springfield will continue to infuse motivational activities and rewards into the curriculum that promote student reading, writing, math, and science skills. Teachers and paraprofessionals working with targeted students have been trained in a variety of tutorial programs and the administration continues to seek additional resources to implement effective tutorial programs. Staff Development will be clearly focused on reading, math, science, and writing skills through the grade level PLCs.

The district Title I department will provide a Social Worker to counsel with students who are in difficult situations in their home life. The social worker also works with teachers in developing strategies for working with students who are disruptive or are having family difficulties that affect learning in addition to helping the school increase the level of support with PBS and the implementation of the Peace Fist curriculum.

Daily, the faculty and staff of Springfield works diligently to maintain some normalcy for all students, the majority of who come from troubled/dysfunctional homes. Approximately 30% of the population is ESE students, with the majority of the remaining students being served by the MTSS system or LEP plans.

Recent reviews from DOE and the District were very complimentary of our school, its faculty, and staff regarding the success of meeting suggested state requirements.

At Springfield, the staff believes the school has one of the most highly-qualified faculties in the district. The student population is extremely diverse and, oftentimes, very challenging. The faculty and staff of Springfield meets that challenge every day, and student data indicates the school will continue to improve in its achievement, while lowering the amount of discipline issues and classroom disruptions.

TOMMY SMITH ELEMENTARY SCHOOL (0511)

The location of Tommy Smith Elementary School was originally the homestead of the McCall family and was often an overnight stop for travelers coming down the Marianna Road, now Highway 231. The farm was later converted to a sod farm and was purchased by the Bay County School Board in 1979 for \$245,000. Intended to be a forerunner for future school construction, this 5.8 million-dollar facility opened its doors to students in the fall of 1992. Since that time, the school continues to offer quality educational programs that match the excellence of the building.

The current School Improvement Plan addresses continued improvement in the areas of reading, writing, science, and mathematics achievement through data analysis as well as continued professional development for staff in these critical areas. Tommy Smith Elementary also supports the Florida Positive Behavior Intervention Support Project, an initiative which is also addressed within our School Improvement Plan. A few examples of our many exceptional programs are:

- 1. Professional Development– Tommy Smith seeks to provide multiple and ongoing opportunities for continued growth of staff in teaching reading, writing, math, and science through data analysis.
- Exceptional Student Education Program Varied models of instructional delivery are supported to provide optimum learning experiences for our E.S.E. students in their appropriate setting.
- 3. Quality instruction and student needs are met through Problem Solving/Multi-Tiered Systems of Support strategies in the areas of academics as well as behavior.
- 4. Tommy Smith implements the practice of Professional Learning Communities to promote and enhance teacher cooperation and collaboration and utilizes data driven discussion to make instructional decisions and impact student achievement.

TYNDALL ELEMENTARY SCHOOL (0501)

Tyndall Elementary School is an elementary school with a tradition of excellence, where teachers hold high expectations for themselves as well as students. Being located on Tyndall Air Force Base, Tyndall Elementary has a strong foundation of patriotism and a wide base of parental support. Teachers are flexible in their instruction of the Florida State Standards, using many methods to differentiate to reach all students' learning modalities. The staff believes that every student can learn and then works to create an environment where learning and doing one's best is priority 1! Our school motto is T.E.S.-Taking Education Seriously...NO EXCUSES!!

In January of 2003, Tyndall was recognized as one of the twenty top performing schools in the state by the Florida School Report's Best Practices study. More recently, in April of 2012, Tyndall Elementary was recognized for being in the top 10% of all elementary schools in the state of Florida in the 2011 ranking of Florida schools by the Florida Department of Education. Tyndall Elementary has earned an "A" grade 17 out of 19 years on the School Accountability Report.

Located on a spacious, fenced campus Tyndall offers large play areas and plenty of room for physical education activities. Special programs in art, music, physical education, speech therapy, varying exceptionalities, ESOL, and gifted are offered.

WALLER ELEMENTARY SCHOOL (0251)

Waller Elementary School is located in an extremely rural area in northern Bay County. Distance, community demographics/socio-economics, and road conditions definitely inhibit parent and community involvement. However, Waller Elementary School is the hub of the surrounding community and various events (during school/after hours) throughout the school year are routinely congested with parents, students, and staff members. These events focus on academics, attendance, and parent/community involvement. The school's enrollment fluctuates between 450-500 students from Pre-Kindergarten through the fifth grade. Approximately 95 percent of the students are white, 2 percent African American, and the remaining 3 percent of the population are represented by Hispanic, Multiracial, and Asian students. Historically, Waller Elementary has a relatively high mobility rate each year and has risen during the 2017-2018 school year. At this time, 100 percent of the students at Waller Elementary School are provided free breakfasts and lunches. Similarly, as an economically disadvantaged community, Waller receives Title I funds to supplement and enhance academic opportunities for our students.

Although Waller Elementary School encourages students to be academically responsible and successful, there is an extremely strong emphasis placed upon the development of self-motivated individuals who are knowledgeable, responsible, and caring school citizens. Academic achievement is extremely important, but Waller Elementary School strives to develop well-rounded students as a whole. Overall, the school considers itself a community of leaders and learners. Continuously throughout the school year, students have opportunities to demonstrate their leadership skills through collaborative groups, clubs, and campaigns. They are learning to be responsible for their own academics, behavior, and attendance. In addition, they demonstrate and document their knowledge and responsibilities through maintaining individual data notebooks in which they self-monitor themselves and their attainment of both short and long-term goals. The school's faculty and staff facilitate and support shared decision-making with the students and create ownership and buy-in by allowing students to have a "voice" within the school and classrooms. In addition, the school's administrative team considers instructional leadership a high priority and focuses on empowering high-quality teachers to meet the individual needs of each student through differentiated and data-based instruction. Accordingly, leadership and high academic expectations are evident throughout the school.

Recent emphasis on the effects of attendance and behavior on academic achievement have led to the development of School Improvement Goals and strategies with the intent to ultimately improve the overall effectiveness of the school. Routinely, Waller Elementary School celebrates accomplishments in regards to behavior, attendance, and academics quite often through a variety of methods, from leadership rallies to grade level, classroom, and individual incentives. The family atmosphere at Waller Elementary School is obvious and everyone, from students and families to staff, who become a member of the Waller Family, is a Wildcat for life!

WEST BAY ELEMENTARY SCHOOL (0262)

West Bay Elementary is a school that has a heart for its children. Teachers at West Bay Elementary are committed to serving the needs of all their students by delivering standards based curriculum where student engagement is valued and actively pursued. We believe that all children can achieve at high levels. Our School Improvement goal encapsulates our belief: "Our students will achieve high levels of individual success both academically and in life." Additionally, our unofficial motto reflects our commitment to the welfare of all students: "Every student, every day, by name and by need".

To capitalize on the interests of students and foster high levels of engagement, West Bay is committed to being a STEAM (Science, Technology, Engineering, Arts, and Mathematics) school. We have implemented a STEAM lab where children do experiments, carry on project based learning activities, and receive enrichment and extensions to their classroom experiences. Our location near West Bay and the Intracoastal Waterway makes outdoor classroom experiences convenient and relevant for our students and teachers alike.

Title I funding is enhancing West Bay's abilities to provide a comprehensive educational experience for all our students where we are able to meet each student's individual needs through core instruction, targeted intervention, and enrichment activities. Parent involvement is proven by research to be a strong component of a high performing school. Our Parent Liaison works to strengthen the ties between the students' homes and the school and emphasize the importance of attendance and parent involvement in the educational experience.

Leadership within the school knows that research has revealed critical elements that must be present in schools for them to experience success, and these elements are emphasized and held as expectations for all teachers and staff. Research shows that schools with involved families, effective leaders, collaborative teachers, a supportive environment, and ambitious instruction are far more likely to be successful than schools who do not embrace these elements. We are continually creating this environment in our school and self-assessing as to where we focus moving forward. We are striving to enable our students with opportunities to achieve their maximum potential.

DEANE BOZEMAN SCHOOL (0541)

A necessary introduction to Deane Bozeman School must begin with a summary of our stakeholders' perspectives of quality education. They maintain that education plays a major role in the success of each individual. Therefore, the best education possible for each student is our goal. In achieving this, each learner's learning style and learning needs must be recognized and addressed by all stake holders. Ultimately, the responsibility and the accountability for delivery and internalization of all curriculum experiences are shared among educators, students, and parents. This philosophy is reflected in our statement of beliefs and our mission statement:

Beliefs Statement:

We believe that each child is a unique individual with potential that can be accentuated and realized with sound, quality education. This education is a product of teachers, parents, and the learner working cooperatively to develop innate human potential. We believe that effective decision making and policy development will provide the diverse strategies, methods, delivery, setting, and personalities that address each child physically, emotionally, socially, and intellectually.

Mission Statement:

In cooperation with students, parents, and community members, our mission is to produce life-long independent learners. All students will be engaged in a rigorous curriculum through a disciplined and supportive environment that prepares them for college and career success in a diverse global society.

The Deane Bozeman School was established in August of 2000 to serve as a unique learning center for Pre-K through eighth grade students and as a community hub in the northern and semi-rural area of the school district. This area is presently experiencing steady development and will see many changes in the near future. Bozeman is very proud of its service to its students and community. Bozeman continues to expand its academic programs and course offerings to ensure that all students have options and opportunities. Bozeman now integrates Pre-K - 5 and 6-8 and 9-12 programs in one facility serving approximately 1200 students. 2006-07 was our first year of graduating a class of grade 12 students. We have had the privilege of starting several traditions with that event. Approximately sixty-five percent of our elementary, middle, and high school students qualify for the free/reduced lunch program. This reflects the socioeconomic status of the community.

Technology plays a vital role at Bozeman. Long term plans and financial outlay were made to utilize the most current technology with our infrastructure and curriculum software. Management software was purchased that allows the control of all computers from a central location. Site licenses for many curriculum applications were and will continue to be purchased. Meeting teacher and student technology needs of the present and the future are a priority.

Full SACS accreditation for grades Pre-K -8 was awarded and, since becoming a full High School, we are now accredited for all 14 grade levels, Pre-K-12. Data from FCAT testing and progress monitoring assessments are used to identify students needing a more intensive curriculum to meet the achievement goals for reading and

math. We have a school-wide literacy committee and intensive reading classes for Level I and II readers. Plans are focused on the full incorporation of the new Florida Standards. These standards place great emphasis on higher order thinking and problem solving skills. The Florida Standards will shift our approach to teaching, but continuous assessment of student progress will continue to guide instruction.

The following programs/activities will be needed to achieve the proposed improvement plans at Bozeman:

* A strong elementary reading program will utilize the McGraw-Hill Wonders Reading Series and will be balanced with additional instruction in phonics, writing and spelling. SRA curriculum will be supplemented into general curriculum as MTSS intervention.

* Reading incentives, including Accelerated Reader will challenge students to read more. The media center will house the entire Accelerated Reader Library (including software). Accelerated Reading activities are supported and partially funded by the School Advisory Council. District textbook funding will provide a reading library using content area novels with guided reading for grades 6-12. Additionally, community volunteer efforts contribute funds for the AR program.

* Our goal for the 18-19 school year will be to offer inclusion classes at all levels. Students with disabilities will be placed in age-appropriate classrooms with specialized instruction and supports as determined by their IEP. ESE services will be provided within the context of the general education curriculum and class activities. A comparable reading requirement will provide remediation for all middle school students at Levels I and II, and will become a part of our student "Success Plan". Highly qualified teachers will incorporate best practices allowing all students to reach their mastery level.

* Writing instruction will be embedded in all core courses and electives where appropriate. Language Arts instruction will be strengthened by the utilization of supplemental items and will augment preparation for FCAT writing.

* Math instruction will focus on new Florida Standards and EOC readiness. It will spiral in design, providing consistent practice in mastery skills. The currently adopted math textbooks will be supplemented with diagnostic and practice tests. Appropriate manipulative for primary grades will support the math curriculum.

* Math instruction will also be served in an inclusion model for elementary students will target students performing below grade level. Middle school students scoring at Levels I or II on the FSA or diagnostic assessments will be placed in MTSS process to receive research based interventions.

* Science and Social Studies instruction will focus on incorporating writing and reading strategies during instruction.

* The ESE staff will consult and collaborate with the mainstream teachers regularly. To serve part-time ESE students a resource pull out program will continue. Varying exceptionalities classes will provide instruction for full time ESE students.

Additionally, a self-contained EMH class with a functional level curriculum will continue.

* A character education plan is used to address the school safety goal in the School Improvement Plan. School safety is enhanced with a computerized security camera system.

* The schedule will include staggered starting times. The elementary school day will be 7:30 AM- 2:00 PM. The school day for grades 6-12 will be 9:00 AM- 3:30 PM. This schedule allows elementary students to be segregated from older students during transportation, breakfast, and before class begins. Our campus is "closed" for lunch (high school students).

* Bozeman participates in a complete high school athletic, band and music program. Additionally, the athletic facilities host athletic events for other organizations. Elective classes that meet high school graduation requirements are offered.

• A volunteer network has been established through our elementary classes and middle and high school booster organizations and other clubs. These groups promote community participation in our school program.

C. C. WASHINGTON ACADEMY (0591)

C. C. Washington Academy was established by the Superintendent and Bay County School Board to better accommodate the individual needs of middle school students who were not experiencing success in the traditional middle schools. The students were not successful due to academic needs, attendance issues, and non-compliance to school rules. The sixth through eighth grade students from all over Bay County are admitted through a referral process from their zoned middle school. The demographic make-up includes 60% white, 30% black, and 10% other with a 100% free/reduced lunch rate.

The mission of C.C. Washington Academy is to offer "At Promise" students the opportunity to succeed in an academic environment. The primary focus is to work with all stakeholders to provide these students with the tools necessary to better prepare them for success in high school, postsecondary education, and /or the workforce. The students will receive a unique, quality education, smaller class settings, service learning opportunities, integration of technology, and the opportunity to participate in the credit recovery program as allowable.

C. C. Washington Academy is named in honor of Mr. Calvin Carlton Washington. Mr. Washington, community leader and esteemed Principal of Rosenwald High School served the school for 20 years. In addition, he became the President of Rosenwald Jr. College in 1958 until its merger with Gulf Coast State College. C. C. Washington Academy will be housed on the historic campus of Rosenwald High School near Masslina Bayou in the Panama City Glenwood area.

MARGARET K. LEWIS SCHOOL IN MILLVILLE (0281)

Margaret K. Lewis School, also known as MKL, is a special purpose school serving the educational needs of student's ages 3 to 22 years of age. Approximately 165 students attend MKL and they all qualify for Exceptional Student Education programs with services identified as Intellectual Disabilities, Autism Spectrum Disorders, Visually Impaired, Hearing Impaired, Developmentally Delayed, and Speech and/or Language Impaired. In addition, many students also receive Occupational and/or Physical Therapy. These students require intensive instructional support to benefit from the educational program. The required staff to student ratio is 3:1 with some students needing an even lower ratio to successfully implement their educational programs.

In addition to the lower staff to student ratio, programs and services available to our students are a functional academic curriculum using the Florida Standards through Access Points and Next Generation Standards, and community-based instruction (CBI) including vocational and pre-vocational training. A full-time behavior analyst and nursing staff are employed at MKL to assist with implementation of students' Individual Behavior Intervention Plans and/or Health Care Plans. All students attending MKL receive specialized transportation.

In partnership with families, Individual Education Plans are developed for each student and alternate assessments are used to monitor student achievement. At MKL, we believe all students can learn when provided with the appropriate curriculum and supports.

Mission Statement: Margaret K. Lewis School in Millville, in cooperation with families and the community, will effectively educate and empower each student to achieve an independent, purposeful, and fulfilling life.

ST. ANDREW SCHOOL (0241)

St. Andrew School is a Title I, special center school for Pre-Kindergarten through fifth grade students who have been identified as having behavioral and/or emotional challenges. Students at St. Andrew School come from all areas of Bay County. They are referred from their home school and considered eligible for programs at St. Andrew School when their behaviors consistently interfere with the academic environment to a point where learning is no longer possible with the implementation of basic behavioral interventions. The Interventions necessary for successful learning are more intense than those that can be provided in a regular classroom setting.

The mission of St. Andrew School, in partnership with our families and the community, is a commitment to provide a safe learning environment that promotes each child's social/emotional and academic development through positive behavior supports and research-based practices.

There are two similar, yet unique programs at St. Andrew School. The main program focuses on students identified with disabilities where challenging behaviors are at the forefront. The environment at St. Andrew School for this group is structured to meet the unique needs of each individual student. Every student has an educational plan designed according to identified levels of social, academic, and emotional development. Each student also has an Individual Positive Behavior Intervention Plan (BIP). The alternative program provided is called GATE (Granting Alternatives to Expulsion). The GATE program is designed for students who have been alternatively placed by the Superintendent from their home school for disciplinary reasons or in lieu of expulsion. The amount of time the student spends at St. Andrew in the GATE classroom is determined by the Superintendent. While the students are assigned to GATE, they will participate in their grade level academic program and follow a levels system curriculum. The levels system will allow these students to develop classroom behaviors and social skills that will allow for a successful transition back to their home school unless it is determined that the student is need of special education services through the MTSS process.

Each day every student receives a "home note" from their teacher. This affords students and families the opportunity to monitor daily progress. Parent signatures on the home notes ensure regular communication between the home and the school. Parents are also highly encouraged to check the Parent Portal on a regular basis.

Each classroom at St. Andrew School is staffed with a teacher and a paraprofessional. The number of students per class is kept low to ensure that students receive ample individual attention. All staff members are trained on the implementation of our school wide positive reinforcement system titled, PAWS [Positive Attitudes Work at St. Andrew School]. All staff are trained and updated yearly in verbal and physical crisis management techniques through Non-violent Crisis Intervention Training, to ensure a safe learning environment. Should a physical restraint be necessary to employ for the safety of the child and/or others in the vicinity, a parent or guardian will be phoned on that day and all attempts will be made to notify the custodial adult of a physical control.

PAWS is a school wide positive motivational system. Privileges are earned by demonstrating positive behaviors which are respectful, safe, and reflect appropriate problem solving skills. Targeted behaviors are tracked on point sheets which are individualized according to the goals specified on each child's educational plan. The positive reinforcement system provides a consistent continuum of rewards and consequences. St. Andrew School has been recognized as a model school by the Florida Positive Support Project for the past ten years.

NEW HORIZONS LEARNING CENTER (0531)


New Horizons Learning Center is designed as a positive learning environment in which every student can experience success. Our partnership with parents, professionals, various businesses, and the community provides support for achieving high standards through an integrated curriculum which includes academics, social, emotional, pre-vocational, and on-the-job training opportunities.

Mentors from a wide spectrum of our community provide support through regular contact with selected students. These role models provide encouragement, individual attention, and remediation/tutoring for our students.

Our students have access to a computer lab where they learn the basics of computer applications that will serve them in later years. We also have a class that works with our "Tiger Talk" internal broadcast television network to provide daily information to our student body.

Targeted students participate in stress/anger management groups and Rational Emotive Therapy groups conducted by one of our two Social Workers. Our Social Workers provide support and assistance to our families in need through their many contacts with community agencies.

Any occasion to enhance, motivate, and improve the day to day lives of our students is explored, affording them optimum opportunities to be successful not only at New Horizons Learning Center, but in life itself.



Project	Project Description	Page
Number	Project Description	Number
0004	TEACHER LEADERSHIP SUPPLEMENTS	1
0005	CLASS SIZE REDUCTION - CHARTERS	1
0007	RETIREMENT INCENTIVE BONUS	1
0010	BOARD APPROVED ADD-ON UNITS	1
0011	DJJ SUPPLEMENTS	1
0012	LOW PERFORMING SCHOOLS	2
0014	ROSENWALD ALLOCATION UNITS	2
0015	IN-SCHOOL SUSPENSION PARA'S	2
0016	CC WASHINGTON ALLOCATION UNITS	2
0019	DISTRICT COMMUNICATIONS	2
0020	PERFORMANCE PAY FOR LEARNING GAINS	2
0021	SCHOOL BUDGET SUPPLEMENTS	3
0022	GRADE CHAIR SUPPLEMENTS	3
0039	TRANSPORTATION - CHARTERS	3
0040	TRANSPORTATION	3
0041	SCHOOL EXTRACURRICULAR TRAVEL	4
0060	MAINTENANCE	4
0080	STADIUM MANAGEMENT PROJECT	5
0100	SCHOOL BOARD	6
0101	DISTRICT UNEMPLOYMENT COMPENSATION	6
0104	DIGITAL CLASSROOMS - CHARTERS	7
0105	DIGITAL CLASSROOMS	7
0106	MENTAL HEALTH ALLOCATION	7
0120	DISTRICT SUPERINTENDENT	7
0130	PROPERTY INVENTORY	8
0140	INTERNAL ACCOUNTS AUDITOR	9
0150	EXEC DIR OPERATIONAL SUPPORT SVCS	9
0151	COURIER OPERATIONS	9
0166	DEPUTY SUPERINTENDENT	9
0199	STATE READING - CHARTERS	10
0200	ASSISTANT SUPERINTENDENT TEACHING & LEARNING SVCS	10
0202	MKL ALLOCATION UNITS	10
0204	ESE SUMMER SCHOOL	11
0205	SAI FUNDS - CHARTERS	11
0207	ACADEMIC FAIRS & COMPETITION	11
0210	STATE READING ALLOCATION	11
0212	SUMMER SCHOOL GUIDANCE COUNSELOR SVCS	12
0214	SCHOOL BASED SUMMER SCHOOL	12
0215	SUMMER INITIATIVES TRAINING/PLANNING	12
0216	READING TRAINING	12
0217	MIDDLE SCHOOL INITIATIVES	12
0219	HOSPITAL/HOMEBOUND SERVICES	12
0220	SPRINGFIELD REMEDIATION	13
0221	IMPLEMENTATION OF STATE INITIATIVES	13
0222		13
0223	MULTI-TIERED SYSTEM OF SUPPORT (MTSS)	13
0224	ASSESSMENT TOOLS AND SUBSTITUTE EXPENSES	13
0226		13
0227		14
0228		14
0229	CHERRY STREET REMEDIATION	14
0230	INSTRUCTIONAL MEDIA RESOURCES	14
0233	SOUTHPORT REMEDIATION	14
0234	CEDAR GROVE REMEDIATION	14
0236	WALLER REMEDIATION	15

0240	EXTRACURRICULAR OFFICE	15
0262	PUBLIC SCHOOL CHOICE	15
0263	ESE THERAPISTS	15
0264	ESE EXTERNAL CONTRACT THERAPISTS	15
0266	FTE/ESE PARAPROFESSIONALS	15
0268	DIRECTORS K12 & ADULT INSTRUCTION	16
0269	DIRECTOR OF ESE	16
0270	DIRECTOR OF STUDENT SERVICES	16
0272	E-TECHNOLOGY	16
0273	ELEMENTARY ESE ALLOCATION	16
0300	EXEC DIR-H/R & EMPLOYEE SUPPORT	17
0320	MIS -TECHNOLOGY & INFORMATION	17
0322	MIS-MAILROOM	18
0324	MIS-SITE BASED TECHNICIANS	18
0325	MIS- TECH REPLACEMENT	18
0326	MIS-MAINTENANCE	18
0352	SCHOOL & COMMUNITY RELATIONS	18
0400	BUSINESS OFFICE	19
0400	BAY DISTRICT WAREHOUSE	20
0410	PURCHASING OFFICE	20
0420	FINANCE OFFICE	20
0430	PAYROLL OFFICE	21
0450	FACILITIES	21
0450	EXEC DIR- BUSINESS & SUPPORT SVCS (CFO)	23
0400	NELSON BUILDING OPERATIONS	23
0475	R.L. YOUNG CENTER OPERATIONS	23
0701	BAY HAVEN ELEMENTARY CHARTER ACADEMY	23
0701	BAY HAVEN ELEMENTARY CHARTER ACADEMIT	24
0711	RISING LEADERS CHARTER ACADEMY	24
0712		24
0713	NORTH BAY HAVEN CHARTER ACADEMY - MIDDLE	24
0731		24
0741	NORTH BAY HAVEN CAREER ACADEMY	25
0751		25
		25
0781	CHAUTAUQUA CHARTER SCHOOL CENTRAL HIGH SCHOOL	25
0782		-
0792 0793	VIRTUAL ACADEMY BAY VIRTUAL	26
0793	BDS COURSE OFFERINGS	26 26
	BUS COURSE OFFERINGS	
0795		26
0801		26
2006		27
2008	ACCESSMENT & ACCOUNTABILITY	27
2009	BDS CTE PROGRAM	27
2010		27
2011		28
2013		28
2015		29
2016	SELF INSURANCE (FUND 110)	29
2017		30
2018	BLOOD-BORNE PATHOGENS	30
2019	SCHOOL RESOURCE OFFICER PROGRAM	31
2021	HIGH SCHOOL REMEDIATION	31
2023	HIGH SCHOOL DRAMA PROGRAMS	31
2025		31
2026	HEALTHCARE CONTRACT	31
2029	SPECIAL OLYMPICS	32
2031	BAND INSTRUMENT REPAIR/UNIFORM	32

2032	SCHOOL AGE CHILD CARE -BAYBASE	32
2037	INSTRUCTIONAL MATERIALS-TEXTBOOKS	32
2041	GULF COAST COLLEGE/STEM COORDINATOR	32
2070	ADVANCED PLACEMENT	33
2071	R.O.T.C.	33
2073	TEEN PARENTING	33
2074	DUAL ENROLLMENT	34
2113	AICE-BAY	34
2129	PLAYGROUND EQUIPMENT	34
2130	CHOIR & BAND EQUIPMENT/REPAIR	35
2131	BAND EQUIPMENT	35
2133	SCHOOL IMPROVEMENT	35
2137	INSTRUCTIONAL MATERIALS SCIENCE	35
2173	ESE DROPOUT PREVENTION	36
2213	INDUSTRY CERTIFICATION	36
2225	FLORIDA SCHOOL RECOGNITION PROGRAM	36
2237	INSTRUCTIONAL MATERIALS LIBRARY MEDIA	36
2273	REGULAR DROPOUT PREVENTION	36
2337	INSTRUCTIONAL MATERIALS DUAL ENROLL	37
2437	INSTRUCTIONAL MATERIALS-ESE APPS	37
2537	INSTRUCTIONAL MATERIALS-CHARTER SCHOOLS	37
2704	SAFE SCHOOLS-CHARTER SCHOOLS	37
2705	DISTRICT SAFETY OFFICERS	38
2706	SAFE SCHOOLS	38
2707	DISTRICT SAFETY & SECURITY MANAGER	38
2708	ADJUDICATED YOUTH-ALTERNATIVE	38
2855	FLORIDA TEACHERS LEAD PROGRAM	38
2928	STATE VPK (VOLUNTARY PRE-K)	39
3XXX	RESERVE APPROPRATION	39
3691	WORKFORCE DEVELOPMENT	39
3751	P.R.O.M.I.S.E. BEHAVIOR PROGRAM	40

TEACHER LEADERSHIP SUPPLEMENTS (0004)

Board approved negotiated supplements for schools to have a leadership team to assist with instruction and school plans.

CLASS SIZE REDUCTION - CHARTERS (0005)

Contract Class Size Reduction is funds budgeted to pay the mandated portion of the Class Size reduction categorical to Charter Schools. In FY 2018/2019 there are 11 schools in this project: Bay Haven Elementary Charter Academy, Bay Haven Middle Charter Academy, North Bay Haven Elementary Charter Academy, North Bay Haven Middle Charter Academy, North Bay Haven Career Academy, Chautauqua Charter School, Palm Bay Elementary, Palm Bay Preparatory Academy, Central High School, Rising Leaders Academy Charter School and University Academy Charter School.

RETIREMENT INCENTIVE BONUS (0007)

This project provides funding for Board policy and negotiated retirement incentive bonus plan.

BOARD APPROVED ADD-ON UNITS (0010)

This project funds any additional units given to the schools beyond the regular school unit allocation that are approved by the School Board. These special units are funded from District Operations funds.

DJJ SUPPLEMENT (0011)

This project is for a special categorical supplement designated for distribution to the county's DJJ centers by 2007 legislation. It is the DJJ equivalent of Class Size Reduction.

LOW PERFORMING SCHOOLS (0012)

Funds in this budget will assist low performing schools to support activities designed to improve their school grades.

ROSENWALD ALLOCATION UNITS (0014)

Project 0014 is required by DOE. Unit Allocations are normally paid from Project 0000, but when a school is considered both an alternative school and a school of choice, a separate project is required to track the administrative and teaching units provided to that school. The units provided to Rosenwald High School are not being duplicated merely relocated to Project 0014 for accounting and tracking purposes.

IN SCHOOL SUSPENSION PARA'S (0015)

This project provides a paraprofessional unit to all middle and high schools for an In-School Suspension (ISS) Program.

CC WASHINGTON ALLOCATION UNITS (0016)

This project provides teaching and paraprofessional units to aid in alternative programs at the middle school level.

DISTRICT COMMUNICATIONS (0019)

This project provides funding for telephone communications for all sites within the District, including Schools, Nelson Building, Maintenance and RL Young Center. In prior years, each facility budgeted and paid telephone communications on an Individual basis. Beginning in fiscal year 2011-12, telephone communications was consolidated at District level by MIS to lower cost.

PERFORMANCE PAY FOR LEARNING GAINS (0020)

This project will be used to fund yearly bonuses for teachers and school based administrators who are selected to move to a qualified school or who already

teach at a qualified school. The bonuses will be paid over the course of the school year. Specific teacher qualifications, learning gain determinations and bonus amounts are outlined in the ABCE contract.

SCHOOL BUDGET SUPPLEMENTS (0021)

Project 0021, School Budget Supplements, is funds set-aside for discretionary supplements or other similar expenditures at a school level. These funds are to be used totally at the discretion of the school principal. In prior years, these funds were actually an add-on portion to the individual School Budgets, project 0001. These funds will still be used by principals as they determine their school's needs for either supplements or any other uses they deem necessary.

GRADE CHAIR SUPPLEMENTS (0022)

A supplement will be provided for teachers at the school site to assume responsibilities of a grade/department/team chairperson. The number of supplements for the school will be based on student enrollments at the individual schools. The formula for grade/department/team chairperson is outlined in the Salary Schedule under "Instructional Extra Pay for Extra Duty Schedule".

TRANSPORTATION - CHARTERS (0039)

This project funds the transportation charter and contract schools that provide their own transportation to their students. In FY 2018/2019, this includes Bay Haven Elementary Charter Academy, Bay Haven Middle Charter Academy, North Bay Haven Elementary Charter Academy, North Bay Haven Middle Charter Academy, North Bay Haven Career Academy, and PCMI.

TRANSPORTATION (0040)

Bay District Transportation Department is committed to providing safe, secure, efficient, professional and timely transportation services to eligible Bay District School students. We support the district's transportation needs ranging from student transportation to and from schools, special needs busing, field trips, athletic sporting competitions, and educational activity trips. As a complement to our primary mission, we take great pride in providing clean, safe, and exceptionally well maintained vehicles. We have a full-service vehicle maintenance facility employing 8 state certified master service technicians and

inspectors. We routinely service and inspect each of the district's 147 school buses and 16 support vehicles for daily use.

Safety is our primary goal and we take tremendous pride in our record. The department consists of 183 dedicated employees ranging from certified mechanics to drivers, paraprofessionals, and administrators. Our buses travel 14,613 miles per day and in excess of 2.5 million miles per year transporting more than 10,000 students per day to and from school.

Our drivers receive annual training opportunities which far exceed the state's minimum required standards for driver in-service. Bus driver candidates must be a minimum of 21 years of age, have a clean driving record, and possess a valid and current Florida Class "B" Commercial Driver's License (CDL) with the appropriate School Bus Driver (S) and Passenger (P) endorsements. They must also pass an extensive criminal background check, meet a physical and dexterity tolerance profile and undergo random, federally mandated and pre-employment drug and alcohol testing.

Transportation continually seeks new and innovative ways to improve transportation services. We operate a computerized routing system which assists in locating and correcting inefficiencies in bus routing while providing accurate and detailed information regarding the location and proper function of our assets. The department utilizes global positioning systems and automatic vehicle locator (GPS/AVL) technology to track locations, provide real-time data for driver effectiveness, and assist with remote engine diagnostics. This allows us to respond quickly to bus breakdowns, initiate rescue services, evaluate response protocols and monitor overall effectiveness of our drivers as we optimize safety efforts. Additionally, buses are equipped with two-way radio devises for centralized dispatch communication and digital DVR video recording surveillance technology to maximize student safety. This technology allows us to keep parents, schools, and district leadership accurately informed of important elements of transportation services.

SCHOOL EXTRACURRICULAR TRAVEL (0041)

This project provides funding for school travel to extracurricular and co-curricular events. These funds are distributed to the school cost centers and are expended by approval of the school principals. However, the allocated funds can only be used for extracurricular activities travel. This project also funds transportation for all district, regional and state competitions for athletics, band, cheerleading, and chorus.

MAINTENANCE (0060)

The mission of the Bay District Schools' Maintenance Department is to maintain the facilities of the school district in a cost efficient manner by performing preventative maintenance and reactive repairs. The Maintenance Department has eighty-five employees divided into five specialized shops. The largest is a Specialty Shop which is responsible for all painting, grass cutting, work control, supplies, warehousing, inventory, locks, keys, block and concrete repairs. The Carpentry Shop performs the structural maintenance on all district facilities. The Electrical; Heating, Ventilation and Air Conditioning (HVAC); and Plumbing shops provide the necessary expertise to repair and maintain the mechanical components of our school facilities.

Bay District School facilities currently occupy approximately four million gross square feet. The HVAC Shop maintains approximately 16,000 tons of air conditioning and heating equipment which consists of 50 chillers, approximately 1200 central heating and air conditioning units and over 100 window units along with approximately 600 tons of refrigeration equipment, maintains 37 networked energy management systems and change over 20,000 filters annually.

The Plumbing Shop maintains over 18,150 plumbing fixtures, approximately 630 water fountains, storm water drainage systems and various irrigation systems. We also maintain 69 boilers (relief valves must be tested every 6 months), 302 water heaters, 520 backflow prevention devices, 49 grease traps, 26 irrigation wells, 31 sewer lift stations, 1 drinking water treatment plant, 2 on-site sewage disposal systems, 1 public swimming pool, pest control services and all the MILES of piping, valves, fittings, sprinklers, timers, pumps, compressors, storage tanks, chemical feed systems, etc. associated with all the systems listed above. In order to maintain <u>all</u> of these systems, the State of Florida requires special certifications and/or licensing.

The Electrical Shop is responsible for the miles of wiring and thousands of light fixtures, switches, receptacles, and other electrical fixtures and equipment throughout the district. We control 80,000 amps of electrical capacity, maintain 8 stationary backup generators and have 4 portable generators for hot spot applications with 5 of the units supplying up to 200 amps 3 phase power. We are also first responders and monitors for all district owned fire alarm systems, perform repairs on all irrigations systems, including 31 lift stations; as well as drinking water well pumps for cost centers without public utilities.

The Maintenance Department currently averages over 1000 completed work orders each month. Our goal is to complete work orders within five working days.

STADIUM MANAGEMENT PROJECT (0080)

This budget funds the maintenance and operation of Tommy Oliver, Mike Gavlak and Bozeman Stadiums along with the lawn maintenance of the Nelson Building. Tommy Oliver, Mike Gavlak and Bozeman Stadiums are used for band activities, football, soccer, and track by our middle and high schools. The stadiums are also used by the community to support fundraising events and other functions. There are five (5) people employed to provide the maintenance and supervision for the stadiums and Nelson Building grounds: Stadium Manager, Turf and Irrigation Specialist, Custodian and two laborers. These employees are responsible for supervising events and maintaining these facilities. They are also responsible for the daily maintenance at Breakfast Point Academy, Jinks Middle School, Surfside Middle School and Merritt Brown Middle Schools' football/soccer fields.

SCHOOL BOARD (0100)

The Bay District School Board asserts a leadership role to achieve the District's mission to educate each and every child to the fullest of his or her potential. Individual Board Members serve as advocates on behalf of students and their schools in the community.

Project 0100, School Board, includes funding to maintain and operate the office of the five elected Bay District School Board Members and their confidential secretary, a 12 month employee. The Assistant to the School Board Members is paid according to Salary Schedule 4, paygrade 50. Retirement and Social Security contributions are funded according to federal and state law, and Group Insurance contributions are funded per School Board policy.

Public official bonds for the School Board Members are required. The chairman and vice-chairman are bonded at a higher amount.

Legal counsel is required by School Board policy. An attorney to act as legal advisor is provided by annual contract. Additional legal services are frequently required to assist the Board Attorney in unforeseen action such as labor disputes, construction litigation, and administrative hearings.

Advertisement of public hearings is paid through object 390. The Board's participation in professional organizations such as Florida School Boards Association is paid through object 730.

In summary, the project supports the work of the five School Board Members in the completion of their duties as constitutional officers of the State of Florida.

DISTRICT UNEMPLOYMENT COMPENSATION (0101)

Employers the size of Bay District School are predominately self-insured for Unemployment payments. This project funds the Unemployment Insurance for all Bay District employees.

DIGITAL CLASSROOMS - CHARTERS (0104)

This project funds the digital classroom allocation for all charter schools. In FY 2018/2019 there are 11 schools in this project: Bay Haven Elementary Charter Academy, Bay Haven Middle Charter Academy, North Bay Haven Elementary Charter Academy, North Bay Haven Middle Charter Academy, North Bay Haven Career Academy, Chautauqua Charter School, Palm Bay Elementary, Palm Bay Preparatory Academy, Central High School, Rising Leaders Academy Charter School and University Academy Charter School.

DIGITAL CLASSROOMS (0105)

This project funds the digital classroom allocation from the state.

MENTAL HEALTH ALLOCATION (0106)

This projects funds the mental health allocation from the state. This allocation was created in FY 2018/19 and all districts were required to complete a plan and submit to FLDOE in order to receive funds.

DISTRICT SUPERINTENDENT (0120)

The Superintendent's Office is the hub of information sharing and decision making. It is critical that this office has the necessary tools to communicate with, and for, the various stakeholders of Bay District Schools. Via constant contact with employees, local and state elected officials and members of the community, the Superintendent's office remains connected to the needs of the district on every level. The Superintendent represents Bay District Schools in a variety of settings and keeps the District connected to a plethora of professional and civic organizations by speaking and volunteering with them regularly. The Superintendent's budget includes the salaries and supplies needed to ensure professional communication with all stakeholders on an ongoing, and regular, basis.

PROPERTY INVENTORY (0130)

PROJECT GOAL AND OBJECTIVE

Florida Statutes Chapter 274 establishes rules for accountability of tangible personal property owned by school boards. The law requires we keep records of and mark tangible personal property. Florida Department of Education, Project Application and Amendment Procedures for Federal and State Programs (Green Book). Education Department General Administrative Regulations (EDGAR) and Other Applicable Grant Regulations. Bay District School Board Policy 6.114 defines property responsibility and accountability in accordance with the district.

The Property Records Department's goal and objective is to comply with these established rules and policies.

MAJOR TASKS

- The district has over 57 million dollars in assets that are defined as tangible personal property. Our department maintains a complete record on each one of these assets, which includes their description, vendor, and purchasing and account information. An annual physical inventory of all tangible personal property is conducted at all facilities.
- Maintain a complete record of all vehicles and their original titles and registrations.
- Maintain a complete record of all portable classrooms (owned or leased).
- Our department maintains the Surplus Property Warehouse. Surplus and obsolete furniture and equipment from all cost centers are brought to our warehouse. We redistribute all usable furniture and equipment back into the school system from this centralized area, in order to utilize the district's property to its fullest potential.
- Property that has been declared surplus to the district's needs is stored at the Surplus Warehouse and sold to the highest bidder at our public auction.

ACHIEVEMENTS

- Better customer service regarding reutilization of surplus furniture and equipment, due to better warehouse facilities and organization.
- Developed a relationship with the community, the Department of Defense and Gulf Coast State College in obtaining their surplus furniture and equipment. We have received donations such as furniture, vehicles, office equipment and supplies valued at several thousand dollars. This relationship with our community has brought tremendous savings to the school district.

INTERNAL ACCOUNTS AUDITOR (0140)

Financial and Program Cost Accounting and Reporting for Florida Schools (Red Book) and School Board Policy require annual audits of all school internal accounts. In addition to auditing school internal accounts, this department trains and assists internal account bookkeepers; reviews each school's monthly bank reconciliations and financial reports, maintains the accounting system for internal accounts, reconciles all school board bank accounts, audits fees collected at Bay Base sites and Voluntary Pre-Kindergarten Extended Day classes, and compiles 1099 data for IRS reporting.

EXEC DIR OPERATIONAL SUPPORT SVCS (0150)

This project funds the office of the Executive Director of Operational Support Services. Included are the salaries for the Executive Director and Assistant as well as supplies required to effectively run this office.

COURIER OPERATIONS (0151)

This project funds two courier positions, one ten-month and one twelve-month; and the operation and maintenance of two courier vehicles. The employees in these positions are responsible for transporting mail, boxes and packages between 41 facilities within the District. They are also responsible for picking up payroll calculations from each site and delivery to the District Office and making small warehouse order deliveries when needed.

DEPUTY SUPERINTENDENT (0166)

This position is responsible for providing direct support to the Superintendent. As a major hub for all school and district operations, this office provides major leadership functions. The following functions are included in the budget for this project: overseeing the District Bargaining Team, which involves training by and membership with the Florida Educational Negotiators; travel and supplements for negotiating team members; travel for FTE meetings and training; and funds for the salaries and supplies for the Deputy Superintendent and staff/departments.

STATE READING- CHARTERS (0199)

This project funds the state reading allocation for all charter schools. In FY 2018/2019 there are 11 schools in this project: Bay Haven Elementary Charter Academy, Bay Haven Middle Charter Academy, North Bay Haven Elementary Charter Academy, North Bay Haven Middle Charter Academy, North Bay Haven Career Academy, Chautauqua Charter School, Palm Bay Elementary, Palm Bay Preparatory Academy, Central High School, Rising Leaders Academy Charter School and University Academy Charter School.

ASSISTANT SUPERINTENDENT TEACHING & LEARNING SVCS (0200)

These monies provide necessary resources for the Assistant Superintendent and the Assistant to the Assistant Superintendent. These dollars fund predominately salaries and general office needs.

MKL ALLOCATION UNITS (0202)

Margaret K. Lewis School in Millville, also known as MKL, is special purpose school serving the educational needs of students ages 3 to 22 years of age. Approximatley 150 students attend MKL and they all qualify for Exceptional Student Education programs with services identified as Intellectual Disabilities, Autism Spectrum Disorders, Visually Impaired, Hearing Impaired, Developmentally Delayed and Speech and/or Language Impaired. In addition, many students also receive Occupational and/or Physical Therapy. These students require intensive instructional support to benefit from the educational program. The required staff to student ratio is 3:1 with some students needing an even lower ratio to successfully implement their educational programs.

In addition to the lower staff to student ratio, programs and services available to our students are a functional academic curriculum using Florida Standards through Access Points and Next Generation Standards, and community-based instruction (CBI) including vocational and pre-vocational training. A full-time behavior analyst and nursing staff are employed at MKL to assist with implementation of students' Individual Behavior Intervention Plans and/or Health Care Plans. All students attending MKL receive specialized transportation.

In partnership with families, Individual Education Plans are developed for each student and alternate assessments are used to monitor student achievement. At MKL, we believe all students can learn when provided with the appropriate curriculum and supports.

Mission Statement: Margaret K. Lewis School in Millville, in cooperation with families and the community, will effectively educate and empower each student to achieve an independent, purposeful and fulfilling life.

ESE SUMMER SCHOOL (0204)

This project funds services for students with disabilities whose IEPs indicate a need for extended school year (ESY). Funds are used to hire teachers, paraprofessionals and therapists, as well as other support personnel and materials required to meet the student's IEP.

SAI FUNDS-CHARTERS (0205)

This project funds the Supplemental Academic Instructional funding earned by Bay Haven Elementary Charter Academy, Bay Haven Middle Charter Academy, North Bay Haven Elementary, North Bay Haven Middle Charter Academy, North Bay Haven Career Academy, Chautauqua Charter School, Palm Bay Preparatory Academy, Palm Bay Elementary School, Central High School, Rising Leaders Academy Charter School, University Academy Charter School and PCMI. Their categorical funding is based on their FTE and State mandated revenue worksheets.

ACADEMIC FAIRS & COMPETITION (0207)

This project supports extra-curricular activities such as Science Fair, History Fair, Math Counts, etc.

STATE READING ALLOCATION (0210)

This project was established by the state legislature to provide funds for reading initiatives K-12. In order to obtain the funds, each district must submit for approval a district Comprehensive Reading Plan (CRP). The funding may be used to hire literacy coaches, provide reading materials, fund the district's Summer Reading Camp and pay travel for reading training. Specific program requirements are dependent on technical assistance from the Florida Department of Education.

SUMMER SCHOOL GUIDANCE COUNSELOR SVCS (0212)

This project funds guidance counselor services for middle and high schools for summer employment to finalize student schedules.

SCHOOL BASED SUMMER SCHOOL (0214)

This project provides school-based funding for operational costs for summer school hosting sites.

SUMMER INITIATIVES TRAINING/PLANNING (0215)

Monies from this budget will be used to support summer activities such as payment for administrative assistants to attend the Superintendent's Summit, inservice training expenses, curriculum development and credit recovery.

READING TRAINING (0216)

Monies in this budget will be used to fund additional Literacy Coaches to assist teachers with implementation of reading initiatives.

MIDDLE SCHOOL INITIATIVES (0217)

This budget funds teacher supplements and/or paraprofessionals needed to provide additional supervision during the morning hours before school begins.

HOSPITAL/HOMEBOUND SERVICES (0219)

Funds to provide instruction to students while on Hospital/Homebound services. The amount needed per year varies depending on the number of students requiring H/HB services.

SPRINGFIELD REMEDIATION (0220)

This budget will be used to support school-based initiatives related to additional instructional time.

IMPLEMENTATION OF STATE INITIATIVES (0221)

Monies from this fund will be used to assist schools in the implementation of state mandates.

ASPIRE ACADEMIES (0222)

This project is designed to further assist students in grades 6th through 8th who need intensive remediation of basic skills in reading, language arts, mathematics, science and social studies. The intent of the program is to allow students an opportunity for remediation so they will be better prepared for high school. Students are selected based on academic performance with priority given to retained and good cause promoted students. Funds are used for staff salaries, classroom supplies, training, etc.

MULTI-TIERED SYSTEM OF SUPPORT (MTSS) (0223)

Monies will be distributed to assist schools with the implementation of Multi-tiered System of Supports (MTSS) and hire Staff Training Specialists (STS) for MTSS.

ASSESSMENT TOOLS & SUBSTITUTE EXPENSES (0224)

These funds will be used to purchase, administer and manage diagnostic assessments in the core content areas K-12.

PATTERSON REMEDIATION (0226)

This budget will be used to support school-based initiatives related to additional instructional time.

OAKLAND TERRACE REMEDIATION (0227)

This budget will be used to support school-based initiatives related to additional instructional time.

LUCILLE MOORE REMEDIATION (0228)

This budget will be used to support school-based initiatives related to additional instructional time.

CHERRY STREET REMEDIATION (0229)

This budget will be used to support school-based initiatives related to additional instructional time.

INSTRUCTIONAL MEDIA RESOURCES (0230)

Instructional Technology & Media Services department supports the district mission by providing a variety of services to assist in translating school improvement initiatives into instructional materials, products and services.

SOUTHPORT REMEDIATION (0233)

This budget will be used to support school-based initiatives related to additional instructional time.

CEDAR GROVE REMEDIATION (0234)

This budget will be used to support school-based initiatives related to additional instructional time.

WALLER REMEDIATION (0236)

This budget will be used to support school-based initiatives related to additional instructional time.

EXTRACURRICULAR OFFICE (0240)

This project funds the extracurricular office, District athletic director supplement and one confidential secretary.

PUBLIC SCHOOL CHOICE (0262)

Monies from this budget will be used to support the School of Choice Program. This budget will be used to purchase the Versatrans software that is needed not only for the School of Choice Program, but also for zoning. Additional monies will be used for salaries, printing of school of choice documents, mailings and other basic office needs.

ESE THERAPISTS (0263)

This project pays the salaries for occupational, physical and speech therapists who provide services to students with disabilities. The student's IEP determines the amount of services needed.

ESE EXTERNAL CONTRACT THERAPISTS (0264)

Monies from this budget are used to pay for contracted services for occupational therapists, physical therapists and speech therapists.

FTE/ESE PARAPROFESSIONALS (0266)

Paraprofessionals that work with students with disabilities are funded from this budget.

DIRECTORS K12 & ADULT INSTRUCTION (0268)

This project is used to support all schools in their efforts toward curriculum reform including implementing instructional strategies that are research based. Although the schools take on the same endeavors, this budget provides funds and necessary staff to further their efforts.

A portion of this budget will be spent on personnel salaries and benefits. This budget also provides funding for meetings that keep the district personnel informed and current on state initiatives.

DIRECTOR OF ESE (0269)

These funds are used to support all programs in ESE that do not receive special funding such as a portion of ESE resource teachers, support clerical personnel as well as an administrator. A portion of the funds are used to support programs for the gifted.

DIRECTOR OF STUDENT SERVICES (0270)

Funds from this budget are used to support Student Services initiatives that are not supported from other funding sources. These programs include: zoning, psychological testing, English Language Learners (ELL), School of Choice, home school, charter schools, virtual school and Multi-Tiered System of Supports (MTSS). Monies are used predominately for salaries as well as general office supplies and zoning program supplies.

E-TECHNOLOGY (0272)

This budget is used to bring technology into the classroom by training classroom teachers to use technology as a teaching tool. Funds will be used to pay for the Teachers on Special Assignment (TOSA positions) as well as district staff. Funds will also be used to support training and in-service.

ELEMENTARY ESE ALLOCATION (0273)

This project will provide funds for additional support to traditional elementary schools to further assist with meeting the needs of students with disabilities, particularly as it relates to increasing the utilization of the inclusion model.

EXEC DIR-H/R & EMPLOYEE SUPPORT (0300)

Recruitment and retention of outstanding employees who are fully committed to providing their best efforts for every student entrusted to their care is the mission of the Human Resources Department.

The supporting services rendered by this office are unique and vital to the total operation of Bay District Schools. Every employee, without exception, must pass through our doors at various times throughout their career – from the beginning of the application process to the conclusion at retirement. Administrators, instructors, and support personnel depend upon employees of the Human Resources Department as a source of information regarding salary, leave, and certification procedures. While these are the major functions of the department; they are, by no means, the only responsibilities of Human Resources. We strive to provide an environment that is professional, yet friendly, in answering questions and providing assistance to all applicants and employees of Bay District Schools.

MIS – TECHNOLOGY & INFORMATION (0320)

Project 0320 provides support for the administrative computing needs required by the district to ensure timely and accurate State Reporting. It provides for operation of the IBM iSeries database complex, network operations, and houses the district's Internet Service Provider (ISP) link to the Florida Information Resource Network (FIRN). In addition, this budget supports the data backbone network that provides for delivery of instructional content to all school sites as well as the labs provided by district Media Services. Backbone support includes all devices, such as routers, switches, and network equipment required to complete the district's instructional delivery mission. MIS is often called upon to respond to events in which schools encounter technical equipment failure, but for which they have no budget to correct. This budget supports these issues to the best level it can within this budget. MIS provides budget for and manages the district technical helpdesk and the network level staffing needed to render the needed level of support. A critical part of any technical mission is the ability to keep technical resources in sync with changes in hardware and software as the market evolves. Project 0320 is key in providing funding for training and staff development in key areas of the technology the district must embrace to complete our charge. The challenge for this budget is the requirement to react to the unknown. Even though we budget for specific items and needs, the nature of our mission forces MIS to respond to events and changes in technology that we cannot foresee. The needs of our user community are constantly changing. The external constraints placed on this budget by changes in educational delivery needs and the impact of market forces require that this budget react in a flexible manner.

MIS - MAILROOM (0322)

The Mailroom project services the Nelson Building Mail Center, and supports receiving and shipping of UPS, Federal Express, and other communications methods. This department administers Bulk Mail postage and shipping for all departments within the building. It is responsible for postage metering equipment, scales and other equipment leases.

MIS – SITE BASED TECHNICIANS (0324)

The Information Services Department is authorized for Thirteen (13) Instructional Network Technicians (1 currently unfilled) to service computers; smart classroom equipment, computerized phone, media retrieval, and public address systems in the district's 40 schools. We will have four teams of technicians, with each school assigned a team. As we hire additional personnel, they will be assigned to a team and a school group, based on the best utilization of resources. The school assignments are based on data from last school year's technology survey.

MIS - TECH REPLACEMENT (0325)

This project funds the purchase of toner and bulbs to maintain smart classrooms.

MIS - MAINTENANCE (0326)

This project supports maintenance contracts, equipment replacement, and service agreements for products purchased to support district telecommunications infrastructure. Software maintenance is included for areas that are not billable to LCI and other funding sources. Typical expenditures are for those items purchased with grant funding for which maintenance contract fees are due. It also covers a portion of school safety and life safety requirements.

SCHOOL AND COMMUNITY RELATIONS (0352)

The School and Community Relations office provides a variety of services to Bay District Schools in order to enhance the image of the public school system, and

support schools and auxiliary departments. Its mission is to proactively engage the community and build positive relationships and understanding with all stakeholders by evaluating the District's public information program and using best practices to establish and enhance an effective public relations plan. The Director of Communications provides community relations point-of-view to District-level decisions, input to the administrative team, and media relations training and professional development for the Board and District staff.

The School and Community Relations office transmits a regular flow of news releases outlining school activities and school district issues, and schedules media availability with the Superintendent, staff and School Board members. The Director of Communications serves as a liaison between Bay District Schools and the news media, driving coverage of significant events by utilizing all media outlets available, as appropriate, to disseminate District news and assists with crisis management when necessary.

Staff recognition events are an important aspect of the internal public relations program since they provide an opportunity to generate goodwill and recognize outstanding performance and dedication to student learning. The Director of Communications fosters community sponsorships so that awards have greater credibility and prestige.

The School and Community Relations office answers phone inquiries, handles complaints, mails information packets, responds to e-mails and messages submitted through the district web site, and handles requests for records.

BUSINESS OFFICE (0400)

The Bay District Schools Business Office performs many ongoing functions, many of which are related directly to budget development, analysis of expenditures, remaining budget and controls. A large portion of the year is spent analyzing the current budget, while gathering data and working to generate the next fiscal year's budget. One major activity is the development of a School Board Approved balanced budget for the entire district, along with supporting documents to communicate all facets of the budget to all interested or necessary stakeholders. Other major activities are: monitoring of allocations and expenditures to ensure School Board Policy is followed with regard to budgeted expenditures and monitoring personnel allocations to ensure School Board allocations and formulas are correctly administered. The Business Office works closely with the Finance, Payroll and Human Resource offices to monitor and report the actual usage of District resources.

District and School Administrators use the analysis and information gathering capability of the Business Office to help handle and/or solve problems as they arise. Aside from the obvious activity of generating and monitoring the budget, the Business Office is always available to help wherever necessary to achieve the District Vision.

The Business Office also has many other varied responsibilities such as: development and maintenance of programs that generate detail personnel reports to aid Human Resources in their weekly audits of personnel position control; development and maintenance of an information system for the ongoing reimbursement of Medicaid expenditures; working at the direction of the CFO, handling many special situations such as OPPAGA documentation requirements or generating detailed reports for District usage.

BAY DISTRICT WAREHOUSE (0410)

The Robert L. Young Warehouse supports the instructional and operational needs of the district through the warehousing and transportation of supplies and equipment, the moving of schools and departments, and by providing delivery services between District schools and locations with more than 60 physical stops. Warehouse personnel is responsible for the logistical oversight of commodities such as school and office supplies, janitorial products, media bulbs and furniture. Personnel also distribute and pickup surplus furniture and equipment; receive, secure and distribute State testing materials; "old text books" pickup District wide with the Media Center Department; obsolete records pickup, storage and destruction; transport of music risers, portable stage equipment and athletic mats as needed; storage and distribution of emergency equipment and supplies during hurricane and other emergency events; and, general moving needs of the schools.

PURCHASING OFFICE (0420)

This project is the budget of the Purchasing Department. The Purchasing Department is responsible for establishing procedures to get the most value for dollars expended, assisting schools and departments in procurement decisions, and ensuring that procurements are made in accordance with applicable state and local rules and policies. We maintain procedures which foster fair and open competition, inspiring public confidence that all contracts are awarded in the best interest of the District. The department staff of five employees seek to utilize technology and sound business practices to help meet the needs of our internal customers - the student and staff of Bay District Schools - and to work closely with vendors who provide the needed goods and services, as well as manage vendors contracts and performance. The General Manager of Purchasing, Contracting and Materials Management is the department head and also has supervisory responsibilities for the District Warehouse and the Property & Inventory Departments. Funding for the Department is provided through the District General Fund.

FINANCE OFFICE (0430)

The Finance Department is involved in a number of activities including, but not limited to the below mentioned tasks. Finance sets up, monitors, closes and reconciles all federal and state grants. This includes monthly reporting to the state, weekly funding requests, as well as detailed closing reports and reconciliations.

The Finance Department is responsible for the payment of all District vouchers for all funds excluding those that are issued out of schools' internal accounts and those issued by payroll. This includes monitoring expenditures to make sure they are in compliance with Board Policy. These payments include utilities payments, travel reimbursements, Debt Service payments and Capital Projects payments, as well as all other vendor payments that require a great deal of verification.

We prepare various monthly and annual reports that include the monthly financial report to the Board and the Annual Financial Report that is transmitted to the state after Board approval. We set up and maintain all account strips and the chart of accounts. We invest millions of dollars of the District's funds that makes thousands of dollars in interest. We wire money on a daily basis. We request all federal funds. We deposit millions of dollars into numerous bank accounts, projects and funds of the District. We provide technical support and training for the financial software. Finance serves as a constant resource for the entire District in numerous capacities involving all of the above mentioned, plus many more. In short we are responsible for spending, investing, monitoring and reporting over \$200 million of District expenditures and revenues each year.

PAYROLL OFFICE (0440)

The payroll department is responsible for the expenditure of approximately \$166.6 million in salary and benefits for employees of the district. This department is responsible for processing payroll checks on a semi-monthly basis for all employees and processes approximately 86,500 payroll checks per year. This department is responsible for the establishment and maintenance of all direct deposit information for district employees, which includes the preparation of the transmittal information for each payroll period.

The department provides explanation, enrollment and updates each employee's deduction records for all group health, dental, vision and life benefits. We also process and remit the monthly billings for all group benefits. We are responsible for the implementation of voluntary payroll deduction authorizations, the enrollment forms, maintenance of files, update employee's records, monitor payroll processing and submit deduction listing and checks to appropriate vendors. We create and submit retirement report and remit monies to the state on a monthly basis.

This department prepares and submits various monthly, quarterly and annual reports for state and federal reporting. We process approximately 5,100 W2's per year.

The payroll department administers the Section 125 or cafeteria plan – this program enables employee contributions for group insurance premiums to be deducted on a pre-tax basis and includes the offering of a health care reimbursement account and dependent care reimbursement account. The department is responsible for enrolling employees, maintaining files, updating employee's records, verifying and processing claim requests and generating the reimbursement checks for the flexible spending reimbursement accounts. Last year, the cafeteria plan saved the district over \$366,500 in contributions and saved its employees approximately \$1,085,200 in taxes.

The payroll department also administers the BENCOR Special Pay Plan and the FICA Alternative Plan (SSARP). These plans provide tax saving opportunities for employees and the School District. The 2016-2017 participation in these plans provided an approximate tax savings to the employees in the amount of \$275,331 and a tax savings to the employer in the amount of \$174,715.

The payroll department works with all cost centers and departments to identify and correct all payroll related expenditures for salary and benefits. We also verify payroll related information on salary and benefits for employees of the district.

FACILITIES (0450)

The facility office manages the capital outlay program, which includes planning, programming, designing, reviewing plans, issuing permits, and inspecting constructing/renovation projects for code compliance, quality control and compliance to plans and specifications. In the coming year, we will complete additions/renovations to several schools and will begin and complete many small maintenance projects.

The funds for activities will come from the general fund and they will go to pay salaries, supplies, travel, and consulting fees for special projects. These activities support the District mission of providing safe and secure facilities conducive to the learning environment and resources to support the learning process.

We are operating under the Florida Building Code and Florida Fire Prevention Code, which requires annual fire safety, casualty and sanitation inspections that identify violations that exist in our facilities. We are responsible for conducting these inspections, correcting the violations and reporting the results to the board and state. We are responsible for coordinating these inspections and correcting the violations.

EXEC DIR – BUSINESS & SUPPORT SVCS (CFO) (0460)

The Chief Financial Officer is responsible for overseeing and coordinating all areas of business for Bay District Schools. Answering directly to the Superintendent and working closely with the Executive Directors, the Chief Financial Officer administers all areas of Budget, Finance, Payroll, Purchasing, and Risk Management issuing informed decisions and/or recommendations on all areas where dollars are either generated or spent. In short, the Chief Financial Officer is responsible for the "Money" -- where it comes from, where it is, where it goes, and how it is spent.

As the central hub for all financial information flowing through Bay District Schools, the Office of the Chief Financial Officer works to inform and aid both District and School level administrators with any business issues. This office provides the financial resources to keep this educational system running smoothly and endeavors to generate any information necessary to aid the Superintendent in remaining completely informed on all pertinent issues.

NELSON BUILDING OPERATIONS (0475)

This project is responsible for meeting the facility needs of the Nelson Administrative Complex. The following areas have been budgeted based on historical data for this building:

- Natural Gas
- Water, sewage, garbage services
- Electricity
- Elevator Operator Fees and repairs
- Copiers and supplies for each floor and/or major functional area
- Custodial services and supplies
- Grounds maintenance supplies

This project insures that the Nelson Administrative complex will be maintained and secure. Additionally, it provides for the payment of utility bills and the necessary equipment and resources to run a facility of this size.

R.L. YOUNG CENTER OPERATIONS (0476)

This project is the budget for the R.L. Young Center building and grounds. It provides funding for the common utility and custodial needs of the Purchasing Department, District Educational Media Center, Property and Inventory Department, District Warehouse and District Safety Manager's offices which are all housed therein.

BAY HAVEN ELEMENTARY CHARTER ACADEMY (0701)

The purpose of this project is to identify and account for revenue earned and paid to Bay Haven Charter Academy. Funds are allocated to this project based on the FTE generated by the school. Funds are released according to the contract with Bay Haven Charter Academy. This project funds the elementary portion of Bay Haven Charter Academy.

BAY HAVEN MIDDLE CHARTER ACADEMY (0711)

The purpose of this project is to identify and account for revenue earned and paid to Bay Haven Charter Academy. Funds are allocated to this project based on the FTE generated by the school. Funds are released according to the contract with Bay Haven Charter Academy. This project funds the middle school portion of Bay Haven Charter Academy.

RISING LEADERS CHARTER ACADEMY (0712)

The purpose of this project is to identify and account for revenue earned and paid to Rising Leaders Academy Charter School. Funds are allocated to this project based on the FTE generated by the school. Funds are released according to the contract with Rising Learning Academy Charter School.

UNIVERSITY ACADEMY CHARTER SCHOOL (0713)

The purpose of this project is to identify and account for revenue earned and paid to University Academy Charter School. Funds are allocated to this project based on the FTE generated by the school. Funds are released according to the contract with University Academy Charter School.

NORTH BAY HAVEN CHARTER ACADEMY- MIDDLE (0731)

The purpose of this project is to identify and account for revenue earned and paid to North Bay Haven Charter Academy. Funds are allocated to this project based on the FTE generated by the school. Funds are released according to the contract with North Bay Haven Charter Academy. This project funds the middle school portion of North Bay Haven Charter Academy.

NORTH BAY HAVEN CAREER ACADEMY (0741)

The purpose of this project is to identify and account for revenue earned and paid to North Bay Haven Charter Academy. Funds are allocated to this project based on the FTE generated by the school. Funds are released according to the contract with North Bay Haven Charter Academy. This project funds the career academy portion of North Bay Haven Charter Academy.

NORTH BAY HAVEN CHARTER ACADEMY-ELEMENTARY (0751)

The purpose of this project is to identify and account for revenue earned and paid to North Bay Haven Charter Academy. Funds are allocated to this project based on the FTE generated by the school. Funds are released according to the contract with North Bay Haven Charter Academy. This project funds the elementary school portion of North Bay Haven Charter Academy.

PALM BAY PREPARATORY (0771)

The purpose of this project is to identify and account for revenue earned and paid to Palm Bay Preparatory Academy. Funds are allocated to this project based on the FTE generated by the school. Funds are released according to the contract with Palm Bay Preparatory Academy.

CHAUTAUQUA CHARTER SCHOOL (0781)

Chautauqua Learn & Serve Charter School is a school serving individuals with disabilities. We use the service-learning methodology to enhance learning, build self esteem and provide service to the community. It is our mission to educate these transitioning students for the world they are about to enter with as much independence as possible. Also, our mission is to educate the world to the needs and strength of the disabled.

CENTRAL HIGH SCHOOL (0782)

The purpose of this project is to identify and account for revenue earned and paid to Central High School. Funds are allocated to this project based on the FTE generated by the school. Funds are released according to the contract with Central High School.

VIRTUAL ACADEMY (0792)

This project funds the district Virtual Instruction Program (VIP), as mandated by the legislature. The VIP provides free virtual school offerings to students in grades K - 12 who meet state-prescribed eligibility requirements.

BAY VIRTUAL (0793)

Bay Virtual School is a franchise of Florida Virtual School providing 6th through 12th grade students with quality teachers, standards-based courses, and instructional support in an online environment. Students can receive credit for coursework and graduate with a regular diploma.

BDS COURSE OFFERINGS (0794)

Bay Virtual School's learning model delivers online content and instruction with support from local contracted teachers for Kindergarten through 12th grade. Students can earn credit for coursework and graduate with a regular diploma.

BVS BLENDED (0795)

Bay Virtual School's blended learning model delivers online content and instruction in a supervised classroom setting in each high school. Students can recover credit through this option or can earn new credit in order to catch up to their graduation cohort. Core content teachers rotate between schools.

PALM BAY ELEMENTARY (0801)

The purpose of this project is to identify and account for revenue earned and paid to Palm Bay Elementary School. Funds are allocated to this project based on the FTE generated by the school. Funds are released according to the contract with Palm Bay Elementary School.

LIMITED ENGLISH PROFICIENCY (2006)

These funds support the federal and state mandated program for educating students who are English Language Learners (ELL). This budget supports paraprofessionals at school sites with high populations of ELL students and translators required for parent meetings. In addition to its personnel support, this budget supplies materials, tests, and software to address the needs of ELL students and parents. Funds are also used for the District's training efforts for teachers ESOL endorsement.

ASSESSMENT & ACCOUNTABILITY (2008)

This budget funds the necessary expenditures for the Student Testing Project. These expenditures include items such as: purchasing of testing materials required by state and district policy, purchase of the profile reports for PSAT, ACT/SAT, substitute pay for teachers facilitating FSA/EOC trainings, training costs associated with state mandated testing, and the salaries for the personnel in the Assessment and Accountability office.

BDS CTE PROGRAM (2009)

These monies will provide funding to support the overall initiatives of the Career and Technical Education Council. The CTE Council was established to maintain autonomy in order to provide clear direction to the Bay District School Board and Gulf Coast State College Board of Trustees in regard to education as it relates to industry needs. These monies will be used to partially fund a CTE Supervisor and other related expenses.

MEDICAID REIMBURSEMENT (2010)

This project pays the District's billing agents and district staff to coordinate the filing for Medicaid reimbursement for services provided by district personnel. Currently, Bay District receives reimbursement for behavioral services, physical therapy, occupational therapy, social work services, nursing services, special transportation, speech and language therapy, and administrative claiming.

PCMI CONTRACT (2011)

The Panama City Marine Institute program services adjudicated youth and regular school youth who are at risk. Additionally, PCMI provides an alternative for students who have been expelled. Both middle and high school students are eligible. Bay District Schools contracts with PCMI to provide educational services for these students.

INTERNATIONAL BACCALAUREATE (2013)

International Baccalaureate is a District Magnet program housed at Rutherford High School. The purpose of the program is university preparation for high school students, with a curriculum that meets international criteria. Funding for IB comes from the state in the form of weighted FTE, based on the number of IB Diplomas received and on the number of individual IB exams that earn a 4 or better on a scoring scale of 1 to 7. Each exam of 4 or better earns .16 of an FTE, and each IB Diploma earns .30 of an FTE. The monies our students earned for the May 2016 exam session will be determined through the IB results which will be released on July 6, 2016. Our earnings typically have ranged from approximately \$175,000 – 225,000 per year. Below is a brief justification for some of the specific budget requests we have made.

- a. The International Baccalaureate Organization has increased our costs annually since 2001. The standard increase since 2007 has been 5% in all categories each year. Additional costs for the upcoming school year will be incurred for our five-year program evaluation and IBO site visit in 2016.
- b. As a result of our Five Year Program evaluation, the IBO has required that we expand our course offerings, including the addition of the IB Theory of Knowledge course over both the 11th and 12th grade years, as well as the addition of a broader selection of IB academic courses to serve a wider population of students.
- c. The results of our evaluation also included a requirement to fund updated materials for our IB science, history, and mathematics courses in 2016-17 to comply with curriculum revisions which have been implemented in the last two years.
- d. Our current enrollment total for the IB Diploma Program in 11th and 12th grade for SY 2016-17 is 165 students. In addition, the total enrollment for the RHS Pre-IB Program in grades 9 and 10 will be 175. As of 2016-17, the total IB student population at Rutherford will represent more than 30% of the entire student body. In addition, we are working to offer IB courses to more and more of our non-Diploma

Program juniors and seniors, increasing access to advanced coursework for an even greater percentage of our student population.

- e. Due to the continued increase in student enrollment, the responsibilities and obligations of the IB Administrative staff will continue to necessitate summer work hours for the IB Coordinator and the office clerk.
- f. With retirements and staffing changes over the last two years, a significant portion of our budget will need to be allocated to train new staff and to keep continuing staff abreast of on-going IB curriculum changes to maintain and build the excellence of our program, as well as to comply with the regulations of the International Baccalaureate Organization.
- g. In accordance with state statutes, a portion of our funds will also be used to assist academically disadvantaged students to help them prepare for more rigorous courses. Specifically, for the 2015-16 school year, we are offering Geometry during summer school for students who are behind in their math progression, as well as supplemental instruction in Spanish.

The funds received by the IB program are used to pay for the exams, IB dues and fees, the required, continuous training for the IB Coordinator and Faculty, office equipment and supplies for the IB office, supplemental equipment and supplies for IB classrooms in accordance with the Florida State Statute 1011.62. With 340 IB students in grades 9-12, the use of the funds earned from exams and diplomas reduces the impact of this expensive program on the school budget of Rutherford High School.

EXTRACURRICULAR ACTIVITIES (2015)

This budget funds athletics, band, chorus, cheerleading and clubs at the middle and high schools. A portion of this funding is allocated to the schools to be expended in the above mentioned areas. This budget funds rental fees for our high school swim and soccer competitive matches and dues for our middle and high school band and chorus programs to participate in the Florida Music Association festivals.

SELF INSURANCE (FUND 110) (2016)

Project 2016 is used to fund our Self-Insurance program each year. This is similar to paying an insurance premium. The Risk Management Department administers these funds to provide liability, workers' compensation and other

types of insurance for Bay District Schools. This does not include any insurance associated with employee benefits, such as health insurance.

MAINTENANCE PECO/LCI (2017)

The mission of the Bay District Schools Maintenance Department is to maintain the facilities of the school district in a cost efficient manner by performing preventative maintenance and reactive repairs.

The Maintenance Department has eighty-three employees divided into five specialized shops. The largest is a Specialty Shop which is responsible for all painting, grass cutting, work control, supplies, warehousing, inventory, locks, keys, block and concrete repairs. The Carpentry Shop performs the structural maintenance on all district facilities. The Electrical, Heating, Ventilation and Air Conditioning (HVAC) and Plumbing shops provide the necessary expertise to repair and maintain the mechanical components of our school facilities. Bay District School facilities currently occupy over four million gross square feet.

Our HVAC Shop maintains over 16,000 tons of air conditioning capacity. The district operates 50 chillers (100-500 ton units), 1,200 central heating and air conditioning units (2-20 tons each) and over 100 window units. Over 20,000 filters require periodic replacement.

Our Plumbing Shop maintains over 18,150 plumbing fixtures, 69 boilers, over 302 water heaters, 31 lift stations, 1 drinking water treatment plant and 1 public swimming pool along with all the associated water and sewer piping.

Our Electrical Shop is responsible for the miles of wiring and thousands of light fixtures, switches, receptacles and other electrical fixtures and equipment throughout the district. We control 80,000 amps of electrical capacity, maintain 8 stationary backup generators and have 4 portable generators for hot spot applications with 5 of the units supplying up to 200 amps 3 phase power. We are also first responders and monitors for all district owned fire alarm systems, perform repairs on all irrigations systems, 31 lift stations and sewer treatment plants as well as drinking water well pumps for cost centers without public utilities.

The Maintenance Department currently averages over 1000 completed work orders each month. Our goal is to complete work orders within five working days.

BLOOD-BORNE PATHOGENS (2018)

This project represents the district's annual obligation for employee blood borne pathogen inoculation expenses.

SCHOOL RESOURCE OFFICER PROGRAM (2019)

The School Resource Deputy Program provides services County wide. School Resource deputies are paid by the Bay County Sheriff's Office (BCSO). This is funded from the Safe Schools categorical funds.

HIGH SCHOOL REMEDIATION (2021)

The purpose of the High School Remediation budget is to provide support at each high school to provide remediation to students that need assistance passing the FSA/EOC exams.

HIGH SCHOOL DRAMA PROGRAMS (2023)

This project provides assistance to drama programs at three high schools that do not have on campus auditoriums. The funds are to be used to provide assistance for cost of production sites of the school's choosing.

INSERVICE EDUCATION (2025)

Florida State Statute requires each public school to develop a coordinated system of professional development. This budget provides professional development for Bay District Schools' Staff. Trainings are based on specific needs identified by each school and a district-wide assessment survey. Input gathered helps identify necessary in-service components to meet the needs of teacher certification, school improvement, ESOL and other state and district initiatives. Monies are used to pay for the cost of training and necessary staff to support the initiative.

HEALTHCARE CONTRACT (2026)

The funds in this project will provide 33 school health technicians assigned to schools to maintain health records, conduct screenings and re-screenings for students and follow-up on immunization exemptions; implement protocol regarding head lice and administration of prescription medications, etc.

SPECIAL OLYMPICS (2029)

This budget supplements travel expenses, substitutes, and awards for Special Olympics.

BAND INSTRUMENT REPAIR/UNIFORM (2031)

This project funds the repair of band instruments that have been purchased by Bay District Schools over the past years. These funds are allocated to each middle and high school based on the total percentage of band instruments at each school. Our middle and high schools have a total inventory of approximately \$1,500,000. This project will provide minimal financial assistance in repairing and maintaining these instruments. This budget also funds the purchase of band uniforms for our high school band programs.

SCHOOL AGE CHILD CARE - BAYBASE (2032)

Bay B.A.S.E. is an after school and full day program for Pre-K through 5th grade students that is funded exclusively by parent fees. Fees paid by parents are used to fund the salaries and benefits for staff members, materials, supplies, and equipment.

INSTRUCTIONAL MATERIALS – TEXTBOOKS (2037)

This project is a portion of the State Instructional Materials Allocation used for funding textbooks throughout the District.

GULF COAST COLLEGE/STEM COORDINATOR (2041)

These monies will provide funding to support the overall initiatives of the STEM partnership program and to provide clear direction to the Bay District School Board and Gulf Coast State College Board of Trustees in regard to a comprehensive plan as it relates to STEM education in Bay County. These monies will be used to partially fund a STEM Administrator and other related expenses.

ADVANCED PLACEMENT (2070)

The funds for the Advanced Placement (AP) Budget (Project #2070) are earned by the students that earn a score of 3, 4 or 5 on each Advanced Placement Test taken while enrolled in an advanced placement class in high school. The tests are given in the spring; scores are received in late summer or early fall. The amount of funding is allocated to the high schools as per Bay District School Board Policy. These funds are used at the school level for the support and enhancement of the advanced placement classes. Expenditures include the purchase of the advanced placement tests, required training for teachers of advanced placement courses, and materials and equipment needed to support the advanced curriculum. The budget submitted is only a projection based on the funding received in the 17-18 school year.

R.O.T.C. (2071)

R.O.T.C. is a project that pays the salary and benefits of the personnel who run and administer the R.O.T.C. program at each of the four (4) high schools and at Deane Bozeman School. Bay District Schools pays all the salary and benefits from this project and the U.S. Military reimburses the district for one-half ($\frac{1}{2}$) of the salary expense.

TEEN PARENTING (2073)

Teen Parenting serves those young women who are pregnant or are teenage parents. This program allows the student to enroll at Rosenwald High School to receive parenting classes, counseling, and special support during her pregnancy and, at the same time, continue her regular education. Upon completion of the Teen Parenting Program and delivery, the teenage mother may bring her baby to receive free childcare services at Rosenwald Childcare Center located on the campus of Rosenwald High School.

In doing so, the student has the option of re-enrolling in her home school or continuing her education at Rosenwald while her baby is receiving childcare from 0-5 years of age. The childcare program is supported by the Teen Parenting Program.

Transportation of the mom and baby is the responsibility of Bay District Schools.

DUAL ENROLLMENT (2074)

Dual Enrollment allows high school students an opportunity to enroll in postsecondary courses and receive both high school and postsecondary credit. Current legislation requires the school district to pay the standard tuition rate per credit hour for each student enrolled at the postsecondary institution. The funds in this project will provide funding for payment of these Dual Enrollment course tuition fees.

A I C E-BAY (2113)

Bay High School, in partnership with the University of Cambridge, Cambridge, England, is the home of the first Advanced International Certificate of Education (AICE) program in the United States. AICE is an international pre-university program featuring courses written specifically as preparation for honors programs at university. Academically able students follow a flexible, broadbased two year curriculum in the junior and senior years with a Pre-AICE program for freshmen and sophomores. In an effort to better prepare students for the AICE Program, Bay High School has formed a partnership with Jinks Middle School, which is the feeder school to Bay High. Jinks is a Pre-AICE Cambridge School and both schools work collaboratively with each other in the areas of student achievement and teacher development. Teachers are trained and certified by the University of Cambridge. The AICE Diploma, a graduation option, is awarded on the basis of examination scores and course work performance in seven full-credit AICE courses in the following subject areas: Math and Science, Languages, and Arts and Humanities. Students earning the AICE Diploma are awarded 30 hours of college credit. Students can earn individual certificates for each subject passed. Students not earning the full AICE Diploma still graduate under the AICE curriculum option.

The AICE Diploma automatically qualifies students for the Bright Futures Florida Academic Scholars Award and advanced standing in universities throughout the world. The Bay High School AICE Program has been awarded the Cambridge International Fellowship Centre in recognition of the close relationship between the program and the University of Cambridge. The program, which encourages high academic standards and provides an ideal basis for study at the university level, has an enrollment of approximately 375 advanced academic students.

PLAYGROUND EQUIPMENT (2129)

Funds used to ensure district owned playground equipment is maintained in a safe manner following guidelines provided by the U.S. Consumer Product Safety Commission. Maintenance and repair including proper surfacing requirements

are included. Playground equipment deemed to be beyond practical repair is scheduled to be replaced with new age appropriate play structures.

CHOIR & BAND EQUIPMENT/REPAIR (2130)

Funds used for the repair, servicing and sanitation cleaning of band instruments, replacement of instruments beyond repair. Additional purchases of needed instruments and equipment. Cleaning of band uniforms and choir attire for health and cleanliness requirements. Replacement of worn out band and choir attire and additional uniform purchases to support the growth of band programs.

BAND EQUIPMENT (2131)

This project funds the purchase of band instruments for our middle and high schools. The band instruments purchased are instruments that are needed for proper instrumentation. The type of specialty instruments that are purchased include: tubas, concert oboes, bass drums and other instruments that are not normally purchased by students.

SCHOOL IMPROVEMENT (2133)

If Discretionary Lottery dollars are received from the state, funds are used to implement the school's improvement plan. Funds allocated to the school are based on the number of students enrolled at the school and are under the direction of the School Advisory Council. Additional funds are used at the district to further research, training, and the purchase of materials for district improvements, as well as pay School Accreditation fees.

INSTRUCTIONAL MATERIALS SCIENCE (2137)

This project is a portion of the State Instructional Materials Allocation, which is the result of F.S. 236.122. The instructional materials department handles all orders for schools and monitors current state standards. This project funds consumable and supplemental material for science and science related subjects.

ESE DROPOUT PREVENTION (2173)

Monies from this budget are used for job coaches to work with students with disabilities as well as other dropout prevention activities.

INDUSTRY CERTIFICATION (2213)

Students enrolled in Career Technical Education courses have the opportunity to take national industry certification exams that correlate to the course curriculum. If students pass the exam and earn the certification, upon graduation, additional FTE funding is generated for the program. The funding is received in the year following the student's graduation.

FLORIDA SCHOOL RECOGNITION PROGRAM (2225)

The School Recognition Program is a state mandated program recognizing schools that are achieving and showing improvement. All of Florida's public schools received report cards with grades on an "A" through "F" scale. The program recognizes schools that have improved at least one letter grade or received an "A" for the 2017/2018 school year. Recognition funds can be used by a school for non-recurring bonuses to the faculty and staff, non-recurring expenditures for educational equipment and materials, or hiring temporary personnel to assist in maintaining and improving student performance.

INSTRUCTIONAL MATERIALS LIBRARY MEDIA (2237)

This project is the result of F.S. 1006.40. This allocation provides for growth and maintenance needs and is distributed based on FTE. The Library Media allocation is provided to every school media center. This allocation supports the Florida Sunshine State Young Reader program and Florida Teens Read program supported by Department of Education and Florida Association of Media in Education. Funding is also used to handle all media center orders for schools to meet the state standards and curriculum objectives for the District.

REGULAR DROPOUT PREVENTION (2273)

These funds are allocated to high schools to help support their programs for atrisk students. Each school individualizes their expenditures based on the needs of their population.

INSTRUCTIONAL MATERIALS DUAL ENROLLMENT (2337)

This project is a portion of the State Instructional Materials Allocation, which is the result of F. S. 236.122. The instructional materials department handles all orders for schools and monitors current state standards. This project was first funded in FY 2008/2009 and related to Dual Enrollment Materials. The instructional materials office maintains some Dual Enrollment books which are checked out to dual enrollment students.

INSTRUCTIONAL MATERIALS-ESE APPS (2437)

This project is a portion of the State Instructional Materials Allocation, which is the result of F. S. 1011.67. The Instructional Materials department handles all orders and monitors current state standards. This project funds instructional materials for Exceptional Student Education.

INSTRUCTIONAL MATERIALS-CHARTER SCHOOLS (2537)

This project funds the instructional materials allocation for all charter schools. In FY 2018/2019 there are 11 schools in this project: Bay Haven Elementary Charter Academy, Bay Haven Middle Charter Academy, North Bay Haven Elementary Charter Academy, North Bay Haven Middle Charter Academy, North Bay Haven Career Academy, Chautauqua Charter School, Palm Bay Elementary, Palm Bay Preparatory Academy, Central High School, Rising Leaders Academy Charter School and University Academy Charter School.

SAFE SCHOOLS-CHARTER SCHOOLS (2704)

This project funds the safe school allocation for all charter schools. In FY 2018/2019 there are 11 schools in this project: Bay Haven Elementary Charter Academy, Bay Haven Middle Charter Academy, North Bay Haven Elementary Charter Academy, North Bay Haven Middle Charter Academy, North Bay Haven Career Academy, Chautauqua Charter School, Palm Bay Elementary, Palm Bay Preparatory Academy, Central High School, Rising Leaders Academy Charter School and University Academy Charter School.

DISTRICT SAFETY OFFICERS (2705)

This program provides police officers as SRO's for the elementary schools. The funding in this project pays for the weapons, uniforms, supplies and fuel for the District police vehicles while working at the elementary schools.

SAFE SCHOOLS (2706)

This is money set aside to provide a safer learning environment for our students. This project is funded by the District as part of our goals established by the Superintendent and Board Members.

DISTRICT SAFETY & SECURITY MANAGER (2707)

The District Safety and Security Chief coordinate and administer all District emergency management issues. This office also provides for duties related to badges, fingerprinting and background checks. The District Safety and Security Chief serves as the District Contact and public liaison for emergency incidents. The District Safety and Security Chief is the Chief of the Districts Police Agency. The District Safety and Security Chief will coordinate the varied components of the District safety and security plan including: safety planning, safe facilities, safety equipment, safety programs and curricula, safety issues relating to discipline policies and code of student conduct, safe school climate and community outreach.

ADJUDICATED YOUTH – ALTERNATIVE (2708)

Funds are used to support programs for adjudicated students by funding materials and personnel.

FLORIDA TEACHERS LEAD PROGRAM (2855)

The Teacher Lead Program is State Categorical program setup to get funds into the hands of teachers for the purchase of discretionary classroom supplies. Funds are allocated by prorating the amount appropriated among all districts based on each district's proportion of the statewide total number of unweighted FTE students.

STATE (VPK) VOLUNTARY PRE-K (2928)

Florida's Voluntary Prekindergarten Education Program or VPK is a free education program that helps 4 (four) year old children be ready for success in kindergarten and beyond. The program builds a strong foundation for school using educational materials that are geared to various stages in a child's development. VPK supports family education and involves the parents in their child's educational progress. Children who attend high-quality preschool do much better when they get to kindergarten, and this makes an enormous difference for their later success.

RESERVE APPROPRIATION (3XXX)

These funds are reserved appropriations for specific named purposes and include project 3000 (Reserve Appropriation), project 3002 (Therapy & Diagnostic Center/Janitorial), project 3003 (External Audit), project 3074 (Reserve for McKay Scholarships), project 3076 (Reserve for Health Insurance), project 3078 (Reserve for FTE Audit Adjustments), project 3079 (Class Size Reduction Plan) and project 3081(Reserve for proration).

WORKFORCE DEVELOPMENT (3691)

This project is for adult Workforce Development classes at Tom P. Haney Technical Center. The project includes costs associated with salaries, benefits, materials and supplies, utilities, and other operating costs. This allocation is the amount received by the District from the DOE based on performances and enrollment of adult students.

The total Workforce Development allocation for Haney Technical Center for the 2018/2019 fiscal year is \$2,789,444. This represents approximately 1% increase from the previous year.

PURPOSE

The purpose of the Workforce Funds is to provide educational activities that will increase:

• The employment, occupational attainment, and retention and earnings of students. This will improve the quality of the workforce for Bay and surrounding counties. It will reduce welfare dependency, and enhance the productivity and competitiveness of the economy. The funds provide services to all adults, 16 years and older, plus specialized training and other services for businesses and industry.

MISSION STATEMENT

Our mission is to provide educational opportunities for all students and the training necessary to meet the needs and standards of today's changing global workplace.

BELIEFS

- All students are unique and can learn.
- Clearly defined expectations and a variety of instructional techniques must be provided for student achievement.
- Students are provided with a variety of assessments and with opportunities to demonstrate achievement, to become life-long learners, and to become productive members of society.
- Staff, parents, students and community members should participate in and support a positive learning environment.
- Continuous reflection and ongoing professional development for staff is essential to provide effective, relevant training to prepare students for today's changing global workplace.

Salaries for Career Technical Education Teachers plus benefits	\$	1,449,550
Salaries for Adult General Education Teachers plus benefits	\$	208,349
Salaries for Pupil Personnel Services plus benefits	\$	325,203
Salary plus benefits for Instructional and Curriculum Development	\$	52,819
Salaries plus benefits for School Administration	\$	626,301
Operation of Plant plus benefits	\$	127,222

OPERATING COSTS

P.R.O.M.I.S.E. BEHAVIOR PROGRAM (3751)

Preventing Recidivism through Opportunities, Mentoring, Interventions, Support and Education

Funds are used to provide on-site behavioral support to include School-Based MTSS Behavior Interventionists, an Early Childhood Behavior Interventionist, and Behavior Paraprofessionals for each elementary school. This program replaces the current Elementary I.S.S. program.